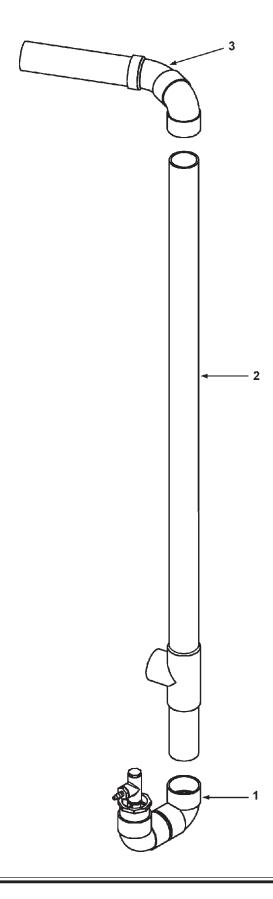


PRINTED IN U.S.A. 0506

VENT PIPE ASSEMBLY

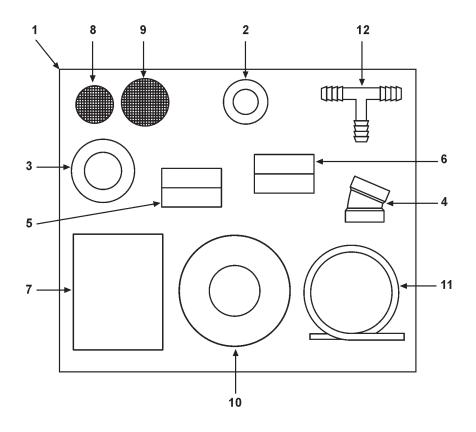
DETAIL A



| Item | Qty. | Description | Part Number |
|------|------|-----------------------|-------------|
| 1 | 1 | Vent Pipe Assembly #1 | 9005984 |
| 2 | 1 | Vent Pipe Assembly #2 | 9005985 |
| 3 | 1 | Vent Pipe Assembly #3 | 9005986 |

ENVELOPE WITH PARTS



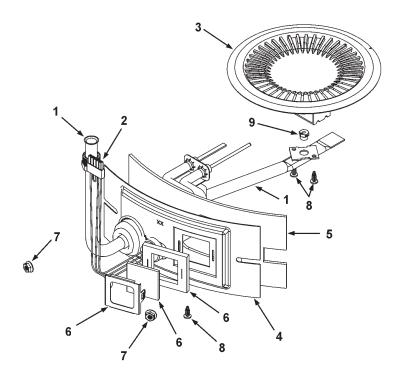


Note: Parts are not drawn to scale.

| Item | Qty. | Description | Part Number |
|--|--------------------------------|--|-----------------|
| 1 | 1 | Vent Kit with All Components | 9005987 |
| 2 | 1 | Wall Plate 2" | Included in Kit |
| 3 | 1 | Wall Plate 3" | Included in Kit |
| 4 | 1 | Screen and Vent Terminal Assembly | Included in Kit |
| 5 | 1 | 1 Instruction Tag-Wire Screen F/E 3" Include | |
| 6 1 Instruction Tag-Wire Screen F/E 4" | | Included in Kit | |
| 7 | 1 | Instruction Sheet Included in | |
| 8 | 1 | Wire Screen 3" Included in | |
| 9 1 Wire Screen 4" | | Wire Screen 4" | Included in Kit |
| 10 1 Wall Plate 4" Include | | Included in Kit | |
| 11 | (2) 6 ft. | Flexible Tubing | Included in Kit |
| 12 | 1 Reducing Hose Barb Tee Inclu | | Included in Kit |

BURNER ASSEMBLY





| Item | Qty. | Description | Part Number |
|------|------|--|--|
| 1 | 1 | Burner Tube Assembly | 9005988 |
| 2 | 1 | Hot Surface Ignitor | 9005989 |
| 3 | 1 | Burner Head Assembly | 9005990 |
| 4 | 1 | Embossed Inner Door | 9005991 |
| 5 | 1 | Insulation - Inner Door | 9003401 |
| 6 | 1 | Viewport Assembly | 9003414 |
| 7 | 2 | Nut - Serrated Hex Flange #10-32 | Available from Local Hardware Supplier |
| 8 | 3 | Screw - Sheet Metal, 1/2" Long, # 8-15 | Available from Local Hardware Supplier |
| 9 | 1 | Orifice - Burner* | 9005992 |

*Note: This Burner Orifice size is only for altitudes less than 2000'. Contact the water heater manufacturer for higher altitudes.