THE BOOK **SpeakerCraft**®

BOLD NERFORMANCE

SpeakerCraft has been turning houses into homes for nearly four decades with audio breakthroughs that make every listening moment more meaningful. The choice of custom installers for its bold performance, SpeakerCraft combines premier audio with designer aesthetics to fill the home with music and audio enjoyment inside and out.

We have created groundbreaking products and sophisticated features such as WavePlane™ fully pivoting speakers and the adjustable ARC Tweeter Array™.

Our AIM Speakers are CEDIA Hall of Fame winners, and with the new AIM Series 2 line, SpeakerCraft takes this legendary performance to an entirely new level.

For pricing and information, please visit: store.corebrands.com



Profile Speakers	6
AIM Series 2 Speakers	7
AIM In-Ceiling Speakers	10
AIM Dolby Atmos®	14
enabled systems	0.1
AIM In-Wall Speakers	21
CRS In-Ceiling Speakers	25 28
AccuFit UltraSlim Speakers	20
Production Speakers & Multi-Packs	29
Production Speakers	29
Multi-Packs	31
Seamless Speakers	33
Commercial Speakers	34
Subwoofers	36
Outdoor Speakers	38
Under Eave Speaker	39
Landscape Speakers	41
Rock Speakers	41
Amplifiers	42
Control	44
Multi-Room Audio	46
Interfaces	47
Accessories	48
Electronics	54
Volume Control	56
Installation Accessories	59

OUR HISTORY

We have been innovators ever since pioneering in-wall/in-ceiling speakers, and are internationally recognized for our award-winning and technologically ground-breaking architectural speakers. Our reputation is built on the performance and value delivered by our products, plus the dedicated customer service and technical support provided by our people.

SpeakerCraft provides a wide range of playback products, from an incredible selection of speakers to amplifiers and control systems. All are designed to blend the sounds you enjoy with the life you live — music, movies, TV, news, sports, and even podcasts — throughout your home. Every SpeakerCraft speaker is backed by our Lifetime Limited Warranty. Always the innovator, SpeakerCraft products are designed in-house by top audio engineers with cutting-edge technologies and the highest quality materials.



AIM SERIES 2 2015

Launched AIM Series 2 speaker line, the first architectural speaker with ARC Tweeter Array™, winning several CE industry awards

Drofile[™]

2011

Introduced Profile Series with flangeless bezel design

Wave\\Plane

2003

Delivered WavePlane™ technology to market

AIM

1999

Debuted patented AIM technology, a fully pivoting speaker for ceiling installations

1996

Developed the first dual tweeter configuration that plays both channels from a single speaker

LIMITED LIFETIME WARRANTY 1994

Introduced the SpeakerCraft Lifetime Warranty

1981

Produced the first in-wall speaker for residential applications

2016

Launched the first Dolby Atmos® enabled in-wall height speaker.

2012

Joined with leading custom home control, power and audio brands to become the premier speaker brand for Core Brands

2004

Introduced the first aim-able Tweeter and Woofer in an in-wall speaker

2001

Introduced the Aluminum Grille

1998

Produced the first pivoting tweeter for architectural loudspeakers

1995

Brought the world the Micro-perforated grille

1985

Became an original equipment manufacturer (OEM) for many top speaker brands

PROFILE SPEAKERS

Created for the homeowner with a keen eye for aesthetics, the ultrathin "flangeless" Profile speaker grille is barely visible. Precise engineering and the use of neodymium magnets enables the Profile series to blend seamlessly into the surface and not compete for attention with mounted artwork or other design features in the home. The speaker rests virtually flush with the wall or ceiling and the final appearance is pure grille with only the slightest edge to create a smooth, finished result. The sound of course is equally impressive, with realism and dynamics that deliver every nuance the original artists intended.

Our newest introduction to the Profile family is AIM Series 2. With an updated design that leverages new technologies and materials, this award winning architectural series meets the needs of discerning listeners for whom sonic performance is pivotal to the enjoyment of whole home entertainment.

Both Square and Round grilles are available for Profile speakers.

For pricing and information, please visit: store.corebrands.com



AIIV SERIES 2

The Legend ReCrafted.

SpeakerCraft's bold performance has made it the go-to choice for custom installers around the globe. Our latest breakthrough is the AIM Series 2 line of in-ceiling speakers. AIM Series 2 takes the legendary AIM performance and elevates it to an entirely new standard.

More revolutionary than evolutionary, AIM Series 2 was 100% ReCrafted to support sophisticated installations, demanding sonic performance, and advanced object-based surround audio platforms.

By incorporating multiple tweeters in a line array, AIM Series 2 delivers focused high frequencies farther into the listening area so that, acoustically, listeners enjoy a much larger sweet spot. The adjustable and pivoting ARC Tweeter Array™ delivers the most accurate sound placement of any architectural speaker. The reimagined WavePlane™ couples with the Acoustic Vortex Eliminators to improve sound delivery, while the comolded materials in SpeakerCraft's Acoustic Isolation Technology™ reduce structural resonance.



Object-Based Surround Systems Utilizing AIM Series 2

Why Object-Based Systems?

Object-Based Audio essentially reverses the relationship between speakers and the audio signal. Rather than the channel dictating where a speaker is placed, such as in a 7.1 surround sound system where the left front speaker channel pairs with the left front speaker, Object-Based Audio uses the speaker's placement to decide what audio should emanate from it. This makes Object-Based Audio systems like Dolby Atmos® more adaptive to the environment, and more immersive for listeners.

Object-Based Audio allows content makers to decide where individual sounds originate and how they move through the three-dimensional space. This is particularly useful for video entertainment in a home theater. Object-Based Audio adapts to its environment no matter how many speakers are used. It becomes easier to accurately reproduce realistic audio that fully envelops the listener when more speakers are used in the audio environment.



Object-Based Audio renders sound in a three-dimensional space.

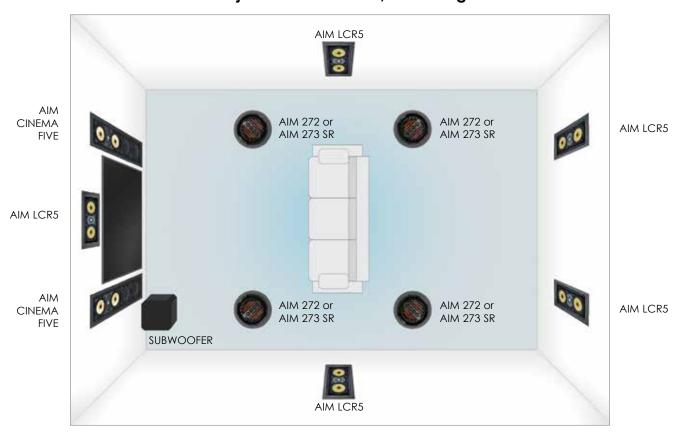


AIM Series 2 In-Ceiling Speakers deliver superior sound and can be aimed directly at the listerner for more uniform sonic coverage.

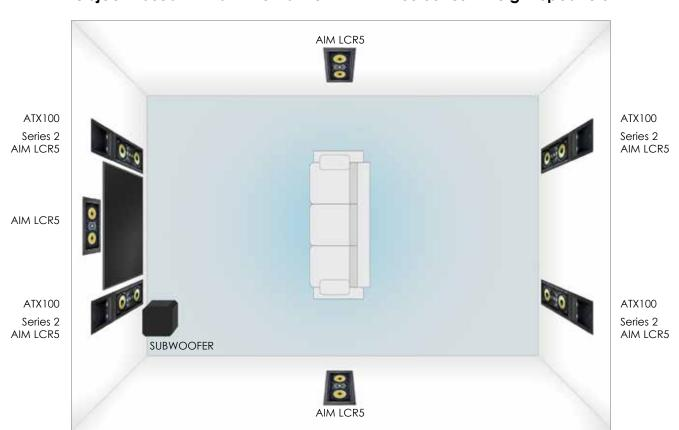


The new ATX100 in-wall speaker reflects sound off the ceiling for a fully immersive effect.

7.1.4 Surround System Object-Based In-Wall / In-Ceiling



7.1.4 Surround System Object-Based In-Wall Alternative with ATX100 Series 2 Height Speakers





AIM8 FIVE Series 2

In-Ceiling Aim-able Speaker

Order# AIM285

- Flangeless appearance
- 8" DuPont™ Kevlar® Fiber Cone Woofer with 15° Pivoting Capability
- ARC Tweeter Array incorporating two (2) - 3/4" and two (2) 5/8" Aluminum / Magnesium Dome Tweeters with 15° Pivoting & 359° Rotational Capability
- WavePlane Technology with Vortex Eliminators
- Acoustic Isolation Technology to minimize acoustic energy transfer to mounting and surrounding surfaces
- Front-Mounted Switches Allow for up to +/- 3dB of Dialog Presence and

Treble Adjustment

- Timbre-Matched to all FIVE Level Speakers
- Sensitivity: 90dB 1W/1m
- Maximum SPL: 112dB
- Power Handling: 175 Watts
- Impedance: 8 Ohm Nominal
- Frequency Response: 33Hz-20kHz
- Diameter x Depth:
 11 1/16" x 6"
 (280mm x 152mm)
 (with Grille)
- Cut-Out Diameter: 9 7/8" (250mm)

Timbre-Matched Driver Materials

All Profile Series speakers use the finest acoustic materials to fit any application and budget. Each material is sonically matched to all other speakers within its family, delivering consistent performance and tonal quality.

ONE Series

Polypropylene driver and silk dome tweeters work well in highly reflective rooms that have tile or hardwood flooring.

TWO Series

Fiberglass driver and silk dome tweeters are designed to produce a softer, more natural sound.

THREE Series

Aluminum driver and aluminum tweeters are made to sound crisp and forward, often a good choice for digital recordings, live concerts and movies.

FIVE Series

Kevlar® driver with aluminum / magnesium tweeters produce the highest quality sound without coloration.



AIM8 THREE Series 2

In-Ceiling Aim-able Speaker

Order# AIM283

- Flangeless appearance
- 8" Glass Fiber Cone Woofer with 15° Pivoting Capability
- ARC Tweeter Array incorporating two (2) - 3/4" and two (2) 5/8" Aluminum Dome Tweeters with 15° Pivoting & 359° Rotational Capability
- WavePlane Technology with Vortex Eliminators
- Acoustic Isolation Technology to minimize acoustic energy transfer to mounting and surrounding surfaces
- Front-Mounted Switches Allow for up to +/- 3dB of Dialog Presence and Treble Adjustment

- Timbre-Matched to all THREE Level Speakers
- Sensitivity: 88dB 1W/1m
- Maximum SPL: 110dB
- Power Handling: 175 Watts
- Impedance: 8 Ohm Nominal
- Frequency Response: 35Hz-20kHz
- Diameter x Depth:
 11 1/16" x 6"
 (280mm x 152mm)
 (with Grille)
- Cut-Out Diameter: 9 7/8" (250mm)



• Flangeless appearance

- 8" Glass Fiber Cone Woofer with 15° Pivoting Capability
- ARC Tweeter Array incorporating two (2) - 3/4" and two (2) 5/8" Silk Dome Tweeters with 15° Pivoting & 359° Rotational Capability
- WavePlane Technology with Vortex Eliminators
- Acoustic Isolation
 Technology to minimize
 acoustic energy transfer to
 mounting and surrounding
 surfaces
- Front-Mounted Switch Allow for up to +/- 3dB of Treble Adjustment

AIM8 TWO Series 2

In-Ceiling Aim-able Speaker

Order# AIM282

- Timbre-Matched to all TWO Level Speakers
- Sensitivity: 87dB 1W/1m
- Maximum SPL: 108dB
- Power Handling: 150 Watts
- Impedance: 8 Ohm Nominal
- Frequency Response: 37Hz-20kHz
- Diameter x Depth:
 11 1/16" x 6"
 (280mm x 152mm)
 (with Grille)
- Cut-Out Diameter:
 9 7/8" (250mm)



AIM7 FIVE Series 2

In-Ceiling Aim-able Speaker

Order# AIM275

- Flangeless appearance
- 7" Kevlar® Cone Woofer with 15° Pivoting Capability
- ARC Tweeter Array incorporating four (4) - 5/8" Aluminum / Magnesium Dome Tweeters with 15° Pivoting & 359° Rotational Capability
- WavePlane Technology with Vortex Eliminators
- Acoustic Isolation
 Technology to minimize acoustic energy transfer to mounting and surrounding surfaces
- Front-Mounted Switches Allow for up to +/- 3dB of Dialog Presence and Treble Adjustment

- Timbre-Matched to all FIVE Level Speakers
- Sensitivity: 90dB 1W/1m
- Maximum SPL: 111dB
- Power Handling: 150 Watts
- Impedance: 8 Ohm Nominal
- Frequency Response: 35Hz-20kHz
- Diameter x Depth:
 9 5/8" x 5 1/2"
 244mm x 140mm
 (with Grille)
- Cut-Out Diameter: 8 7/16" (214mm)





AIM7 THREE Series 2

In-Ceiling Aim-able Speaker

Order# AIM273

- Flangeless appearance
- 7" Aluminum Cone Woofer with 15° Pivoting Capability
- ARC Tweeter Array incorporating four (4) - 5/8" Aluminum Dome Tweeters with 15° Pivoting & 359° Rotational Capability
- WavePlane Technology with Vortex Eliminators
- Acoustic Isolation Technology to minimize acoustic energy transfer to mounting and surrounding surfaces
- Front-Mounted Switches Allow for up to +/- 3dB of Dialog Presence and Treble Adjustment

- Timbre-Matched to all THREE Level Speakers
- Sensitivity: 89dB 1W/1m
- Maximum SPL: 109dB
- Power Handling: 150 Watts
- Impedance: 8 Ohm Nominal
- Frequency Response: 37Hz-20kHz
- Diameter x Depth:
 9 5/8" x 5 1/2"
 244mm x 140mm (with Grille)
- Cut-Out Diameter: 8 7/16" (214mm)



• Flangeless appearance


- 7" Glass Fiber Cone Woofer with 15° Pivoting Capability
- ARC Tweeter Array incorporating four (4) - 5/8" Silk Dome Tweeters with 15° Pivoting & 359° Rotational Capability
- WavePlane Technology with Vortex Eliminators
- Acoustic Isolation
 Technology to minimize
 acoustic energy transfer to
 mounting and surrounding
 surfaces
- Front-Mounted Switch Allows for up to +/- 3dB of Treble Adjustment

AIM7 TWO Series 2

In-Ceiling Aim-able Speaker

Order# AIM272

- Timbre-Matched to all TWO Level Speakers
- Sensitivity: 88dB 1W/1m
- Maximum SPL: 107dB
- Power Handling: 125 Watts
- Impedance: 8 Ohm Nominal
- Frequency Response: 40Hz-20kHz
- Diameter x Depth:
 9 5/8" x 5 1/2"
 244mm x 140mm
 (with Grille)
- Cut-Out Diameter: 8 7/16" (214mm)





- Flangeless appearance
- 5 1/4" Kevlar® Cone Woofer with 15° Pivoting Capability
- ARC Tweeter Array incorporating three
 (3) - 5/8" Aluminum / Magnesium Dome Tweeters with 15° Pivoting & 359° Rotational Capability
- WavePlane Technology with Vortex Eliminators
- Acoustic Isolation
 Technology to minimize acoustic energy transfer to mounting and surrounding surfaces
- Front-Mounted Switches Allow for up to +/- 3dB of Dialog Presence and Treble Adjustment

AIM5 FIVE Series 2

In-Ceiling Aim-able Speaker

Order# AIM255

- Timbre-Matched to all FIVE Level Speakers
- Sensitivity: 89dB 1W/1m
- Maximum SPL: 108dB
- Power Handling: 125 Watts
- Impedance: 8 Ohm Nominal
- Frequency Response: 37Hz-20kHz
- Diameter x Depth: 8" x 4 7/8" 203mm x 124mm (with Grille)
- Cut-Out Diameter: 6 11/16" (170mm)



AIM5 THREE Series 2

In-Ceiling Aim-able Speaker

Order# AIM253

- Flangeless appearance
- 5 1/4" Aluminum Cone Woofer with 15° Pivoting Capability
- ARC Tweeter Array incorporating three (3)
 5/8" Aluminum Dome Tweeters with 15° Pivoting & 359° Rotational Capability
- WavePlane Technology with Vortex Eliminators
- Acoustic Isolation Technology to minimize acoustic energy transfer to mounting and surrounding surfaces
- Front-Mounted Switches Allow for up to +/- 3dB of Dialog Presence and Treble Adjustment

- Timbre-Matched to all THREE Level Speakers
- Sensitivity: 88dB 1W/1m
- Maximum SPL: 107dB
- Power Handling: 125 Watts
- Impedance: 8 Ohm Nominal
- Frequency Response: 40Hz-20kHz
- Diameter x Depth: 8" x 4 7/8" 203mm x 124mm (with Grille)
- Cut-Out Diameter: 6 11/16" (170mm)



- Flangeless appearance
- 5 1/4" Glass Fiber Cone Woofer with 15° Pivoting Capability
- ARC Tweeter Array incorporating three (3) -5/8" Aluminum Tweeters with 15° Pivoting & 359° Rotational Capability
- WavePlane Technology with Vortex Eliminators
- Acoustic Isolation Technology to minimize acoustic energy transfer to mounting and surrounding surfaces
- Front-Mounted Switch Allows for up to +/- 3dB of Treble Adjustment

AIM5 TWO Series 2

In-Ceiling Aim-able Speaker

Order# AIM252

- Timbre-Matched to all TWO Level Speakers
- Sensitivity: 87dB 1W/1m
- Maximum SPL: 106dB
- Power Handling: 100 Watts
- Impedance: 8 Ohm Nominal
- Frequency Response: 42Hz-20kHz
- Diameter x Depth: 8" x 4 7/8" 203mm x 124mm (with Grille)
- Cut-Out Diameter: 6 11/16" (170mm)



AIM8 DT THREE Series 2

In-Ceiling Aim-able Speaker

Order# AIM283DT

- For use as a uni-point, stereo sound source
- Flangeless appearance 8" Aluminum Cone Woofer with 15° Pivoting Capability
- ARC Tweeter Array incorporating two (2) 3/4" and two (2) 5/8" Aluminum Dome Tweeters with 15° Pivoting & 359° Rotational capability
- One (1) 3/4" and (1) 5/8"Aluminum Dome Tweeter devoted to Left Channel
- One (1) 3/4" and (1) 5/8"Aluminum Dome Tweeter devoted to Right Channel
- WavePlane Technology with Vortex Eliminators
- New Acoustic Isolation Technology to minimize

- acoustic energy transfer to mounting and surrounding surfaces
- Front-Mounted Switch Allows for up to +/- 3dB of Treble Adjustment
- Timbre-Matched to all THREE Level Speakers
- Sensitivity: 90dB 1W/1m
- Maximum SPL: 110dB
- Power Handling: 150 Watts
- Impedance: 8 Ohm Nominal
- Frequency Response: 40Hz-20kHz
- Diameter x Depth: 11 1/16" x 6" 280mm x 152mm (with Grille)
- Cut-Out Diameter:
 9 7/8" (250mm)

Dual Tweeter & Surround Speakers

Special circumstances call for specialized speakers. The DT models are dual-tweeter in-ceiling stereo speakers that are an ideal option in place of a pair of speakers. These speakers produce both left and right channels and can complete a multi-room system throughout the home.

SR Models feature an acoustic compensation switch that allows for a more diffused sound or more direct sound to be created from the speaker. You can use the Diffuse setting when using the speaker as a "side effects loudspeaker," and the Direct setting when using the speaker as a "rear effects loudspeaker."



AIM7 DT THREE Series 2

In-Ceiling Aim-able Speaker

Order# AIM273DT

- For use as a uni-point, stereo sound source
- Flangeless appearance 7"
 Dual Voice Coil Aluminum
 Cone Woofer with 15°
 Pivoting Capability
- ARC Tweeter Array incorporating four (4) 5/8" Aluminum Dome Tweeters with 15° Pivoting & 359° Rotational capability
- Two (2) 5/8" Aluminum Dome Tweeters devoted to Left Channel
- Two (2) 5/8" Aluminum Dome Tweeters devoted to Right Channel
- WavePlane Technology with Vortex Eliminators
- Acoustic Isolation
 Technology to minimize acoustic energy transfer to mounting and surrounding surfaces

- Front-Mounted Switch Allows for up to +/- 3dB of Treble Adjustment
- Timbre-Matched to all THREE Level Speakers
- Sensitivity: 89dB 1W/1m
- Maximum SPL: 109dB
- Power Handling: 150 Watts
- Impedance: 8 Ohm Nominal
- Frequency Response: 45Hz-20kHz
- Diameter x Depth:
 9 5/8" x 5 1/2"
 (244mm x 140mm)
 (with Grille)
- Cut-Out Diameter: 8 7/16" (214mm)



For use as a surround effects speaker due to its wide dispersion

characteristics

- Flangeless appearance 7"
 Aluminum Cone Woofer
 with 15° Pivoting Capability
- Multi-Axis ARC Tweeter Array incorporating four (4) 5/8" Aluminum Dome Tweeters with 15° Pivoting & 359° Rotational capability
- The Multi-Axis ARC Tweeter Array adds a "slight twist" to the ARC array putting two of the 5/8" Aluminum Dome Tweeters on a slightly different axis than the other two
- WavePlane Technology with Vortex Eliminators
- Acoustic Isolation
 Technology to minimize
 acoustic energy transfer to

AIM7 SR THREE Series 2

In-Ceiling Aim-able Speaker

Order# AIM273SR

- mounting and surrounding surfacesFront-Mounted Switches
- Allow for up to +/- 3dB

 Timbre-Matched to all
- Timbre-Matched to all THREE Level Speakers
- Sensitivity: 89dB 1W/1m
- Maximum SPL: 109dB
- Power Handling: 150 Watts
- Impedance: 8 Ohm Nominal
- Frequency Response: 40Hz-20kHz
- Diameter x Depth:
 9 5/8" x 5 1/2"
 244mm x 140mm
- Cut-Out Diameter: 8 7/16" (214mm)


A NEW HEIGHT IN HOME THEATER AUDIO

AIM SERIES 2 DOLBY ATMOS® ENABLED SYSTEMS

The SpeakerCraft heritage is one of breakthrough innovation. The new AIM Series 2 In-Wall family embraces that tradition, with innovations crafted for Dolby Atmos® and other object-based surround audio formats. Dolby Atmos delivers a more immersive and enveloping experience than traditional surround systems. It allows content creators to mix multi-channel audio as never before. We crafted this new line as the first in-wall systems designed to bring out the maximum performance of Dolby Atmos.

At the heart of these systems is the world's first Dolby Atmos® enabled in-wall height speaker – the ATX100 - which delivers the "height" elements that define the enveloping Dolby Atmos surround experience. The "height" elements are not just a ceiling delivery of the audio signal – they are essential "from above" parts of the soundtrack that work with the front, side, and rear content information for maximum immersion. The ATX100 projects the height content to reflect off the ceiling, showering the listener in an enveloping home theater experience. When paired with the new AIM Series 2 in-wall speakers - the AIM LCR5 FIVE Series 2 or the AIM LCR5 TWO Series 2 - the combination creates a bold, premium, and amazingly immersive speaker system. These new systems deliver an exceptional Dolby Atmos enabled home theater experience for any room or budget.





THE ENVELOPING SOUND EXPERIENCE:

Figure 1

- The upward-firing drivers in the ATX100 reflect the Dolby Atmos "height" elements of the ceiling for the ultimate enveloping experience.
- The Arrayed Point Source[™] tweeter module in the AIM Series 2 LCR5 family maximizes uniform dispersion in the critical midrange and high frequencies.

The Dolby Atmos enabled **AIM Series 2 LCR5** speaker systems can be combined with rear and side in-wall or in-ceiling configurations to meet the needs of any installation.



Figure 2

This image shows additional **ATX100** and **AIM2LCR5** speakers adding additional height and rear surround elements. These systems can scale up to create a fully in-wall Dolby Atmos enabled experience.

Add a SpeakerCraft Profile Cinema Sub10 in-wall subwoofer and you have the proper setup needed for an immersive 5.1.4 Dolby Atmos experience.

Special Note:

The ATX100 can also be combined with one of the three Profile AIM LCR5 speakers as an optional solution for Dolby Atmos enabled in-wall speaker systems.



AIM LCR5 FIVE Series 2

Aim-able Left Center Right Speaker

Order# AIM2LCR55

- Magnetically Attached, Low Profile, Full Coverage Grille
- Dual 5 1/4" Woven Kevlar® Cone Woofers with extended pole pieces and forced convection cooling
 - Core periphery magnet vents with flux modulation control geometry to improve power handling and minimize inductance modulation
 - 4 Layer High Inductance Copper Clad Aluminum Voice Coil
- Arrayed Point Source™ (APS) Tweeter Module with three (3) pivot-able 1" Titanium Dome Tweeters
 - Mounted on a Rotational Sound Baffle for Custom Sound Steerina
- 2nd and 3rd Order Asymmetrical Crossover Design
- Front-Mounted Tweeter and Dialog Compensation Switches
- Pivot-able Sound Baffle for Precise Acoustic AIM-ability
- Acoustic Isolation Technology™

Power Handling: 190 Watts
Sensitivity: 91dB 1W/1m
Impedance: 8 Ohm
Frequency Response: 48Hz - 22kHz

Product Dims (grille on): 18 ½" x 9" x 3 ½" (461 x 227 x 99mm)

Cut-Out Diameter: 16 15/16" x 7 ¾" (430 x 197mm)



AIM LCR5 TWO Series 2

Aim-able Left Center Right Speaker

Order# AIM2LCR52

- Magnetically Attached, Low Profile, Full Coverage Grille
- Dual 5 ¼" Glass and Carbon Fiber Cone Woofers, with extended pole pieces
 - 4 Layer High Inductance Voice Coil
- Arrayed Point Source™ (APS) Tweeter Module with three (3) pivot-able 1" Soft Dome Tweeters
 - Mounted on a Rotational Sound Baffle for Custom Sound Steering
- 2nd and 3rd Order Asymmetrical Crossover Design
- Front-Mounted Tweeter and Dialog Compensation Switches
- Pivot-able Sound Baffle for Precise Acoustic AIM-ability
- Acoustic Isolation Technology™

Power Handling: 135 Watts
Sensitivity: 89dB 1W/1m
Impedance: 8 Ohm
Frequency Response: 52Hz - 20kHz

Product Dims (grille on): 18 %" x 9" x 3 %" (461 x 227 x 99mm)

Cut-Out Diameter: 16 15/16" x 7 3/4" (430 x 197mm)



AIM Series 2 ATX100

AlM Series 2 Dolby Atmos® Enabled In-Wall Height Module

Order# ATX100

- Meets Dolby Atmos® enabled requirements for residential applications
- Magnetically Attached, Low Profile, Full Coverage Grille
- 2-Way Speaker Compliment in MTM (Mid-Tweet-Mid) Alianment
- Dual 2 ½" FEA Optimized Kevlar® Reinforced Pulp Mid-Bass Drivers
- 3/" Titanium Dome Tweeter with High Energy Neodymium Magnet Structure
- Acoustically Controlled Waveguide
- Acoustic Isolation Technology[™]
- Fully integrated acoustic back-box for precise sound reproduction

Power Handling: 125 watts

Sensitivity: 89dB 1W/1m

Impedance: 8 Ohm

Frequency Response: 90Hz - 20kHz

Product Dims (grille on): 12 1/4" x 9" x 3 15/16"

(310mm x 229mm x 100mm)

Cut-Out Diameter: 11" x 7 %" (279mm x 197mm)

Additional items to complete Dolby Atmos® enabled system installations:

GRLATXAIM2

Grille Kit for the combination of an AIM Series 2 LCR5 Family Speaker AND the ATX100 Dolby Atmos enabled in-wall height speaker

GRLATXPROAIM

Grille Kit for the combination of a Profile AIM LCR5 Family Speaker AND the ATX100 Dolby Atmos enabled in-wall height speaker

BKTATX100

InstalLock New Construction Bracket for the ATX100 Dolby Atmos enabled in-wall height speaker

BKTATXAIM2LCR5

InstaLLock New Construction Bracket for the combination of the AIM LCR5 Series 2 family of speakers AND the ATX100 Dolby Atmos enabled speaker

BKTAIM2LCR5

InstaLLock New Construction Bracket for the AIM LCR5 Series 2 family of speakers

BKTPROAIMLCR5

InstaLLock New Construction Bracket for the combination of the Profile AIM LCR5 family of speakers AND the ATX100 Dolby Atmos enabled height speaker

ATS5

Profile Dolby Atmos Enabled In-Wall Speaker System FIVE

Profile ATS FIVE Dolby Atmos Enabled Speaker System includes the following; ATX100 Dolby Atmos Enabled In-Wall Height Speaker + Profile AIM LCR5 FIVE In-Wall LCR Speaker + GRLATXPROAIM Dolby Atmos Enabled System Grille Kit

ATS3

Profile Dolby Atmos Enabled In-Wall Speaker System THREE

Profile ATS THREE Dolby Atmos Enabled Speaker System includes the following; ATX100 Dolby Atmos Enabled In-Wall Height Speaker + Profile AIM LCR5 THREE In-Wall LCR Speaker + GRLATXPROAIM Dolby Atmos Enabled System Grille Kit

ATS1

Profile Dolby Atmos Enabled In-Wall Speaker System ONE

Profile ATS ONE Dolby Atmos Enabled Speaker System includes the following; ATX100 Dolby Atmos Enabled In-Wall Height Speaker + Profile AIM LCR5 ONE In-Wall LCR Speaker + GRLATXPROAIM Dolby Atmos Enabled System Grille Kit

ATS500

AIM Series 2 Dolby Atmos Enabled In-Wall Speaker System 500

AIM ATS 500 Series 2 Dolby Atmos Enabled Speaker System includes the following; ATX100 Dolby Atmos Enabled In-Wall Height Speaker + AIM LCR5 FIVE Series 2 In-Wall LCR Speaker + GRLATXAIM2 AIM Series 2 Dolby Atmos Enabled System Grille Kit

ATS200

AIM Series 2 Dolby Atmos Enabled In-Wall Speaker System 200

AIM ATS 200 Series 2 Dolby Atmos Enabled Speaker System includes the following; ATX100 Dolby Atmos Enabled In-Wall Height Speaker + AIM LCR5 TWO Series 2 In-Wall LCR Speaker + GRLATXAIM2 AIM Series 2 Dolby Atmos Enabled System Grille Kit



Profile AIM8 FIVE

In-Ceiling Aim-able Speaker

Order# ASM58501-2

- Flangeless Appearance
- Pivoting 8" Kevlar® Woofer
- Pivoting 1" Aluminum/ Magnesium Tweeter
- WavePlane Technology
- Bass and Treble EQ Switches
- Accu-Grille Technology
- Timbre-Matched to All FIVE Series
- Sensitivity: 91dB 1W/1m

- Power Handling: 150 Watts
- Adjustable Impedance: 8/6/4 Ohm
- Frequency Response: 33Hz 20kHz
- Diameter x Depth: 11" x 5 3/4" 279mm x 146mm (with Grille)
- Cut-Out Diameter: 9 3/4" (248mm)



- Flangeless Appearance
- Pivoting 8" Aluminum Woofer
- Pivoting 1" Aluminum Tweeter
- WavePlane Technology
- Bass and Treble EQ Switches
- Accu-Grille Technology
- Timbre-Matched to All THREE Series
- Sensitivity: 89dB 1W/1m

Profile AIM8 THREE

In-Ceiling Aim-able Speaker

Order# ASM58301-2

- Power Handling: 150 Watts
- Adjustable Impedance: 8/6/4 Ohm
- Frequency Response: 37Hz 20kHz
- Diameter x Depth: 11" x 5 3/4" 279mm x 146mm (with Grille)
- Cut-Out Diameter:
 9 3/4" (248mm)



Profile AIM8 TWO

In-Ceiling Aim-able Speaker

Order# ASM58201-2

- Flangeless Appearance
- Pivoting 8" Resin Reinforced Fiberglass Woofer
- Pivoting 1" Treated Silk Tweeter
- WavePlane Technology
- Bass and Treble EQ Switches
- Accu-Grille Technology
- Timbre-Matched to All TWO Series
- Sensitivity: 89dB 1W/1m
- Power Handling: 125 Watts
- Impedance: 8 Ohm
- Frequency Response: 40Hz - 20kHz
- Diameter x Depth: 11" x 5 3/4" 279mm x 146mm (with Grille)
- Cut-Out Diameter: 9 3/4" (248mm)



- Flangeless Appearance
- Pivoting 8" Polypropylene Woofer
- Pivoting 1" Treated Silk Tweeter
- WavePlane Technology
- Timbre-Matched to All ONE Series
- Sensitivity: 88dB 1W/1m

Profile AIM8 ONE

In-Ceiling Aim-able Speaker

Order# ASM58101-2

- Power Handling: 125 Watts
- Impedance: 8 Ohm
- Frequency Response: 40Hz - 20kHz
- Diameter x Depth: 11" x 5 3/4" 279mm x 146mm (with Grille)
- Cut-Out Diameter: 9 3/4" (248mm)



Profile AIM7 FIVE

In-Ceiling Aim-able Speaker

Order# ASM57501-2

- Flangeless Appearance
- Pivoting 7" Kevlar® Woofer
- Pivoting 1" Aluminum/ Magnesium Tweeter
- WavePlane Technology
- Bass and Treble EQ Switches
- Sensitivity: 91dB 1W/1m
- Power Handling: 150 Watts
- Adjustable Impedance: 8/6/4 Ohm
- Frequency Response: 35Hz 20kHz
- Diameter x Depth:
 9 5/8" x 5 1/8"
 244mm x 130mm
 (with Grille)
- Cut-Out Diameter: 8 1/4" (210mm)



- Flangeless Appearance
- Pivoting 7" Aluminum Woofer
- Pivoting 1" Aluminum Tweeter
- WavePlane Technology
- Bass and Treble EQ Switches
- Sensitivity: 91dB 1W/1m
- Power Handling: 125 Watts
- Adjustable Impedance: 8/6/4 Ohm

Profile AIM7 THREE

In-Ceiling Aim-able Speaker

Order# ASM57301-2

- Frequency Response: 40Hz - 20kHz
- Diameter x Depth:
 9 5/8" x 5 1/8"
 244mm x 130mm
 (with Grille)
- Cut-Out Diameter: 8 1/4" (210mm)



Profile AIM7 TWO

In-Ceiling Aim-able Speaker

Order# ASM57201-2

- Flangeless Appearance
- Pivoting 7" Resin Reinforced Fiberglass Woofer
- Pivoting 1" Silk Tweeter
- WavePlane Technology
- Bass and Treble EQ Switches
- Sensitivity: 90dB 1W/1m
- Power Handling: 125 Watts
- Impedance: 8 Ohm

- Frequency Response: 40Hz - 20kHz
- Diameter x Depth:
 9 5/8" x 5 1/8"
 244mm x 130mm (with Grille)
- Cut-Out Diameter: 8 1/4" (210mm)





Profile AIM5 THREE

In-Ceiling Aim-able Speaker

Order# ASM55301-2

- Flangeless Appearance
- Pivoting 5 1/4" Aluminum Woofer
- Pivoting 3/4" Aluminum Tweeter
- WavePlane Technology
- Bass and Treble EQ Switches
- Sensitivity: 89dB 1W/1m
- Power Handling: 100 Watts
- Adjustable Impedance: 8/6/4 Ohm
- Frequency Response: 50Hz 20kHz
- Diameter x Depth: 8" x 4 1/2" 203mm x 114mm (with Grille)
- Cut-Out Diameter: 6 5/8" (168mm)



- Flangeless Appearance
- Pivoting 5 1/4" Polypropylene Woofer
- Pivoting 3/4" Treated Silk Tweeter
- WavePlane Technology
- Timbre-Matched to All ONE Series
- Sensitivity: 88dB 1W/1m
- Power Handling: 75 Watts



Order# ASM55101-2

Speaker

- Impedance: 8 Ohm
- Frequency Response: 55Hz - 20kHz
- Diameter x Depth: 8" x 4 1/2" 203mm x 114mm (with Grille)
- Cut-Out Diameter:
 6 5/8" (168mm)



Profile AIM8 DT THREE

Dual-Tweeter Aimable Speakers

Order# ASM58603-2

- Flangeless Appearance
- Pivoting 8" Aluminum Dual Voice Coil Woofer and Rubber Surround
- Dual Pivoting 1" Aluminum Tweeter
- WavePlane Technology
- Bass and Treble EQ Switches
- Timbre Matched to All THREE Series
- Sensitivity: 92dB 1W/1m

- Power Handling: 100 Watts
- Impedance: 8 Ohm
- Frequency Response: 40Hz - 20kHz
- Diameter x Depth: 10 3/4" x 5 1/2" 273mm x 140mm (with Grille)
- Cut-Out Diameter:
 9 3/4" (248mm)



- Flangeless Appearance
- Pivoting 7" Aluminum Dual Voice Coil Woofer and Rubber Surround
- Dual Pivoting 1" Aluminum Tweeters
- WavePlane Technology
- Bass and Treble EQ Switches
- Timbre Matched to All THREE Series
- Sensitivity: 92dB 1W/1m

Dual-Tweeter Aim-

able Speakers

Order# ASM57603-2

Profile AIM7 DT

THREE

- Power Handling: 60 Watts
- Impedance: 8 Ohm
- Frequency Response: 50Hz - 20kHz
- Diameter x Depth:
 9 5/8" x 4 3/4"
 244mm x 121mm
 (with Grille)
- Cut-Out Diameter: 8 1/4" (210mm)



Profile AIM8 WIDE THREE

Wide Dispersion Speaker

Order# ASM50831-2

- 3-Way Fully-Pivoting In-Ceiling Speaker featuring an 8" Woofer, Dual 2" Midranges and Dual 3/4" Tweeters
- Flangeless Appearance with Magnetically Attached Full Coverage Steel Grille
- Pivoting 8" Aluminum Cone Woofer
- Dual 2" Aluminum Inverted Dome Midrange Drivers
- Dual 3/4" Aluminum Dome Tweeters
- Ambient/Wide & Treble Switches

- Timbre-Matched to All THREE Series Speakers
- Sensitivity: 91dB 1W/1m
- Power Handling: 150 Watts
- Impedance: 8 Ohm
- Frequency Response: 37Hz 20kHz
- Diameter x Depth: 11 7/16" x 6 1/2" (291mm x 165mm)
- Cut-Out Diameter: 9 3/4" (248mm)



Profile AIM8 WIDE ONE

Wide Dispersion Speaker

Order# ASM50811-2

- 3-Way Fully-Pivoting In-Ceiling Speaker featuring an 8" Woofer, Dual 2" Midranges and Dual 3/4" Tweeters
- Flangeless Appearance with Magnetically Attached Full Coverage Steel Grille
- Pivoting 8" Graphite Cone Woofer
- Dual 2" Graphite Inverted Dome Midrange Drivers
- Dual 3/4" Silk Dome Tweeters
- Front-Mounted Ambient/ Wide Switch

- Timbre-Matched to All ONE Series Speakers
- Sensitivity: 88dB 1W/1m
- Power Handling: 125 Watts
- Impedance:8 Ohm Compatible
- Frequency Response: 40Hz - 20kHz
- Diameter x Depth: 11 7/16" x 6 1/2" (291mm x 165mm)
- Cut-Out Diameter:
 9 3/4" (248mm)



• Flangeless Appearance

- Pivoting 1" Aluminum/ Magnesium Tweeter
- Two 5 1/4" Kevlar® Woofers with Phase Plugs
- Two 6" Kevlar® Impregnated Paper Woofers

Profile AIM Cinema FIVE

Aim-able Speaker
Order# ASM59105-2

- Treble, Mid & Bass EQ Switches
- Bi-Amping Feature
- Timbre-Matched to All FIVE Series
- Sensitivity: 91dB 1W/1m
- Power Handling: 200 Watts
- Impedance:8 Ohm Compatible
- Frequency Response: 35Hz 20kHz
- Dimensions: (H x W x D) 30 1/4" x 9" x 4" 768mm x 229mm x 102mm (with Grille)
- Wall Cut-Out: (H x W) 28 3/4" x 7 1/2" 730mm x 191mm



• Flangeless Appearance

- Pivoting 1" Aluminum Tweeter
- Two 5 1/4" Aluminum Woofers with Phase Plugs
- Two 6" Kevlar® Impregnated Paper Woofers

Profile AIM Cinema THREE

Aim-able Speaker
Order# ASM59103-2

- Treble, Mid & Bass EQ Switches
- Bi-Amping Feature
- Timbre-Matched to All THREE Series
- Sensitivity: 90dB 1W/1m
- Power Handling: 175 Watts
- Impedance: 8 Ohm Compatible
- Frequency Response: 39Hz 20kHz
- Dimensions: (H x W x D) 30 1/4" x 9" x 4" 768mm x 229mm x 102mm (with Grille)
- Wall Cut-Out: (H x W) 28 3/4" x 7 1/2" 730mm x 191mm



• Flangeless Appearance

- Pivoting 1" Silk Tweeter
- Two 5 1/4" Graphite Woofers with Phase Plugs
- Two 6" Kevlar® Impregnated Paper Woofers

Profile AIM Cinema ONE

Aim-able Speaker
Order# ASM59101-2

- Bass EQ Switch
- Bi-Amping Feature
- Timbre-Matched to All ONE Series
- Sensitivity: 89dB 1W/1m
- Power Handling: 125 Watts
- Impedance: 8 Ohm Compatible
- Frequency Response: 40Hz 20kHz
- Dimensions: (H x W x D) 30 1/4" x 9" x 4" 768mm x 229mm x 102mm (with Grille)
- Wall Cut-Out: (H x W) 28 3/4" x 7 1/2" 730mm x 191mm





Profile AIM LCR5 FIVE

Aim-able Speaker
Order# ASM54655-2

- 2-Way In-Wall LCR (Left, Center, Right) Speaker with Dual 5 1/4" Woofers and 1" Tweeter mounted on a Pivoting Speaker Baffle
- Flangeless Appearance with Magnetically Attached Full Coverage Steel Grille
- Pivoting Speaker Baffle
- Two 5 1/4" Kevlar® Woofers with Phase Plugs
- Independently Pivoting
 1" Aluminum/Magnesium
 Dome Tweeter
- Bass & Treble EQ Switches
- Timbre-Matched to All FIVE Series Speakers

- Sensitivity: 91dB 1W/1m
- Power Handling: 100 Watts
- Adjustable Impedance: 8/6 Ohm
- Frequency Response: 48Hz - 20kHz
- Dimensions: (H x W x D) 17 7/16" x 9 1/4" x 4" 235mm x 443mm x 102mm
- Wall Cut-Out: (H x W) 14 1/4" x 7 1/2" (362mm x 190mm)



- Flangeless Appearance
- Pivoting Baffle
- Two 5 1/4" Aluminum/ Magnesium Woofers with Phase Plugs
- Pivoting 1" Aluminum/ Magnesium Tweeter
- Bass & Treble EQ Switches
- Timbre-Matched to All THREE/FOUR Series speakers
- Sensitivity: 90dB 1W/1m
- Power Handling: 100 Watts

Profile AIM LCR5 THREE

Aim-able Speaker Order# ASM54633-2

- Adjustable Impedance: 8/6 Ohm
- Frequency Response: 50Hz - 20kHz
- Dimensions: (H x W x D)
 17 1/8" x 9" x 4"
 443mm x 235mm x 102mm (with Grille)
- Wall Cut-Out: (H x W) 14 1/4" x 7 1/2" 362mm x 190mm





- Flangeless Appearance
- Pivoting Baffle
- Two 5 1/4" Graphite Woofers with Phase Plugs
- Pivoting 1" Silk Dome Tweeter
- Timbre-Matched to All ONE Series
- Sensitivity: 89dB 1W/1m
- Power Handling: 80 Watts

Profile AIM LCR5 ONE

Aim-able Speaker
Order# ASM54611-2

- Impedance: 8 Ohm
- Frequency Response: 55Hz - 20kHz
- Dimensions: (H x W x D) 17 1/8" x 9" x 4" 235mm x 443mm x 102mm (with Grille)
- Wall Cut-Out: (H x W)
 7 1/2" x 14 1/4"
 190mm x 362mm



Profile AIM LCR3 FIVE

Aim-able Speaker
Order# ASM54651-2

- 2-Way In-Wall LCR (Left, Center, Right) Speaker with Dual 3" Woofers and 3/4" Tweeter mounted on a Pivoting Speaker Baffle
- Flangeless Appearance with Magnetically Attached Full Coverage Steel Grille
- Pivoting Speaker Baffle
- Independently Pivoting 3/4" Aluminum/Magnesium Dome Tweeter
- 2-Position Treble EQ Switch
- Timbre-Matched to All FIVE Series Speakers

- Sensitivity: 86dB 1W/1m
- Power Handling: 60 Watts
- Impedance: 8 Ohm Compatible
- Frequency Response: 60Hz 20kHz
- Dimensions: (H x W x D) 10" x 5 3/4" x 3" 254mm x 146mm x 76mm
- Wall Cut-Out: (H x W)
 9" x 4 3/4"
 227mm x 120mm



- Flangeless Appearance
- Pivoting Baffle
- Two 3" Aluminum Woofers with Phase Plugs
- Pivoting 3/4" Aluminum Tweeter
- 2-Position Treble EQ Switch
- Sensitivity: 86dB 1W/1m
- Power Handling: 60 Watts

Profile AIM LCR3 THREE

Aim-able Speaker
Order# ASM54631-2

- Impedance: 8 Ohm
- Frequency Response: 78Hz 20kHz
- Dimensions: (H x W x D) 10 1/2" x 6" x 3" 254mm x 146mm x 76mm (with Grille)
- Wall Cut-Out: (H x W) 9" x 4 3/4" 227mm x 120mm





- Flangeless Appearance
- Pivoting Baffle
- Two 3" Graphite Woofers with Phase Plugs
- Pivoting 3/4" Silk Tweeter
- Timbre-Matched to All ONE Series
- Sensitivity: 85dB 1W/1m
- Power Handling: 60 Watts

Profile AIM LCR3 ONE

Aim-able Speaker
Order# ASM54311-2

- Impedance: 8 Ohm
- Frequency Response: 80Hz - 20kHz
- Dimensions: (H x W x D) 10 1/2" x 6" x 3" 254mm x 146mm x 76mm (with Grille)
- Wall Cut-Out: (H x W)9" x 4 3/4"227mm x 120mm



Profile AIM7 MT THREE

Aim-able Speaker
Order# ASM57703-2

- Flangeless Appearance
- 7" Aluminum Woofer with Phase Plug
- Pivoting 1" Aluminum Tweeter
- Bass & Treble EQ Switches
- Timbre-Matched to All THREE Series
- Sensitivity: 91dB 1W/1m
- Power Handling: 125 Watts
- Impedance: 8/6 Ohm

- Frequency Response: 40Hz - 20kHz
- Dimensions: (H x W x D) (Full Pivot) 14" x 9 1/2" x 4" 356mm x 241mm x 102mm (with Grille)
- Wall Cut-Out Dimensions: (H x W) 12 3/4" x 8 1/16" 324mm x 206mm



Profile Cinema Sub 10

Subwoofer

Order# ASM59010-2

- Flangeless Appearance
- 10" Reinforced Treated Paper Cone Woofer with Dual Voice Coil
- Enhanced Performance and Look
- Sensitivity: 89dB 1W/1m
- Power Handling: 250 Watts
- Impedance:4 Ohms per Coil

- Frequency Response: 30Hz 800Hz
- Dimensions: (H x W x D) 13 5/8" x 13 5/8" x 3 7/8" 346mm x 346mm x 98mm
- Cut-Out Dimensions: (H x W) 12 1/8" x 12 1/8" 308mm x 308mm





Profile CRS8 THREE

Custom Round Series
Order# ASM56803-2

- Flangeless Appearance
- 8" Aluminum Woofer
- Pivoting 1" Aluminum Tweeter
- WavePlane Technology
- Bass and Treble EQ Switches
- Sensitivity: 90dB 1W/1m
- Power Handling: 125 Watts
- Adjustable Impedance: 8/6/4 Ohm
- Frequency Response: 38Hz 20kHz
- Diameter x Depth: 11 1/8" x 4 1/2" 303mm x 114mm (with Grille)
- Cut-Out Diameter: 9 3/4" (248mm)



Profile CRS8 TWO

Custom Round Series
Order# ASM56802-2

- Flangeless Appearance
- 8" Glass Composite Woofer
- Pivoting 1" Silk Tweeter
- WavePlane Technology
- Bass and Treble EQ Switches
- Sensitivity: 90dB 1W/1m
- Power Handling: 100Watts
- Adjustable Impedance: 8/6/4 Ohm
- Frequency Response: 40Hz - 20kHz
- Diameter x Depth:
 11 1/8" x 4 1/2"
 303mm x 114mm (with Grille)
- Cut-Out Diameter: 9 3/4" (248mm)



Profile CRS8 ONE

Custom Round Series
Order# ASM56801-2

- Flangeless Appearance
- 8" Polypropylene Woofer
- Pivoting 1" Silk Tweeter
- WavePlane Technology
- Timbre-Matched to All ONE Series
- Sensitivity: 89dB 1W/1m
- Power Handling: 100 Watts
- Impedance: 8 Ohm
- Frequency Response: 40Hz - 20kHz
- Diameter x Depth:
 11 1/8" x 4 1/2"
 303mm x 114mm (with Grille)
- Cut-Out Diameter:9 3/4" (248mm)





Profile CRS6 THREE

Custom Round Series
Order# ASM56603-2

- Flangeless Appearance
- 6 1/2" Aluminum Woofer
- Pivoting 1" Aluminum Tweeter
- WavePlane Technology
- Bass and Treble EQ Switches
- Sensitivity: 90dB 1W/1m
- Power Handling: 125 Watts
- Adjustable Impedance: 8/6/4 Ohm
- Frequency Response: 40Hz - 20kHz
- Diameter x Depth:
 9 5/8" x 4 1/16"
 249mm x 103mm
 (with Grille)
- Cut-Out Diameter: 8 1/4" (210mm)



- Flangeless Appearance
- 6 1/2" Glass Composite Woofer
- Pivoting 1" Silk Tweeter
- WavePlane Technology
- Bass and Treble EQ Switches
- Sensitivity: 92dB 1W/1m
- Power Handling: 120 Watts
- Impedance: 8 Ohm

 Frequency Response: 40Hz - 20kHz

Profile CRS6

Order# ASM56602-2

Custom Round Series

TWO

- Diameter x Depth:
 9 5/8" x 4 1/16"
 249mm x 103mm
 (with Grille)
- Cut-Out Diameter:
 8 1/4" (210mm)



• Flangeless Appearance

- 6 1/2" Polypropylene Woofer
- Pivoting 1" Silk Tweeter
- WavePlane Technology
- Timbre-Matched to All ONE Series
- Sensitivity: 92dB 1W/1m
- Power Handling: 100 Watts

Profile CRS6 ONE

Custom Round Series
Order# ASM56601-2

- Impedance: 8 Ohm
- Frequency Response: 40Hz - 20kHz
- Diameter x Depth:
 9 5/8" x 4 1/16"
 249mm x 103mm
 (with Grille)
- Cut-Out Diameter: 8 1/4" (210mm)



Profile CRS5.2

Custom Round Series
Order# ASM52000-2


- Flangeless Appearance
- 5 1/4" Polypropylene Woofer
- 1/2" Liquid Cooled Polyamide Tweeter
- Sensitivity: 91dB 1W/1m
- Power Handling: 50 Watts
- Impedance: 8 Ohm
- Frequency Response: 55Hz 20kHz
- Diameter x Depth: 8" x 3 1/4" 203mm x 83mm (with Grille)
- Cut-Out Diameter: 6 3/4" (171mm)



Profile CRS3

Custom Round Series
Order# ASM56301-2

- Flangeless Appearance
- 3" Aluminum Woofer
- Timbre-Matched to All THREE Series
- Sensitivity: 86dB 1W/1m
- Power Handling: 40 Watts
- Impedance: 8 Ohm
- Frequency Response: 80Hz 16kHz
- Diameter x Depth: 5 3/8" x 3 1/4" 137mm x 83mm (with Grille)
- Cut-Out Diameter: 4 1/2" (113mm)





• Flangeless Appearance

- 7" Aluminum Woofer
- 3/4" Pivoting Aluminum Tweeter
- Treble Equalization Switch
- Sealed Steel Enclosure
- WavePlane Technology
- Sensitivity: 92dB 1W/1m
- Power Handling: 125 Watts

Profile AccuFit CRS7 THREE

Contained Sound Custom Round Series

Order# ASM56703-2

- Impedance: 8 Ohm
- Frequency Response: 50Hz - 20kHz
- STL (Sound Transmission Loss) Feature
- Diameter x Depth: 9 5/8" x 2 7/8" 244mm x 70mm (with Grille)
- Cut-Out Diameter: 8 1/4" (210mm)

Installation Note: AccuFit Speakers

The finest flush-mount speakers in the world are useless if they cannot be installed due to restrictions in a specific building's walls or ceiling. It may be a matter of sound penetrating an adjoining wall, unique code restrictions, or simply the customer's requirements. SpeakerCraft offers the AccuFit Series to address space limitations, building codes, and living environment concerns.

The AccuFit series of shallow-depth, fully enclosed architectural speakers have the proper amount of air space to deliver the best sound performance regardless of the installation environment. This line of technically advanced speakers will fit just about any installation.



- 3-Way, Shallow-Depth, Tuned Port, Magnetically Shielded Steel Enclosure
- Flangeless Appearance with Magnetically Attached Full Coverage Steel Grille
- Two 3" Custom Polypropylene Inverted Dome Woofers
- Two 3" Custom Aluminum Inverted Dome Midrange Drivers
- 3/4" Resin Coated Silk Dome Tweeter
- Extreme Shallow-Depth Mounting Capability, Needing only 2" (51mm) of Depth

Profile AccuFit Ultra Slim ONE

Shallow Depth In-Ceiling Speaker

Order# ASM53101-2

- Timbre-Matched to All ONE Series Speakers
- Sensitivity: 89dB 1W/1m
- Power Handling: 60 Watts
- Impedance: 8 Ohm
- Frequency Response: 90Hz - 20kHz
- STL (Sound Transmission Loss) Feature, 20dBA Sound Reduction / Measuring sianal: Pink Noise
- Diameter x Depth: 9 15/16" x 2" 252mm x 51mm
- Cut-Out Diameter: 8 1/4" (210mm)



• 3-Way, Shallow-Depth, Tuned Port, Magnetically Shielded Steel Enclosure

- Flangeless Appearance with Magnetically Attached Full Coverage Steel Grille
- Two 3" Custom Aluminum Inverted Dome Woofers
- Two 3" Custom Aluminum Inverted Dome Midrange Drivers
- 3/4" Aluminum Tweeter
- Extreme Shallow-Depth Mounting Capability, Needing only 2" (51mm) of Depth
- Timbre-Matched to All **THREE Series Speakers**

Profile AccuFit Ultra Slim THREE

Shallow Depth In-Ceiling Speaker

Order# ASM53301-2

- Sensitivity: 90dB 1W/1m
- Power Handlina: 60 Watts
- Impedance: 8 Ohm
- Frequency Response: 90Hz - 20kHz
- STL (Sound Transmission Loss) Feature, 20dBA Sound Reduction / Measuring signal: Pink Noise
- Diameter x Depth: 9 15/16" x 2' 252mm x 51mm
- Cut-Out Diameter: 8 1/4" (210mm)

PRODUCTION SPEAKERS & MULTI-PACKS Now with a wider array of whole home options, our production speakers and multi-packs deliver value solutions for both commercial and residential installations.



MT6 THREE

In-Wall Speaker
Order# ASM87630-2

- 6 1/2" Aluminum Woofer with Dual Voice Coil, Rubber Surround & Phase Plua
- Pivoting 1" Aluminum Tweeter
- Bass & Treble EQ Switches
- Sensitivity: 90dB 1W/1m
- Power Handling: 125 Watts
- Adjustable Impedance: 8/6/4 Ohm
- Frequency Response: 40Hz - 20kHz
- Dimensions: (H x W x D) 12 1/4" x 8 3/16" x 3 3/16" 311mm x 208mm x 81mm
- Wall Cut-Out Dimensions: (H x W) 10 9/16" x 6 9/16" 268mm x 167mm

* These speakers are L & R specific and only sold in pairs



MT6 ONE

In-Wall Speaker
Order# ASM87610-2

- 6 1/2" Polypropylene Cone Woofer with Rubber Surround & Phase Plug
- Pivoting 1" Silk Tweeter
- Timbre-Matched to All ONE Series
- Sensitivity: 92dB 1W/1m
- Power Handling: 100 Watts
- Impedance: 8 Ohm
- Frequency Response: 50Hz 20kHz
- Dimensions: (H x W x D)
 12 1/4" x 8 3/16" x 3 3/16"
 311mm x 208mm x 81mm
- Wall Cut-Out Dimensions: (H x W) 10 9/16" x 6 9/16" 268mm x 167mm

* These speakers are L & R specific and only sold in pairs

For pricing and information, please visit: store.corebrands.com



- 6 1/2" Polypropylene Woofer
- 1/2" Polyamide Tweeter
- Sensitivity: 90dB 1W/1m
- Power Handling: 75 Watts
- Impedance: 8 Ohm
- Frequency Response: 60Hz 19kHz

WH6.1RT

Whole House Speaker
Order# ASM92611-2

- Dimensions: (H x W x D) 12 3/16" x 8 3/16" x 3 7/8" 310mm x 208mm x 98.43mm
- Wall Cut-Out: (H x W) 10 3/4" x 6 3/4" 273mm x 171mm



- 6 1/2" Polypropylene Woofer
- 1/2" Polyamide Tweeter
- Sensitivity: 87dB 1W/1m
- Power Handling: 40 Watts
- Impedance: 8 Ohm
- Frequency Response: 80Hz - 15kHz

WH6.ORT

Whole House Speaker
Order# ASM92604-2

- Dimensions: (H x W x D) 12 3/16" x 8 3/16" x 3 7/8" 310mm x 208mm x 98.43mm
- Wall Cut-Out: (H x W) 10 3/4" x 6 3/4" 273mm x 171mm



- 4" Graphite Cone Woofer
- 1" Silk Tweeter
- Tuned and Ported Enclosure
- Sensitivity: 87dB 1W/1m
- Power Handling: 60 Watts
- Impedance: 8 Ohm Compatible

AIM MDU ONE

Surface Mounted Speaker

Order# ASM72401

- Frequency Response: 78Hz 20kHz
- Dimensions: (H x W x D) 4 25/32" x 7 5/16" x 4 3/16" 122mm x 186mm x 106mm
- Bracket Dimensions: (H) 9 1/2" (241mm)

Installation Note: Surface Mounts

There are certain situations where the use of in-wall or in-ceiling speakers are simply not feasible. The Multiple Dwelling Unit or MDU is a perfect example. Sound transference into an adjoining unit, code restrictions that prevent cutting into the wall or ceiling surface, or the use of concrete or brick in the construction process are all reasons that make a flush-mounted speaker unworkable.



AIM8 5 Pack

Directional Speaker

Order# ASM93811-5-2

- 5 PACK Bundle of the Classic Styled AIM8 ONE
- 2-Way Fully Pivoting, In-Ceiling Speaker with 8" Woofers and 1" Tweeter
- Pivoting 8" Polypropylene Woofer
- Pivoting 1" Treated Silk Dome Tweeter
- WavePlane Technology
- Timbre-Matched to All ONE Series Speakers
- Paint Shields Included

- Sensitivity: 88dB 1W/1m
- Power Handling: 125 Watts
- Impedance: 8 Ohm
- Frequency Response: 40Hz - 20kHz
- Diameter x Depth:
 11 7/16" x 5 3/4"
 291mm x 146mm (with Grille)
- Cut-Out Diameter: 9 3/4" (248mm)
- Not Packaged for Individual Retail Sale



AIM7 5 Pack

Directional Speaker

Order# ASM82721-5-2

- 5 PACK Bundle of the Classic Styled AIM7 TWO
- 2-Way Fully Pivoting In-Ceiling Speaker with 7" Woofers and 1" Tweeter
- Pivoting 7" Resin Reinforced Fiberglass Woofer
- Pivoting 1" Silk Dome Tweeter
- WavePlane Technology
- 2-Position Treble EQ Switch
- Timbre-Matched to All TWO Series Speakers
- Paint Shields Included

- Sensitivity: 90dB 1W/1m
- Power Handling: 125 Watts
- Impedance: 8 Ohm
- Frequency Response: 40Hz - 20kHz
- Diameter x Depth:
 9 7/8" x 5 1/8"
 251mm x 130mm (with Grille)
- Cut-Out Diameter: 8 1/4" (210mm)
- Not Packaged for Individual Retail Sale



8.2 BAS

In-Ceiling Subwoofer

Order# ASM90920-2

- 8" Graphite Dual Voice Coil Woofer
- Adjustable Low-Pass Crossover, 80Hz or 120Hz
- Front-Mounted 180° Phase Reversal Switch
- Recommended Amplifier -Bass Power 250
- Sensitivity: 90dB 1W/1m
- Power Handling: 100 Watts
- Impedance: 8 Ohm
- Adjustable Frequency

- Response: 30Hz 120Hz or 30Hz - 80Hz
- Diameter x Depth: 11 15/16" x 4 1/4" 303mm x 108mm
- Cut-Out Diameter:9 3/4" (248mm)
- Weight: 6.4 lbs. (2.9 kg)



^{*} Minimum 4 per order



Profile A6 5 Pack

In-Ceiling Speaker Order# ASM51600-5-2



WH6.1R 5 Pack

Whole House Speaker Order# ASM94611-5-2

- Flangeless Appearance
- 6 1/2" Polypropylene Woofer with Rubber Surround
- Pivoting 1" Silk Tweeter
- Woofer and Tweeter Baffle Fixed at 15 Degrees
- Sensitivity: 92dB 1W/1m
- Power Handling: 100 Watts
- Impedance: 8 Ohm

- Frequency Response: 40Hz-20kHz
- Diameter x Depth: 9 1/4" x 4 5/8" 235 mm x 117 mm (with Grille)
- Cut-Out Diameter: 8 1/4" (210mm)
- 6 1/2" Polypropylene Woofer with Rubber Surround
- 1/2" Polyamide Tweeter
- Sensitivity: 90dB 1W/1m
- Power Handling: 50 Watts
- Impedance: 8 Ohm
- Frequency Response: 60Hz -19kHz
- Diameter x Depth: 9 13/16" x 3 3/8" 249 mm x 86 mm
- Cut-Out Diameter: 81/4" (210 mm)



CRS6 ZERO 5 Pack

In-Ceiling Speaker Order# ASM86601-5-2



- Pivoting 1" Silk Tweeter • Sensitivity: 92dB 1W/1m
- Power Handling: 100 Watts
- Impedance: 8 Ohm

• 6 1/2" Polypropylene

Woofer with Rubber

Surround

- 40Hz 20kHz
- Diameter x Depth: 9 13/16" x 4 1/16" 249 mm x 97 mm
- Cut-Out Diameter: 8 1/4" (210 mm)



• 8" Polypropylene Woofer with Rubber Surround

- Pivoting 1" Silk Tweeter
- Sensitivity: 92dB 1W/1m
- Power Handling: 100 Watts
- Impedance: 8 Ohm

CRS8 ZERO 5 Pack

In-Ceiling Speaker Order# ASM86801-5-2

- Frequency Response: 40Hz - 20kHz
- Diameter x Depth: 11 15/16" x 4 1/2" 303 mm x 114 mm
- Cut-Out Diameter: 9 3/4" (248 mm)

SEAMLESS SPEAKERS

The Seamless series delivers a completely invisible design that lets your audio be heard and not seen. Hidden under paint, plaster, wallpaper or stucco, Seamless uses a direct-radiating point source design that enables an "invisible installation." Our heritage in this space has made us audio experts, but it is our receptivity to customer feedback that has heightened our aesthetic sensibilities. Utilizing Live-Wall Technology, we have truly elevated the aesthetic and acoustic appeal of this speaker by fully integrating it into the wall for a "seamless" experience.



Seamless FR1

Invisible In-wall Speaker

Order# ASM60100

- Sensitivity: 87dB
- Frequency Response: 60Hz 22kHz
- Impedance: 8 Ohm
- Power Handling: 100W
- Maximum SPL: 105dB
- Seamless Uses Live-wall Technology
- Dimensions: (H x W x D) 16 3/4" x 13" x 2 3/4" 406mm x 330.2mm x 69.85mm

Woven fiberglass vibrates imperceptibly to accomplish pristine sound reproduction across a full frequency range.

Less than three inches deep and weighing only eight pounds, the FR1 was designed for hassle-free installation, whether arranged vertically, horizontally, or within a wall or ceiling.

Of course, its greatest charm lies in its complete invisibility. Your only reminder a Seamless speaker exists will be the beautiful music filling your home.

For pricing and information, please visit: store.corebrands.com

COMMERCIAL SPEAKERS

Setting the standard in commercial space, the SpeakerCraft Commercial series features technologies designed specifically to minimize interaction between the tweeter and the woofer surface and create a richer, cleaner sound. Coaxially mounted tweeters supported by our patented WavePlane Tweeter Baffle produce greater dispersion and enhanced high frequency response.

All Commercial models include tuned and ported back cans that enable the woofers to create maximum bass output in a compact enclosure. All models also feature a rotary switch on the baffle and behind the grill, which lets the installer select multiple taps for 70V/100V constant-voltage system operation or to bypass the transformer entirely and use the speaker in a traditional 8 Ohm mode. For high performance, ease of installation, durability, flexibility and a lifetime warranty, look no further than the SpeakerCraft Commercial series.

For pricing and information, please visit: store.corebrands.com





SC Pro Commercial 8

In-Ceiling Speaker
Order# SPS42855-2

- 8" Polypropylene Woofer
- 1" Pivoting Polyamide Tweeter Mounted On A WavePlane Tweeter Baffle
- UL 1480 Certified
- Sensitivity: 88dB 1W/1m
- Power Handling: 140 Watts
- Impedance: 8 Ohm
- Transformer Taps: 70V: 64W, 32W, 16W, 8W
- 100V: 64W, 32W, 16W + Transformer Bypass (8Ω)
- Frequency Response: 56Hz 20kHz
- Diameter x Depth:
 12 15/16" x 9 5/16"
 329mm x 236.47mm





SC Pro Commercial 6

In-Ceiling Speaker
Order# SPS42655-2

- 6 1/2" Polypropylene Woofer
- 1" Pivoting Polyamide Tweeter Mounted On A WavePlane Tweeter Baffle
- UL 1480 Certified
- Sensitivity: 88dB 1W/1m
- Power Handling: 100 Watts
- Impedance: 8 Ohm
- Transformer Taps: 70V: 64W, 32W, 16W, 8W
- 100V: 64W, 32W, 16W + Transformer Bypass (8Ω)
- Frequency Response: 70Hz 20kHz
- Diameter x Depth: 8 5/16" x 10 5/16" 211mm x 262mm



- 8" Polypropylene Woofer
- UL 1480 Certified
- Sensitivity: 87dB 1W/1m
- Power Handling: 140 Watts
- Transformer Taps: 70V: 64W, 32W, 16W, 8W
- 100V: 64W, 32W, 16W + Transformer Bypass (8Ω)

SC Pro Commercial Sub 8

In-Ceiling Subwoofer Order# SP\$43855-2

- Impedance: 8 Ohm
- Frequency Response: 30Hz - 200kHz
- Diameter x Depth: 12 15/16" x 13 1/4" 329mm x 337mm

SUBWOOFERS

Great bass is a critical component to any music or theater system, but aesthetics have proven to be an equally key ingredient for today's sub shopper. For that, we have optimized our subwoofer selection by carefully designing each woofer, cabinet, and amp to perform as a single system—the result being an in-wall or floor standing solution that is unobtrusive and blends into the décor.

All subwoofers feature a variable low-pass filter to allow the sub to be used with any set of SpeakerCraft speakers. From Passive In-Ceiling Subwoofers to Cinema In-Wall and Floorstanding Subs, these break through the noise with a distinct combination of brawn and beauty.



For pricing and information, please visit: store.corebrands.com



- 12" Long Throw Woofer
- Built-In 250 Watt Amplifier
- Auto Power Via Signal Sensing
- Recessed Volume Control
- Magnetically Shielded
- Frequency Response: 28Hz 200Hz
- LFE (Low-Frequency Effects) Input

V12

12" Floorstanding Subwoofer

Order# ASM99012

- Overload Protection Circuit
- Dual Voltage Switch 115/230V
- Dimensions: (H x W x D) 19" * x 15" x 16 1/2" ** 483mm x 381mm x 419mm (Not Including Feet)
- Weight: 44 lb (19.96kg)



Additional Subwoofer:

Profile Cinema Sub 10 - page 22

Additional Subwoofer:

Seamless Subwoofer - page 32



• 10" Long Throw Woofer

- Built-In 120 Watt Amplifier
- Auto Power Via Signal Sensing
- Recessed Volume Control
- Magnetically Shielded
- Frequency Response: 32Hz 200Hz
- LFE (Low-Frequency Effects) Input

V10

10" Floorstanding Subwoofer

Order# ASM99010

- Overload Protection Circuit
- Dual Voltage Switch 115/230V
- Dimensions: (H x W x D) 16 3/4" * x 13 1/4" x 16" ** 425mm x 337mm x 407mm (Not Including Feet)
- Weight: 35 lb (15.88kg)



• 8" Long Throw Woofer

- Built-In 80 Watt Amplifier
- Auto Power Via Signal Sensing
- Recessed Volume Control
- Magnetically Shielded
- Frequency Response: 45Hz 200Hz
- LFE (Low-Frequency Effects)
 Input

V8

8" Floorstanding Subwoofer

Order# ASM99008

- Overload Protection Circuit
- Dual Voltage Switch 115/230V
- Dimensions: (H x W x D)
 12 1/2" * x 10 3/4"
 x 15 1/4" **
 318mm x 273mm x 388mm
 (Not Including Feet)
- Weight: 24 lb (10.89kg)

^{*} Add 1 3/16" (21mm) for feet

^{**} Measurement does not include binding posts/banana plug connectors. Please allow another 4" (102mm) for cable connections.

OUTDOOR

SpeakerCraft outdoor speakers and subwoofers afford you the luxury of enjoying your favorite entertainment audio outside of the home. We created our outdoor speakers to fill the need for high-quality sonic performance in these exterior settings. It's not widely known, but open-air applications require entirely different EQ curves and driver complements to create the same natural response experienced in an enclosed space like a living room or home theater.

Our specially crafted outdoor speakers and subwoofer provide the full bodied, dynamic performance that homeowners desire. Whether under eaves, around patios, near the swimming pool or buried within shrubbery, these speakers enable anyone to enjoy a seamless transition from the home to the garden.



For pricing and information, please visit: **store.corebrands.com**





OE DT6 ONE

Under Eave Speaker

White Order# ASM80600 Black Order# ASM80605



- 6 1/2" Dual Voice Coil Graphite Woofer
- Dual Pivoting 1" Liquid Cooled Treated Silk Tweeters
- Timbre-Matched to All ONE Series
- Sensitivity: 90dB 1W/1m
- Power Handling: 125 Watts
- Impedance: 4 Ohm
- Frequency Response: 68Hz 20kHz
- Dimensions: (H x W x D) 7" x 12" x 7 7/16" 178mm x 305mm x 189mm



OE8 THREE

Under Eave Speaker

White Order# ASM80831 Black Order# ASM80836



- One 8" Aluminum Woofer with Rubber Surround
- One 2 1/2" Aluminum Dome Midrange
- One Pivoting 1" Liquid Cooled Aluminum Tweeter
- Timbre-Matched to All THREE Series
- Sensitivity: 90dB 1W/1m
- Power Handling: 150 Watts
- Impedance: 4 Ohm
- Frequency Response: 40Hz - 20kHz
- Dimensions: (H x W x D) 15 3/4" x 8 3/4" x 8 3/8" 400mm x 222mm x 213mm



OE6 THREE

Under Eave Speaker

White Order# ASM80631 Black Order# ASM80636



- One 6 1/2" Aluminum Woofer with Rubber Surround
- Pivoting 1" Liquid Cooled Aluminum Tweeter
- Timbre-Matched to All THREE Series
- Sensitivity: 90dB 1W/1m
- Power Handling: 125 Watts
- Impedance: 4 Ohm
- Frequency Response: 50Hz 20kHz
- Dimensions: (H x W x D) 11 1/16" x 7" x 6 1 1/16" 281mm x 178mm x 170mm





OE6 ONE

Under Eave Speaker

White Order# ASM80611 Black Order# ASM80616



- One 6 1/2" Graphite Woofer with Rubber Surround
- One Pivoting 1" Liquid Cooled Silk Tweeter
- Sensitivity: 89dB 1W/1m
- Power Handling: 125 Watts
- Impedance: 4 Ohm
- Frequency Response: 52Hz 20kHz
- Dimensions: (H x W x D) 11 1/16" x 7" x 6 11/16" 281mm x 178mm x 170mm



OE5 ONE

Under Eave Speaker

White Order# ASM80511 Black Order# ASM80516



- 5 1/4" Graphite Woofer
- Pivoting 1" Liquid Cooled Treated Silk Tweeter
- Timbre-Matched to All ONE Series
- Sensitivity: 89dB 1W/1m
- Power Handling: 100 Watts
- Impedance: 4 Ohm
- Frequency Response: 54Hz - 20kHz
- Dimensions: (H x W x D) 9 1/4" x 6 9/16" x 7" 235mm x 167mm x 178mm



BoomTomb

In-Ground Subwoofer

Order# ASM6710BT

- 10" In-Ground Subwoofer System Se
- Weather-Resistant Poly Resin Enclosure
- Buried Enclosure with External Hooded Port
- Supports any number of Ruckus, Outdoor Elements or OG speakers in the vicinity
- Sensitivity: 90dB 1W/1m
- Power Handling: 250 Watts
- Impedance: 4 Ohm
- Frequency Response: 30Hz 200Hz
- Dimensions: (H x W x D) 15 3/8" x 24 5/8" x 12 1/2" 391mm x 625mm x 318mm
- Port Tube/Cap Height: 13 3/8" (340mm)



OG THREE

Landscape Speaker

Order# ASM61301

- Woofer: 3" Full Range Aluminum Cone Driver
- Aluminum Diecast Cabinet
- Sensitivity: 88dB 1W/1m
- Power Handling: 20 Watts
- Impedance: 8 Ohm
- Frequency Response: 110Hz 20kHz

Recommended Amplifier: Bass Power 250 - page 43



Ruckus 8 ONE

Landscape Speaker

Granite# ASM33815 Sandstone# ASM33817



Ruckus 6 ONE

Landscape Speaker

Granite# ASM33615 Sandstone# ASM33617



- 8" Polypropylene Woofer with Sealed Voice Coil and Silicone Encased Leads
- 1/2" Polyamide Tweeter with Silicone Encased Leads, Coaxially Mounted
- Sensitivity: 90dB 1W/1m
- Power Handling: 120 Watts
- Impedance: 8 Ohm
- Frequency Response: 35Hz 20kHz
- Dimensions: (H x W x D) 11 5/8" x 15 5/8" x 12 3/4" 294mm x 396mm x 324mm



- 6 1/2" Polypropylene Woofer with Sealed Voice Coil and Silicone Encased Leads
- 1/2" Polyamide Tweeter with Silicone Encased Leads, Coaxially Mounted
- Sensitivity: 91dB 1W/1m
- Power Handling: 80 Watts
- Impedance: 8 Ohm
- Frequency Response: 40Hz - 20kHz
- Dimensions: (H x W x D) 9 1/8" x 13" x 10 1/2" 233mm x 330mm x 267mm

AMPLIFIERS

More power, more channels, more music. SpeakerCraft amplifiers deliver the power and fidelity homeowners are seeking — whether it's a couple of channels for stereo or whole home audio distribution. **SpeakerCraft** engineers have always understood that the amplifier line would have to address myriad situations. After years of success with our Big Bang and Vital amplifiers, SpeakerCraft has fully ReCrafted the amplifier lineup with the SC Series amplifiers: SC2-50, SC2-100, SC2-150, SC12-30 and SC16-50. Hear it to believe it.

SC2-50

Amplifier

Order# SC2-50



- Digital high current bridgeable stereo amplifier
- 50 Watts RMS per channel into 8 Ohms (all channels driven)
- 100 Watts RMS per channel into 4 Ohms (all channels driven)
- Channels are bridgeable to 225 Watts RMS into 8 Ohms
- Rack mount ears included
- Auto switching 110V-230V power supply
- Voltage trigger input accepts 3-24VAC/DC
- Dimensions: (H x W x D)
 2 1/4" x 17 1/4" x 13 1/2"
 56mm x 438mm
 x 343.5mm
- Weight: 10.8 lb (4.9 kg)

SC2-100

Amplifier

Order# SC2-100



- Digital high current bridgeable stereo amplifier
- 100 Watts RMS per channel into 8 Ohms (all channels driven)
- 220 Watts RMS per channel into 4 Ohms (all channels driven)
- Channels are bridgeable to 400 Watts RMS into 8 Ohms
- Rack mount ears included

- Auto switching 110V-230V power supply
- Voltage trigger input accepts 3-24VAC/DC
- Dimensions: (H x W x D) 2 1/4" x 17 1/4" x 13 1/2" 56mm x 438mm x 343.5mm
- Weight: 10.8 lb (4.9 kg)

For pricing and information, please visit: store.corebrands.com

SC2-150

Amplifier

Order# SC2-150



- Digital high current bridgeable stereo amplifier
- 150 Watts RMS per channel into 8 Ohms (all channels driven)
- 270 Watts RMS per channel into 4 Ohms (all channels driven)
- Channels are bridgeable to 550 Watts RMS into 8 Ohms
- Auto switching 110V-230V power supply
- Voltage trigger input accepts 3-24VAC/DC
- Rack mount ears included
- Dimensions: (H x W x D) 2 1/4" x 17 1/4" x 13 1/2" 56mm x 438mm x 343.5mm
- Weight: 10.8 lb (4.9 kg)

SC12-30

Amplifier

Order# SC12-30



- Fully configurable 12-Channel amplifier
- 30 Watts RMS per channel into 8 Ohms (all channels driven)
- 40 Watts RMS per channel into 4 Ohms (all channels driven)
- Adjacent channels are bridgeable to 80 Watts RMS into 8 Ohms (all channels driven)
- Switchable 110V-230V power supply
- Independent level controls for all 12 channels
- Voltage trigger input accepts 3-24VAC/DC
- Rack mount ears included
- Dimensions: (H x W x D) 5 3/4" x 17 1/4" x 16 1/4" 144.7mm x 438mm x 411mm
- Weight: 35 lb (15.8 kg)

SC16-50

Amplifier

Order# SC16-50



- Fully configurable 16-Channel amplifier
- Auto switching 110V-230V power supply
- Unique web browser configuration allows each channel to select from any of 16 inputs or combination of inputs
- Status display for troubleshooting
- Independent thermal and short circuit protection on each channel
- Three turn-on modes: music sense, voltage trigger, and manual
- IP web-based configurable EQ adjustment, volume level and high/low pass selection
- Rack mount ears included
- Dimensions: (H x W x D) 5 3/4" x 17 1/4" x 16 1/4" 144.7mm x 438mm x 411mm
- Weight: 35 lb (15.8 kg)

Bass Power 250

Amplifier

Order# AMPX67250



- Mono Class A-B Amplifier Recommended for Cinema Sub 10 & BoomTomb Sub
- Dual Voltage Switch, 115/230V Certification For US, Europe, & Australia
- Includes Rack Mount Brackets
- Auto Sense Power On
- Variable Low Pass Crossover 50Hz-150Hz
- Fully Optimized System (Cinema Sub 10, AccuTuneBox 10 & BoomTomb)

- Power Output: 250 Watts
- Impedance Handling: 4 Ohm
- Frequency Response: 30Hz - 600Hz (LFE Input)
- Dimensions: (H x W x D) 3 1/2" x 17" x 11 1/2" 89mm x 432mm x 292mm

CONTROL

SpeakerCraft delivers complete control for audio installations throughout the home — from the home theater to the garden. Powerful, flexible, and easy to use, the ecosystem of our state-of-the-art controller and convenient remote, keypads, and touch panels puts users in full control of their audio experience — selecting audio sources, advancing tracks, adjusting volume, and more as they enjoy different audio sources in different rooms simultaneously.









MRA-664

Multi-Room Amplifier

Order# MRA-664



- Six Source, Six Zone Multi-Room Controller
- Home Theater Control
- Control of streaming content (Autonomic[™], Sonos[™], LMS[™], Yamaha[™], Fusion Research[™], Vortex[™], \$1 Digital[™])
- Compatible with SpeakerCraft handheld and wall-mounted user interfaces as well as Windows, Mac, and mobile devices.
- Control of legacy content devices: CD players, set top boxes, etc. via IR
- Dimensions: (H x W x D) 3 1/2" x 17 1/4" x 12 7/8" 88mm x 438mm x 328mm
- Weight: 18 lb (8.6 kg)
- (4) 30W/ch amplified outputs
- 6 zone preamp outputs

EXPLORE THE POSSIBILITIES

The SpeakerCraft MRA-664 whole home audio controller delivers up to half a dozen unique music sources for amazing sound in every room of the house. This MRA integrates multi-room audio and home theater control — with easy access to streaming sources through its Sonos® interface in a way that is simple to set up and easy to enjoy. A job that might have once required hours of programming has been distilled down to a simple execution. For larger homes, two MRAs can be paired to create a six-source 12-zone system. This means 12 rooms with music porting into each of them. Additionally, all zones are equipped with fixed or variable pre-outs, making it simple to add power and volume with one of our acclaimed SpeakerCraft Amplifiers.

46 CONTROL

sTP7

Touchscreen

Order# sTP7-W (White) / sTP7-B (Black)



- 7" diagonal viewable area LCD touchscreen interface
- Capacitive sense touchscreen
- Proximity sensor to wake from sleep without touching
- Portrait or landscape mounting
- Supports TCP/IP communication; Wi-Fi support

sTP4

Touchscreen

Order# sTP4-W (White) / sTP4-B (Black)



- 4.7" diagonal viewable area LCD touchscreen
- Contemporary, sleek industrial design
- Edge to edge glass
- Capacitive sense touchscreen
- Proximity sensor to wake from sleep without touching as hand approaches
- Portrait or landscape

- · Mounts into drywall, brick, stone, plaster, and wood, using a standard 1g US or UK junction box
- Supports TCP/IP communication
- Plug and play operation with the MRA-664
- Locally powered (optional)
- Available in white and black bezel



sKP7

Keypad

Order# sKP7

• 7-button backlit keypad designed to allow simple control of the SpeakerCraft MRA

• Network: 10/100 Ethernet /

127mm x 203mm x 44.5mm

diagonal, 16:9 widescreen

802.11 B/G/N Wi-Fi

5" x 8" x 1 3/4"

• Screen size: 7-inch

• Dimensions: (H x W x D)

- Four favorite channels plus volume up and down control, system & all zones off
- PoE for single wire hookup
- Custom engraveable buttons
- Gangable with most 1g devices
- Dimensions: (H x W x D) 4 1/8" x 1 3/4" x 1 1/4"
- Mounting Depth: 1 3/4"



sHR200

Remote Control

Order# sHR200

- Sleek remote for the intuitive SpeakerCraft MRA
- 46 backlit tactile buttons for common functions found on today's audio/video sources
- 2.4" LCD metadata display
- Accelerometer for activating LCD and backlight
- Uses instant-on Wi-Fi for communication
- IR blaster for line-of-sight
- Dimensions: (H x W x D) 9 1/8" x 2 1/4" x 7/8"

ACCESSORIES

SpeakerCraft has all the accessories to round out your installations. Led by the SmartPath Infrared Control Kit, SpeakerCraft's IR line-up features advanced technology to deliver outstanding performance and reliability in a wide variety of installations. With our speaker/line level A/B switches and our four-zone and eight-zone speaker selectors, you'll have an easy time getting the right level to the right speaker.

For pricing and information, please visit: store.corebrands.com



SMARTPATH IRC 4.0 Kit

Infrared Control Kit
Order# ELT00001



IRC-1.0

Flush-Mount Mini IR Receiver

Order# ELT01100

IRC 4.0 is the only IR kit needed for any application, containing all components for a one room system setup. The revolutionary new micro IR receiver design provides tremendous installation flexibility. Includes snap-in adapters for tabletop, surface mount and flush mount applications. Compatible with most plasma, LCD, LED, OLED, and DLP® TVs.

Includes:

- (1) Mini IR Sensor
- (1) Tabletop Adapter
- (1) Flush Mount Adapter
- (1) Surface Mount Adapter
- (1) IR Router
- (4) IR Single Flashers
- (1) IR Power Supply

- Unique Quad 3.5mm Mini-Phone Type Connector
- Exclusive Ambient Noise Suppressor
- Includes Four Snap-On Color Cap Bezels (Almond, Black, Bone, and White)
- Small Unit Designed To Mount Flush with a Cabinet or Wall, Leaving Only a Circular Bezel Exposed to the Room
- May Be Mounted Behind Grille of In-Wall Speaker
- IR Activity and System Status LEDs
- Frequency Range: 28 - 90 kHz
- Requires Regulated Power Supply, Terminator Block, and Emitters

- Includes ALR Bezels for Use in Situations with Interference from Plasma Displays or CFL Units
- The Two Sizes of Ambient Light Restrictor Bezels Reduce the IR Reception Angle from 100° to 60° or 70°
- Dimensions: (Dia x L)
 1 5/32" x 2 5/8"
 12mm x 67mm
- Color Cap Bezel: (Dia x L)
 4 7/64" x 1/8"
 19mm x 3mm
- ALR Bezel: (Dia x L) 4 7/64" x 2 3/64" 19mm x 9mm



• Quad 3.5mm Mini-Phone

• Exclusive Ambient Noise

• Designed To Mount to the

Surface of a Cabinet,

• IR Activity and System

Type Connector

Suppressor

TV Set, or Wall

Status LEDs

IRC-2.0

Surface-Mount Mini IR Receiver

Order# ELT01200BK

- Frequency Range: 28 - 90 kHz
- Requires Regulated Power Supply, Terminator Block, and Emitters
- Dimensions: (L x W x D)
 2 9/16" x 9/16" x 9/16"
 65mm x 14mm x 14mm



IRC-2P2.1

Surface-Mount Mini IR Receiver

Order# ELT01215

- Connects Via Four Stripped Conductor Wires
- Exclusive Plasma Blocking "Smart" Circuit for Severe Plasma or Multiple CFL Environments
- Pick-Up Module Allows Mounting on Flat Surfaces In Very Tiny Spaces
- IR Activity and System Status LEDs
- Frequency Range:36 60 kHz (38 56 output)
- Requires Regulated Power Supply, Terminator Block, and Emitters



AT-1.0

Amplified Terminator Unit

Order# ELT02100



PT-1.0

Passive Terminator
Order# CTL07102

- Central Terminating Unit for IR System
- Amplified Circuit for Driving Standard Emitters or High Powered Blasters
- Features EZ-Connect Terminal Block
- May Be Cascaded for Additional Emitter Output Jacks
- Unique Quad 3.5mm Mini-Phone Type Jack for Connection to IR Receivers

- 12V DC Power Input Jack
- 5-24V DC Status In Jack
- DIP Switches to Change Emitter/Blaster Driver Power
- Network Terminating Circuit, DIP Switchable
- Requires Regulated 12V Power Supply

 Provides a Quick Connection of SpeakerCraft IR Receivers Equipped with Quad 3.5mm Plug and for Connection of Status, Power, and Emitters

BOT-1.0



Break Out Terminator
Order# ELT02000

 Use This Unit to Interface Between the Quad (4-Circuit Plug on SpeakerCraft IR Receivers (If So Equipped) and 3 or 4-Conductor Interroom Wiring



IRE-1.0
Single IR Emitter
Order# ELT03100



Dual IR Emitter
Order# ELT03200

- Unique EZ-Docker Holster for Holding the Emitter in Place and for Quick Removal When Changing Components for Service
- Holster Features Larger Surface Area Than Other Emitters for Better Adhesive Qualities
- Includes 8' Lead (2.4 m)

- Unique EZ-Docker Holster for Holding the Emitter in Place and for Quick Removal When Changing Components for Service
- Holster Features Larger Surface Area Than Other Emitters for Better Adhesive Qualities
- Includes 8' Lead (2.4 m)



IRE-3.0
Single IR Emitter with Visible LED
Order# ELT03300



IRE-4.0

Dual IR Emitter with Visible LED

Order# ELT03400

- Flashes Visible Red As Well As Emitting IR Signal
- Unique EZ-Docker Holster for Holding the Emitter in Place and for Quick Removal
- Holster Features Larger Surface Area Than Other Emitters for Better Adhesive Qualities
- Includes 8' Lead (2.4 m)

- Flashes Visible Red As Well As Emitting IR Signal
- Unique EZ-Docker Holster for Holding the Emitter in Place and for Quick Removal
 Holster Features Larger
- Holster Features Larger Surface Area Than Other Emitters for Better Adhesive Qualities
- Includes 8' Lead (2.4 m)

IR Shield



Emitter Cover
Order# ELT03050



Serial "Y" Adapter Cable Order# CTL07101

SAC-1.0

- Prevents Unwanted IR Signals from Interfering With Other Components
- Fits Over Most SmartPath IR Emitters and Component IR Sensor Window
- May Be Trimmed to Fit a Component's IR Sensor Window
- Dimensions: (H x W x D) 1" x 2" x 1/4" 25mm x 51mm x 6mm
- Combines 2 IR Signals or Active-High Serial Data
- Includes 1-Foot Leads (305mm)





LL-One

Line Level Audio A/B Switch

Order# CTL02001

- Low Ohmic Relay Contacts Provide Lossless, Distortion-Free Switching
- Octal Switch Provides
 Precision Delays From 0.5
 Seconds to 5 Minutes to
 Handle Virtually Any Music
 Energy Interval Without
 False Switching
- Sense Level Permits Adjustment to Accommodate a Wide Range of Music Level Conditions for Best Switching Threshold
- B Status 3.5mm Output Jack Provides 12V Trigger to Local Devices (Lighting, Shades, etc.) Where Desired
- PS-1.0 Power Supply Required (Not Included)
- Dimensions: (H x W x D) 3 7/16" x 4 5/8" x 1" 87mm x 117mm x 25mm



- Dual Relays Handle Music Power Levels up to 100 Watts
- Octal Switch Provides Precision Delays from 0.5 Seconds to 5 Minutes to Handle Virtually Any Music Energy Interval Without False Switching
- Sense Level Permits Adjustment to Accommodate a Wide Range of Music Level Conditions for Best Switching Threshold

SL-One

Speaker Level A/B Switch

Order# CTL02002

- B Status 3.5mm Output Jack Provides 12V Trigger to Local Devices (Lighting, Shades, etc.)
- Isolated Ground Paths Permit Use of BTL (Bridged) Amplifiers
- PS-1.0 Power Supply Required (Not Included)
- Dimensions: (L x W x H) 4 5/8" x 3 7/16" x 1" 117mm x 87mm x 25mm



S8DC

Eight-Zone Speaker Selector

Order# SWTS8500R



- Features Direct Connect Removable Screw Down Terminals
- Supports up to 8 Pairs of Speakers
- Unique Suction Feet
- When Engaged, Rear Protection Switch Assures Safe Operation, Even by Those Unfamiliar with the System
- 17" Wide To Support All Standard Components

- Includes 100 Room Labels to Customize Any Application
- Power Handling:
 125 Watts per Channel
- Frequency Response: 20Hz 20kHz
- Protection: Front Panel Button and Rear Override Switch
- Dimensions: (H x W x D)
 1 3/4"* x 17" x 6 1/8"**
 44mm x 432mm x 156mm

S4DC

Four-Zone Speaker Selector

Order# SWTS4500R



- Features Direct Connect Removable Screw Down Terminals
- Supports up to 4 Pairs of Speakers
- Unique Suction Feet
- Rear Protection Switch Assures Safe Operation
- Includes 100 Room Labels to Customize Any Application
- Power Handling: 125 Watts per Channel
- Frequency Response: 20Hz - 20kHz
- Protection: Front Panel Button and Rear Override Switch
- Dimensions: (H x W x D) 1 3/4" x 8 3/8" x 6 1/8" 44mm x 213mm x 156mm

S6VC

Six-Zone Speaker Selector Volume Control

Order# SWTS6130R



- Supports up to 6 Pairs of Speakers
- Each Zone Has a 60 Watt 12-Step Transformer-Based Stereo Volume Control
- Features Direct Connect Removable Screw Down Terminals
- Unique Suction Feet
- Rear Protection Switch Assures Safe Operation
- Includes 100 Room Labels to Customize Any Application
- Power Handling:
 125 Watts per Channel

- Frequency Response: 20Hz 20kHz
- Protection: Front Panel Button and Rear Override Switch
- Volume Control Power Handling: 60 Watts
- Volume Control Attenuation: 42dB Maximum
- Volume Control Switch: 12-Step "Make Before Break" Design
- Dimensions: (H x W x D)
 1 3/4"* x 17" x 6 1/8"**
 44mm x 432mm x 156mm

S4VC

Four-Zone Speaker Selector Volume Control

Order# SWTS4130R



- Supports up to 4 Pairs of Speakers
- Each Zone Has a 60 Watt 12-Step Transformer-Based Stereo Volume Control
- Features Direct Connect Removable Screw Down Terminals
- Unique Suction Feet
- Rear Protection Switch Assures Safe Operation
- Includes 100 Room Labels to Customize Any Application
- Power Handling: 125 Watts per Channel

- Frequency Response: 20Hz - 20kHz
- Protection: Front Panel Button and Rear Override Switch
- Volume Control Power Handling: 60 Watts
- Volume Control Attenuation: 42dB Maximum
- Volume Control Switch:
 12-Step "Make Before Break" Design
- Dimensions: (H x W x D)
 1 3/4"* x 17" x 6 1/8"**
 44mm x 432mm x 156mm

^{*} Add 1/2" for feet (13mm)

^{*} Measurement does not include connectors.
Please allow another 4" (102mm) for rear wiring connections.

VOLUME CONTROL

The SpeakerCraft Volume Controls are high quality stereo autoformers designed to connect an amplifier, receiver, or speaker selector with a pair of speakers for wide range frequency response at all volume levels.



VCR120

120 Watt Volume Knob Control

Order# ASM17347

- Resistive, High Power Handling Design Stereo Volume Control
- 12-Step "Make Before Break" Switch Design
- Knob Is Guaranteed to Never Come Off Due to the Easy to Assemble Design
- Screw Down Connector for Secure Wire Connections
- Power Rating: 120 Watts

- Steps: 12 (Make Before Break)
- Frequency Response: 20Hz - 20kHz
- Total Attenuation: 42dB Maximum
- Depth: 2 1/2" Behind Plate
- Mounting: Fits Nearly All Standard Single-Gang Junction Boxes and Plaster Rings

Includes: Decora® Style White, Bone, and Almond Faceplates, Inserts & Knobs



VST60

60 Watt Volume Knob Control

Order# ASM17141

- Transformed-Based Stereo Volume Control
- LiftLock Connector Secures Wires In Place
- 12-Step "Make Before Break" Switch Design
- Knob is Guaranteed to Never Come off Due to the Easy-To-Assemble Design
- Power Rating: 60 Watts
- Steps: 12 (Make Before Break)

- Frequency Response: 20Hz - 20kHz
- Total Attenuation: 42dB maximum
- Depth: 2 1/2" Behind Plate
- Mounting: Fits Nearly All Standard Single-Gang Junction Boxes and Plaster Rings

For pricing and information, please visit: store.corebrands.com

Includes: Decora® Style White, Bone, and Almond Faceplates, Inserts & Knobs



VST60fc

60 Watt Volume Knob Control

Order# ASM17145

- Transformed-Based Stereo Volume Control
- Fast Connect Terminal Can Be Wired Ahead of Time and Simply Secured to the Volume Control at the Time of Final Installation
- Knob is Guaranteed to Never Come off Due to the Easy-To-Assemble Design
- 12-Step "Make Before Break" Switch Design
- Power Rating: 60 Watts

Includes: Decora® Style White, Bone, and Almond Faceplates, Inserts & Knobs

- Steps: 12 (Make Before Break)
- Frequency Response: 20Hz 20kHz
- Total Attenuation: 42dB maximum
- Depth: 2 1/2" Behind Plate
- Mounting: Fits Nearly All Standard Single-Gang Junction Boxes and Plaster Rings



- Impedance Matching, Transformer-Based Stereo Volume Control
- LiftLock Connector Secures Wires In Place
- Front-Mounted Multiple Room Switch Allows Easy Adjustment When Multiple Speakers are to be Connected to One Amplifier or Receiver
- 12-Step "Make Before Break" Switch Design
- Power Rating: 60 Watts

iting: 60 Watts

VSI60

60 Watt Volume Knob Control

Order# ASM17147

- Steps: 12 (Make Before Break)
- Frequency Response: 20Hz 20kHz
- Total Attenuation: 42dB Maximum
- Depth: 2 1/2" Behind Plate
- Mounting: Fits Nearly All Standard Single-Gang Junction Boxes and Plaster Rings

Inserts & Knobs

Includes: Decora® Style White, Bone, and Almond Faceplates, Inserts & Knobs



VCR60

60 Watt Volume Knob Control

Order# ASM17343

- Resistive Stereo Volume Control
- 12-Step "Make Before Break" Switch Design
- Knob Designed to Never Come Off
- Screw Down Connector for Secure Wire Connections
- Power Rating: 60 Watts
- Steps: 12 (Make Before Break)

- Frequency Response: 20Hz 20kHz
- Total Attenuation: 42dB Maximum
- Depth: 2 1/2" Behind Plate
- Mounting: Fits Nearly All Standard Single-Gang Junction Boxes and Plaster Rings



Includes: Decora® Style White, Bone, and Almond Faceplates, Inserts & Knobs



45 Watt Volume Knob Control

VSI45

Order# ASM17151

- Impedance Matching, Transformer-Based Stereo Volume Control
- Features a Removable Wire Block Terminal, Which Allows for Quick and Easy
- 10-Step "Make Before Break" Switch Design
- Power Rating: 45 Watts
- Steps: 10 (Make Before Break)

- Frequency Response: 20Hz - 20kHz
- Total Attenuation: 42dB Maximum
- Depth: 2" Behind Plate
- Mounting: Fits Nearly All Standard Single-Gang Junction Boxes and Plaster Rings



- Transformer-Based Stereo Volume Control
- 10-Step "Make Before Break" Switch Design
- Knob Designed to Never Come Off
- Power Rating: 45 Watts
- Steps: 10 (Make Before Break)

VST45

45 Watt Volume Knob Control

Order# ASM17149

- Frequency Response: 20Hz - 20kHz
- Total Attenuation: 42dB Maximum
- Depth: 2" Behind Plate
- Mounting: Fits Nearly All Standard Single-Gang Junction Boxes and Plaster Rings

Includes: Decora® Style White, Bone, and Almond Faceplates, Inserts & Knobs

Includes: Decora® Style White, Bone, and Almond Faceplates, Inserts & Knobs



VSL₆0

60 Watt Volume Slide Control

Order# ASM90173W

- Transformer-Based Stereo Volume Control
- Slide Switch
- Removable Screw Down
- Power Rating: 60 Watts
- Steps: 12 (Make Before Break)
- Frequency Response: 20Hz - 20kHz
- Total Attenuation: 42dB Maximum
- Depth: 2 1/2" Behind Plate
- Mounting: Fits Nearly All Standard Single-Gang Junction Boxes and Plaster Rings

INSTALLATION ACCESSORIES

SpeakerCraft makes a variety of top-ofthe-line transformers, enclosures, retro brackets, grilles, and accessories. We offer all the nuts and bolts that enable any system to be easily installed and function seamlessly throughout any home.



For pricing and information, please visit: store.corebrands.com



• Fits: All 8" AIM Series 2, AIM8, 8" CRS, 8" DT & 8.2 BAS, AIM Wide

- Fire Rated According to UL Standard ASTM E119
- Dimensions: (H x W x D) 14" x 10" x 8 5/8" (Not Including Front Mounting Flange)

SE1410 -**AIM WIDE**

8" Sound Enclosure with Wing Clips

Order# ASM70800

356mm x 254mm x 219mm Add 1" Depth (25mm) for Wiring Entry and Seismic Tab

• NOTE: Extension Wings Sold Separately



- Fits: All 8" AIM Series 2, AIM8, 8" CRS, 8" DT & 8.2
- Fire Rated According to UL Standard ASTM E119
- Dimensions: (H x W x D) 14" x 10" x 5 3/4" (Not Including Front Mounting Flange) 356mm x 254mm x 146mm

SE1410 -CRS8

8" Sound Enclosure with Wing Clips

Order# ASM90901

- NOTE: Extension Wings Sold Separately
- Minimum 1/2" drywall or finish materials



• Fits: All AIM7 Series 2, AIM7, CRS6 & 6" WHA

Models

- Fire Rated According to UL Standard ASTM E119
- Dimensions: (H x W x D) 14" x 10" x 5 3/4" (Not Including Front Mounting Flange) 356mm x 254mm x 146mm

SE1410 -6" R SE

6" Sound Enclosure with Wing Clips

Order# ASM90508

• NOTE: Extension Wings Sold Separately



• Fits: All AIM5 Series 2, AIM5 and All 5" CRS, 5" DT, 5" Whole House Round

- Fire Rated According to UL Standard ASTM E119
- Dimensions (H x W x D): 14" x 10" x 5 3/4" (Not Including Front Mounting Flange) 356mm x 254mm x 146mm



5" Sound Enclosure with Wing Clips

Order# ASM82500

• NOTE: Extension Wings Sold Separately



• 10" Opening with no Cut-Out Flange Allows Drywall Cut-Out Fits: All AIM8 Series 2, AIM7 Series 2, AIM5 Series 2, AIM5, AIM7, AIM8, CRS6, CRS5, DT8, DT7, DT6, BAS

• Dimensions: (H x W x D) 14" x 10" x 5 3/4" (Not Including Front Mounting Flange) 356mm x 254mm x 146mm

SE1410 -**Custom SE**

Sound Enclosure with Wing Clips

Order# ASM90904



- Minimum 1/2" drywall or finish materials
- NOTE: Extension Wings Sold Separately
- ** This Model Does not Include Sound Damping Material



- Fits Models SE1612 and SE1410
- A Single Pair Is Enough To Mount One Enclosure
- Attaches to SpeakerCraft Sound Enclosures with Clips, Allowing Them To Be Mounted 24" On Center

Extension Wings

Suspended Ceiling Extension Wings

Order# WNG90700

- Allows Enclosures To Be Placed Into Suspended Ceilings
- NOTE: Wings Will Only Fit Enclosures with "Clips"



• Fits All AIM7 MT

- Fire Rated According to UL Standard ASTM E119
- Dimensions: (H x W x D) 16" x 12" x 31/2" (Not Including Front Mounting Flange) 406mm x 305mm x 89mm

SE1612 -AIM7 MT

7" Rectangle Sound Enclosure without Extension Wing Clips

Order# ASM81700



- Fits: All MT6 6" Whole House Rectangle
- Fire Rated According to UL Standard ASTM E119
- Dimensions: (H x W x D) 16" x 12" x 31/2" (Not Including Front Mounting Flange) 406mm x 305mm x 89mm

SE1612 -MT₆

6" Rectangle Sound Enclosure with Extension Wing Clips

Order# ASM90601

• NOTE: Extension Wings Sold Separately



• Fits All AIM LCR5

- Fire Rated According to UL Standard ASTM E119
- Dimensions: (H x W x D) 14 3/8" x 12" x 3 1/2" (Not Including Front Mounting Flange) 365mm x 305mm x 89mm

SE1612 -AIM LCR5 Rectangle Sound

Enclosure without Extension Wing Clips

Order# ASM84600



• Fits All AIM LCR3

- Fire Rated According to UL Standard ASTM E119
- Dimensions: (H x W x D) 14 3/8" x 12" x 3 1/2" (Not Including Front Mounting Flange) 365mm x 305mm x 89mm



Rectangle Sound Enclosure without Extension Wing Clips

Order# ASM74300



• For Use with New Construction Installations

- Enhanced Performance and Look
- Fully Optimized System (Profile Cinema Sub 10, AccuTuneBox 10, & Bass Power 250)

AccuTune Box 10

Subwoofer Cabinet Order# ASM67102

- Dimensions: (H x W x D) 42 3/4" x 14 3/8" x 3 1/4" 1086mm x 365mm x 83mm
- Cut Out Dimensions for Baffle: (H x W) 12 1/8" x 12 1/8" (308mm x 308mm)



• 70.7 Volt Line Transformer for Commercial

- Primary Terminations: 6" Long, Color-Coded, Pre-Stripped Wires
- Secondary Terminations: 6" Long, Color-Coded, Pre-Stripped Wires
- Frequency Response: 40Hz - 15kHz

Transformer

Speaker Transformer Order# TRN762

- Impedance: 8 Ohm or 4 Ohm
- Insertion Loss: 0.6dB
- Power Rating: 50 Watts
- Tap Settings: 10, 20 or 30 Watts

Construction Brackets and Extensions



	Accessory Type	Compatible Products	Order #
	AIM Cinema Series InstaLLock	Profile AIM Cinema Series Speakers ONLY	BKT71500E
	AIM LCR5 Series InstaLLock Construction Brackets	Profile AIM LCR5 Series Speakers ONLY	BKT84600E
	AIM LCR3 Series InstalLock Construction Brackets	Profile AIM LCR3 Series Speakers ONLY	BKT74300E
	6" Rectangle Series InstaLLock Construction Brackets	MT6, WH6.2RT, WH6.1RT, WH6.0RT	BKT90601E
	7" Rectangle AIM7 MT Series InstaLLock Construction Brackets	AIM7 MT	BKT81700E
In-Wall	8" Round Series InstaLLock New Construction Brackets	AIM8 Series 2, Profile AIM8, AIM8, Profile AIM Wide, Profile CRS8, CRS8, 8.2BAS	BKT90681E
	6" Round Series InstaLLock New Construction Brackets	AIM7 Series 2, Profile AIM7, AIM7, Profile CRS6, CRS6, Profile Ultra Slim, WH6.1R, WH6.0R	BKT90611E
	Height Speaker InstaLLock Construction Bracket	ATX100	BKTATX100
	AIM LCR5 Series 2 InstalLock Construction Bracket	AIM2LCR55 and AIM2LCR52	BKTAIM2LCR5
	ATS500 and ATS200 Systems InstaLLock Construction Bracket	AIM LCR5 Series 2 speakers installed with ATX100	BKTATXAIM2LCR5
	Profile AIM LCR5 Atmos System InstaLLock Construction Bracket	Profile AIM LCR5 speakers installed with ATX100	BKTPROAIMLCR5
In-Ceiling	5" Round Series InstaLLock New Construction Brackets	AIM5 Series 2, AIM5, 5.2R	BKT90521E
	8" Round Series Wing for InstaLLock New Construction Brackets	AIM8 Series 2, Profile AIM8, AIM8, Profile AIM Wide, Profile CRS8, CRS8, 8.2BAS	WNG90224
	6" Round Series Wing for InstaLLock New Construction Brackets	AIM7 Series 2, Profile AIM7, AIM7, Profile CRS6, CRS6, Profile Ultra Slim, WH6.1R, WH6.0R	WNG90222

Cover Plates


*4 Pair Minimum Order



	Accessory Type	Compatible Products	Order #
In-Ceiling	Cover Plate: 8" Round Series	AIM8 Series 2, AIM8 Profile AIM Wide, Profile CRS8, 8.2BAS	ASM90208E
	Cover Plate: 6" Round Series	AIM7 Series 2, AIM7, Profile CRS6, CRS7, Profile Ultra Slim, WH6.1R	ASM90216E
	Cover Plate: 5" Round Series	AIM5 Series 2, Profile AIM5, 5.2R, WH5.2R	ASM90205E
In-Wall	Cover Plate: 6" Rectangle Series	MT6, WH6.1RT, WH6.0RT	ASM90206E
	Cover Plate: 7" AIM7 MT Series	Profile AIM7 MT, AIM7 Series 2	ASM81702E

Profile Square Grilles

To match lighting, vents, or a pre-existing fixture, a square grille may be visually more appealing than a round grille. In this case, any of our round Profile speaker grilles can easily be interchanged with our new square grille.



Special Note: Order # is for standard white color. To order "classic white" omit the "-2" at the end of order #.

Accessory Type	Compatible Products	Order #
8" Profile Square Grille	AIM8 Series 2, Profile CRS8, Profile AIM8 Series	GRL66868E-2
7" Profile Square Grille	AIM7 Series 2, Profile CRS6, Profile AIM7	GRL66827-2
5" Profile Square Grille	AIM5 Series 2, Profile AIM5	GRL66825E-2
3" Profile Square Grille	Profile CRS3	GRL66863E-2

Profile Replacement Grilles

Special Note: Order # is for standard white color. To order "classic white," omit the "-2" at the end of order #



	Accessory Type	Compatible Products	Order #
	8" Grille	Profile AIM8 FIVE, Profile AIM8 THREE	GRL58003-2
	8" Grille	AIM8 Series 2, Profile AIM8 TWO, Profile AIM8 ONE	GRL58001-2
In-Ceiling	8" Grille	Profile CRS8	GRL56800-2
n-C	7" Grille	AIM7 Series 2, Profile AIM7	GRL57000-2
	6" Grille	Profile CRS6	GRL56600-2
	5" Grille	AIM5 Series 2, Profile AIM5	GRL55000-2
	LCR Grille	Profile AIM LCR	GRL54600-2
in-Wall	LCR3 Grille	Profile AIM LCR3	GRL54300-2
	Cinema Grille	Profile AIM Cinema	GRL59100-2
	7" Grille	Profile AIM7 MT	GRL57703-2

Aluminum Replacement Grilles

Special Note: Order # is for classic white color. To order "standard/bright white," add "-2" to the end of order stock #.

Accessory Type	Compatible Products	Order #
8" Speaker Aluminum Grille	CRS8 One THREE	GRL86800
7" Speaker Aluminum Grille	AIM7 Five TWO, AIM7 DT	GRL82700
6 1/2" Speaker Aluminum Grille	CRS6 Zero, WH6.1R	GRL90602
6 1/2" Speaker Aluminum Grille	MT6, WH6.1RT, WH6.0RT	GRL87600-2
OE Replacement Aluminum Grille	OE5 ONE	GRL80510: White
OE Replacement Aluminum Grille	OE5 ONE	GRL80515: Black
OE Replacement Aluminum Grille	OE6 THREE & ONE	GRL80610: White
OE Replacement Aluminum Grille	OE6 THREE & ONE	GRL80615: Black
OE Replacement Aluminum Grille	OE8 THREE	GRL80810: White
OE Replacement Aluminum Grille	OE8 THREE	GRL80815: Black
OE Replacement Aluminum Grille	OE6 DT	GRL80600: White
OE Replacement Aluminum Grille	OE6 DT	GRL80605: Black

1800 South McDowell Blvd. Petaluma, CA 94954 • 800-472-5555 www.speakercraft.com

© 2016 Core Brands, LLC. all rights reserved.

DuPont[™] and Kevlar® are trademarks or registered trademarks of E.I. du Pont de Nemours and Company. Dolby and Dolby Atmos are registered trademarks of Dolby Laboratories.

Rev-C - 5/2017

2017 EDITION

