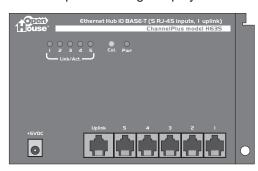
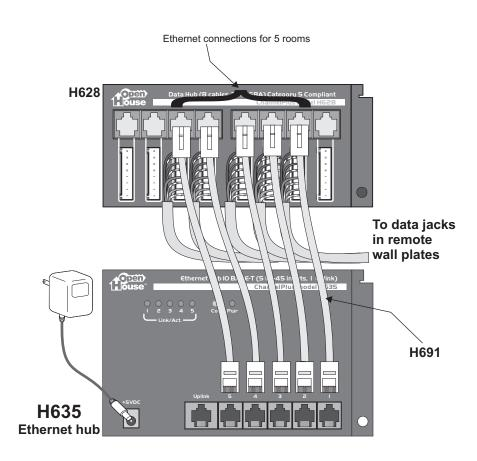
ChannelPlus Ethernet Hub

The H635 10Base-T ethernet hub creates a home network between up to five computers. "Plug and play" installation is easy when using the H628 data



hub. The H635 is fully IEEE802.3 10Base-T compliant and has activity LEDs for network status and diagnosis. The H635 has an "uplink" port to expand the network using additional H635 units for systems with more than five devices.

Typical Installation



Wiring the H635 Hub

- Use only Category 5 unshielded twisted-pair cable.
- When connecting to an H628 or a network device directly, use straight through RJ-45 cables.
- Each run to a network device should be less than 100 meters (328 feet).

LED Indicators

- PWR indicates that the unit is powered and should be operating normally. If the PWR light is not on, check to make sure the outlet is on and the power supply is connected properly.
- LINK/ACT lights are on when a network device is detected and operating normally. Each of the five ports has its own LINK/ACT light.
- COL indicates that a network collision has occurred. Although some amount of collision usually occurs, too many collisions may indicate a problem such as a faulty cable connection.

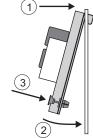
Specifications: typical @ 25°C ± 5°C

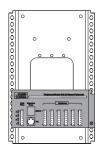
H635

Compliance	IEEE 802.3	10Base-T
Network Interface	RJ-45 ports	5
	RJ-45 uplink	1
Max cable length	CAT-5 (UTP)	100 meters (328 feet)
LED Indicators	each unit	PWR, COL
	each port	LINK/ACT
Environmental	operating temperature	0°C to 50°C
Power supply	model number	350-087
	output current	800mA maximum
	output voltage	5 VDC ± 5% regulated
	input power	105-125 VAC

OpenHousetm modules attach from the top

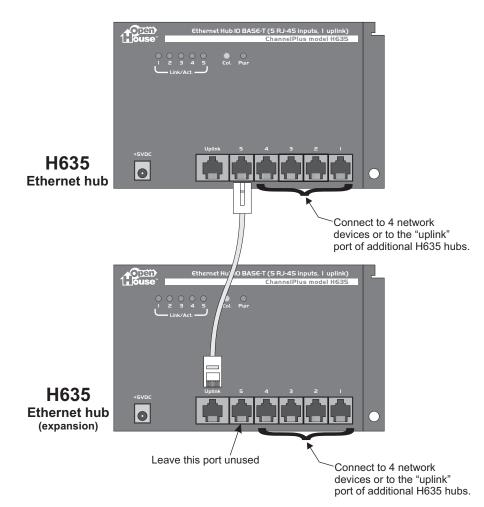
- 1) Hook from the top
- 2) Swing into place3) Push button to lock





Expanding the Network

Use one of the ports on the first H635 and connect to the expansion H635 using its "uplink" port. See below for special instructions.



Using more than one hub

- Use only Category 5 unshielded twisted-pair cable.
- When connecting two hubs, use only a straight through RJ-45 Category 5 cable.
- The cable length between two hubs cannot exceed 100 meters (328 feet)
- Additional hubs may be used as long as the path between any two network devices does not exceed four hubs and five cables.
- When using the uplink port on an H635, you cannot connect a network device to port 5.
- All hubs used must be powered.

DECLARATION OF CONFORMITY

THIS DEVICE COMPLIES WITH PART 15 OF THE FCC RULES. OPERATION IS SUBJECT TO THE FOLLOWING TWO CONDITIONS: (1) THIS DEVICE MAY NOT CAUSE HARMFUL INTERFERENCE, AND (2) THIS DEVICE MUST ACCEPT ANY INTERFERENCE RECEIVED, INCLUDING INTERFERENCE THAT MAY CAUSE UNDESIRED OPERATION.

This equipment has been tested and found to comply with the limits for a Class B digital device, pursuant to Part 15 of the FCC Rules. These limits are designed to provide reasonable protection against harmful interference in a residential installation. This equipment generates, uses, and can radiate radio frequency energy and, if not installed and used according to the instructions, may cause harmful interference to radio communications. However, there is no guarantee that interference will not occur in a particular installation. If this equipment does cause harmful interference to radio or television reception, which if found by turning the equipment off and on, the user is encouraged to try to correct the interference by one or more of the following measures:

- -Reorient or relocate the receiving antenna
- -Increase the separation between the equipment and receiver.
- -Connect the equipment to an outlet other than the receiver's outlet.
 -Consult a dealer or an experienced radio/TV technician for assistance.

Typical room - phone, TV, ethernet, satellite receiver. AV modulators, hi-speed data Home office - phone, TV, ethernet, satellite receiver, cable modem, hi-speed data

Media center - phone, TV, ethernet, satellite receiver, AV modulators

Home office - phone, TV, ethernet, cable modem

Best ...

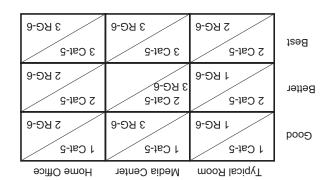
Typical room - phone, TV, ethernet sat Media center - phone, TV ethernet sat

Media center - phone, Satellite receiver, Av modulator Home office - phone, TV, cable modem Better ...

Good ...

Typical room - phone, TV

Media center - phone, satellite receiver, AV modulators



 $\ensuremath{\mathsf{VCR}}$ or a satellite receiver.) We recommend the following pre-wire schemes . Run these wires from the service center to the rooms indicated.

The cables in an OpenHouse run from the various rooms of the house directly to the service center location. (This is known as 'home run' wiring.) Two types of wire are used for communication and entertainment: Cat-5, 4-UTP (4 Unshielded Twisted Pairs) wire handles data or 1 to 4 telephone lines. RG-6 coax handles television (antenna or cable), satellite dish, cable modem, or AV modulator signals. (An AV modulator creates new TV channels for front door camera, DVD player, a modulator creates new TV channels for front door camera, DVD player, a

Wiring a house for OpenHouse





3001 Enterprise Street, Brea, CA 92821-6213, U.S.A. 714-996-4100 * 800-999-5225 * FAX 714-996-4900 * www.openhousesystems.com

Warranty

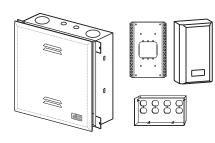
Multiplex Technology, Inc. warrants this product to be free from defects in materials and workmanship for a period of one year from the date of purchase or MTI will repair, or at its option, replace the defective product. To obtain warranty service, call MTI for a return material authorization (RMA) number and return the product prepaid to Multiplex Technology, Inc., 3001 Enterprise Street, Brea, CA 92821, Attention: Customer Service. Please put the RMA number on the outside of the carton.

Any implied warranty arising from the sale of the product including implied warranties of merchantability and fitness for purpose are limited to the warranty stated above. MTI shall not be responsible for losses or damages or expenses, whether direct, consequential or incidental arising from the use of or the inability to use this product. Some states do not allow limitations on how long the implied warranty lasts or the exclusion or limitation or incidental or consequential damages, so the above limitations and exclusions may not apply to you. This warranty gives you specific legal rights, and you may have other rights which may vary from state to state.



Compatible

OpenHouse Enclosures, Modules, Accessories & Wall Plates

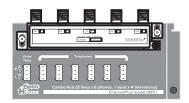


Service center enclosures

A full line of OpenHouse compatible enclosures, from simple, inexpensive mounting plates to high capacity in-wall cabinets. AC outlets can be mounted inside the cabinets using a UL listed accessory.

Starter systems

RF splitters and telephone punch downs. When it is time to upgrade, just snap this module out and replace with one of more of the more sophisticated units.



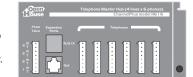
| State Hate (State) | The SSS(A) Cappaign | State Hate (State) | The S

Data hubs

Termination blocks for the CAT-5 cables, Ethernet hubs. Bring the Internet to any room in the home. Or create a home data network.

Telephone hubs

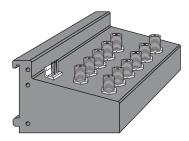
Connections for 1-4 phone lines to every room. Starter hub adds RJ-31X jack for security system dialer.





Wall plates

Wall plate systems for all rooms. The typical room gets TV and telephone. The Home office wall plate adds data ports. The media center wall plate adds satellite feeds.

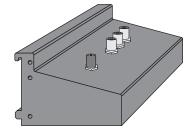


Coax panels

Distribute antenna or cable TV to every room of the house. Some models include bi-directional amplifiers for interactive cable systems. Some models include modulator inputs and IR engines.



Create a new TV channel for a front door camera. Some models feature Cat-5 input connections.



word 1445 quant depart residence

AV modulators (for media center)

Create new TV channels for DVD, VCR, or a satellite receiver. These modulators sit in the media center. Some offer true MTS stereo.



Control video devices from any room.



New Open House products are added all the time.
Visit our website to learn more:
www.openhousesystems.com