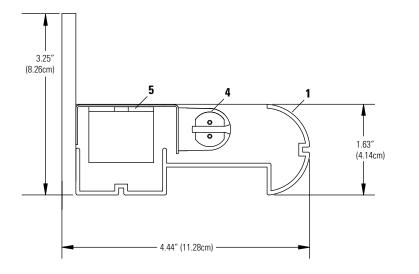
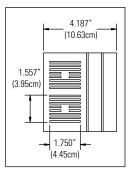
Page 1 of 2

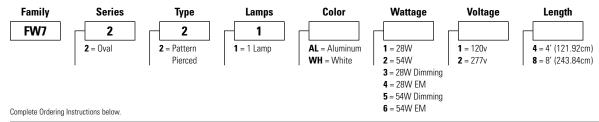
F7200 Series 1-Light T5 Pierced Wall Mount





6. Shielding Pattern

Ordering Information



Features for Wall Modules

- Housing: Single piece of high purity extruded aluminum, a portion from recycled material.
- 2. Housing End: Die-cast aluminum, welded in place.
- 3. End cap: Die-cast aluminum. Encloses the end of the run.
- Lamps: F28T5 or F54T5HO as specified. By others. Installed from the ceiling side of the luminaire.
- Ballast: Electronic. Meets ANSI starting, end-of-life protection and sound rating specifications. Low THD.
- Shielding: Perforated square-in-square pattern pierced in extruded housing, regressed and backed by 0.20" (0.51cm) opal acrylic.

Electrical

Connections: Pre-wired with 18 gauge wires and polarized cannon plug connectors for simultaneous

mechanical/electrical connection.

Emergency Battery Pack: 90 minute operation, 700 lumens for 54W and 520 lumens for 28W.

Dimming: Advance Mark X standard (no additional wires required); use compatible dimmer. Dimming ballasts using additional control wires (eg Lutron Hi-Lume or ECO-10, Osram) can be used; consult factory and use X4 or X5 power feeds with additional leads, as appropriate. Ballast not to exceed 1.25" (3.18cm) wide by 1.20" (3.05cm) high.

iGEN: F7000 accepts iGEN (DALI) with supplemental 2-wire control technology. Use with X5 power feed.

Power Tray: Code-gauge, die-formed steel, pre-paint white enamel finish; secured by quarter-turn fasteners

for easy access to wiring. Holds ballasts, sockets, and wiring. Accepts ballasts up to 1.25" (3.18cm) wide by 1.20" (3.05cm) high.

Factory installed ballast disconnect allows the ballast to be disconnected from and reconnected to incoming power under load without turning the entire circuit off.

Finish

Powder-coated, baked enamel, white or aluminum, as specified.

Ordering Instructions for Wall Modules Individual Fixtures:

- 1. Order one MODULE.
- Order one END SET.

Continuous Rows:

- 1. Order the appropriate number of MODULES for the complete run.
- 2. Order one END SET.

Job Information	Type:
Job Name:	
Cat. No.:	
1.5(5)	
Lamp(s):	
Notes:	

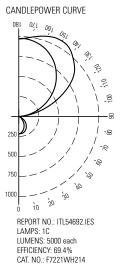
631 Airport Road, Fall River, MA 02720 • (508) 679-8131 • Fax (508) 674-4710 We reserve the right to change details of design, materials and finish. www.lightolier.com © 2008 Philips Group • E0808



Page 2 of 2

F7200 Series 1-Light T5 Pierced Wall Mount

Performance



CANDLEPOWER					
ZONE DEG.	0	22	45	67	90
DEG.	(CANDE	LAS		
0 5 15 25 35 45 45 65 75 85 99 115 125 145 175 175 175 180	217 216 211 193 164 127 84 39 12 4 4 4 55 279 560 822 972 1073 1085 1039 983 971	217 217 209 189 155 116 76 36 1287 567 815 960 1054 1054 1059 1059 982 971	217 218 200 173 136 94 51 27 12 5 2 61 303 571 769 915 990 1011 1003 983 971	217 216 195 164 126 81 45 28 15 5 1 78 315 519 679 793 876 935 977 971	217 213 187 153 112 64 40 25 12 1 0 38 184 355 519 663 788 881 943 975

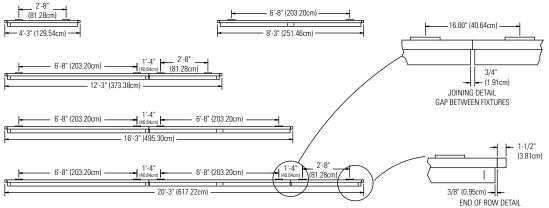
COEFFICIENTS OF UTILIZATION % EFFECTIVE CEILING CAVITY REFLECTANCE

	80%		70%		50%				
		WALL REFLECTANCE							
	50	30	10	50	30	10	50	30	10
ROOM CAVITY RATIO 10 10 10 10 10 10 10 10 10 10 10 10 10	68 60 52 46 41 36 32 29 26 24	68 57 48 41 35 30 27 24 21 19 17	68 55 45 37 31 27 23 20 17 15	60 52 46 40 35 31 29 26 23 21	60 50 43 36 31 28 24 21 19 17	60 48 40 33 29 24 21 18 15 14	43 38 33 29 26 23 21 19 17 15	43 36 31 27 24 20 18 16 14 12	43 35 29 25 21 18 16 13 12 10

20% FLOOR CAVITY REFLECTANCE

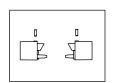
DISTRIBUTION			
Zone	Lumens	% Lamp	%Luminaire
0 - 90	382	7.6	11.0
90 - 180	3099	61.8	89.0
0 - 180	3481	69.4	100.0

Fixture Lengths & Mounting Reflected (Plan View)



Recommended mounting is a single gang outlet box rotated 90 degrees at the feed point. Remaining mounting points could be outlet boxes as well, or a couple of holes per mounting point spaced 3-1/4" (8.26cm) at 1-3/4" (4.45cm) above the bottom of fixture.

Mounting Accessories



Wall Mount End Set FW7EWH = White FW7EAL = Aluminum

Job Information Type:

631 Airport Road, Fall River, MA 02720 • (508) 679-8131 • Fax (508) 674-4710 We reserve the right to change details of design, materials and finish. www.lightolier.com © 2008 Philips Group • E0808

