64" Acrylic Shower



Hamilton

ADA / ANSI Roll-In Showers ONE-PIECE DOMED ACRYLIC

IIT AND ACCESSORIES.
List: \$3219
-SEAT, PRESSURE
EACH OF SEATED USER),
S INSTALLATION &
List: \$2600

PKG TWU-ADA/ANSI: A 0430 IB		LIST: \$2000
.75" NO RECESS BF THRESHOLD	MUDSET	
Handed by CENTER DRAIN	WHITE PREMIUM CAST ACRYLIC	
	SHOWER KIT NOT INCLUDED IN PKG2	
U-BAR 33" X 60" X 33" X 1.5"	' SMOOTH SS RADIUS W/ CENTER FLANG	E
ROD 1" OD 20 GAUGE SS GR	ROMMET STYLE	
FOR ADA/ANSI COMPLIANCE LESS SEAT: INSTA	ILLED ACCESSORIES MUST INCLUDE: U-BAR,	PRESSURE BALANCING
MIXING VALVE, HAND HELD SHOWER WITH SLI	DE BAR (SIDE OR BACK WALL), VACIJUM BE	REAKER AND 60" HOSE.

FOR ADA/ANSI CO	OMPLIANCE LESS SEAT: INSTALLED ACCESSORIES MUST INCLUDE: U-BAR, PRE	ESSURE BALANCING
MIXING VALVE, HA	AND HELD SHOWER WITH SLIDE BAR (SIDE OR BACK WALL), VACUUM BREAK	(ER AND 60" HOSE.
	ORIES INSTALLED PER ADA/ANSI & PRAXIS INSTALLATION & WARRANTY G	UIDELINES.
BUILD TO	ORDER BASE PLUS ACCESSORIES	
BASE UNIT 1:	A 6436 I	List: \$2185
	THRESHOLD HEIGHT MUDSET	
Handed b	y CENTER DRAIN OR SEAT L/R	
Reinforce	for Standard Accessories	
BASE UNIT OP	TIONAL ACCESSORIES	List:
FINISHES		
) FINISH- PREMIUM CAST ACRYLIC: WHITE, BONE, BISCUIT	\$0
GRAB BARS		
L-BAR	37" x 33" x 1.5" SMOOTH SS RADIUS	\$216
L-BAR	37" x 33" x 1.25" SMOOTH WHITE RADIUS	\$335
U-BAR	33" X 60" X 33" X 1.5" SMOOTH SS RADIUS W/ CENTER FLANGE	\$399
INSIDE CURIA	IN LINE SEATS (REVISED ADA-ABA 2004)	6747
SEAT	32" X 21" FRAMELESS WHITE HDPE RAD FOLD UP	\$747
SEAT	32" X 21" FRAMELESS WHITE PADDED RAD FOLD UP	\$747
SEAT	32" X 21" FRAMELESS WOODGRAIN PHENOLIC RAD FOLD UP	\$747
SEAT SEAT	32" X 14.5" WHITE PADDED W/LEGS (BARIACTRIC)	\$1281
FACTORY MOD	VALVE DRILLING - SPECIFY HOLE SIZE	ĊE/
		\$56
MOD	INSTALL STANDARD SYMMONS VALVE PACKAGE	\$633
MOD	INSTALL HANS GROHE THERMOSTATIC VALVE PACKAGE (XLT)	\$501
MOD	INSTALL POWERS VALVE PACKAGE (XLT)	\$656
MOD	INSTALL 30" SLIDE BAR / HS KIT	\$411
MOD	.75" NO RECESS BF THRESHOLD	\$111
MOD	2" BF THRESHOLD	\$0
MOD	ARMORSHIELD P3 PROTECTION	\$149
CURTAIN ROD		
ROD	1" OD 20 GAUGE SS GROMMET STYLE	\$71
ROD	1" OD 20 GAUGE WHITE GROMMET STYLE	\$138
	ED ACCESSORIES	6100
LOOSE	CURTAIN PREMIUM 66" X 72" WHITE NYLON WTD	\$180
LOOSE	CURTAIN HEAVY DUTY 66" X 72" WHITE VINYL WTD	\$119
ADDITIONAL ACC	ESSORIES AND SERVICES MAY BE AVAILABLE UPON REQUEST	

A 6436 IBS

PHOTOGRAPH AT LEFT
ILLUSTRATES PACKAGE ONE
(HANDED BY SEAT LEFT)

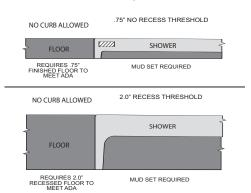
Premium Cast Acrylic

Five Year Warranty

Primary Applications:

- Healthcare
- College Dormitory
- Hospitality
- Schools

ADA Roll-In Threshold Requirements:



	00 /05 /07
701A	rev. 09/25/07
A 6436 I	
OD: 64.5" x 36.25" x 82.75"	
ID: 60" x 36" CENTER POINT	
WEIGHT: 255	
LOAD FACTOR: 2	
HANDED BY: CENTER DRAIN OR SI	EAT L/R

Special Notes: This unit complies with ANSI Z124.2, ICC/ ANSI A117.1, UPC, HUD, ASTM F462, ASTM E84, ADA, ABA, SBCCI, NAHB. Warranty: Gelcoat models have a 3 year limited warranty. Acrylic models have a 5 year limited warranty. Pumps, parts, and accessories 1 year limited warranty. For further details please refer to the complete warranty section.

Due to the nature of the materials, dimensions may vary +/- 1/2".

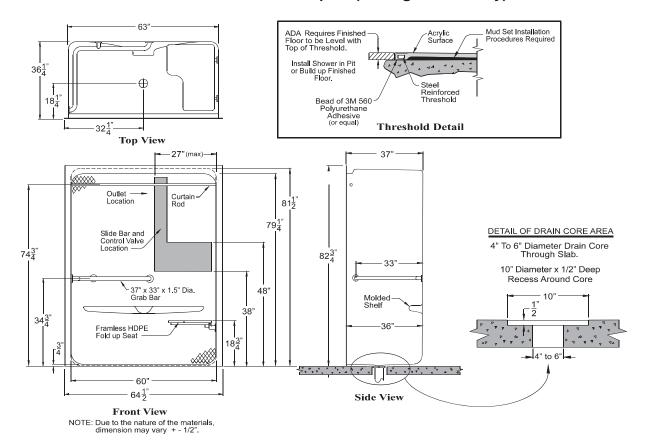
DRAWING REQUEST MUST BE MADE FOR PACKAGE 2 DRAWING AND BULIT TO ORDER UNITS.



Hamilton Bathware/Praxis Companies, LLC.

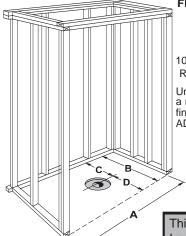
PACKAGE ONE - ADA/ANSI A 6436 IBS

No modifications accepted (Packaged units only)



ADA COMPLIANCE REQUIREMENTS

For ADA compliance with seat: Installed accessories must include: L-shaped fold up seat, horizontal L-grab bar, pressure balancing mixing valve, hand held shower with slide bar (on back wall within reach of seated user), vacuum breaker and 60" hose. Unit and accessories must be installed per ADA and Praxis guidelines.



FRAMING DIMENSIONS

Α	В	С	D
$64\frac{3}{4}$	37"	18"	18 <u>1</u> "

10" Diameter x 1/2" Deep Recess Around Drain Core

Unit must be installed into a recessed pit -or- build up finished floor to comply with ADA threshold guidelines.

STANDARD FEATURES

- Durable cast acrylic finishLow threshold entry
- Molded accessory shelf
- Integral dome
- HDPE fold up seat
- Stainless steel grab bar
- · Stainless steel curtain rod

ANSI Z124.2

STANDARD CODES

- ANSI 2124
- ASTM F463
- ASTM E84
- SBCCI
- NAHB
- UPC

ADA CODES

- ICC/ANSI A117.1
- HUD/ADA
- UFAS

(when fully equipped)

Unit configured with standard features, pressure balanced control valve and hand held shower package.

Confirm any requested loose accessories desired by circling the items on page one. Submittal drawing required for Prepackaged model. **NO MODIFICATIONS ACCEPTED.**

All built to order model configurations and submittal drawings must be ordered.

UPC/SKU NUMBERS Left Hand Valve: _____ Right Hand Valve:_____

This model included in the **PRAXIS QUALITY INSTALLATION ASSURANCE PROGRAM.**Important installation procedures **MUST** be followed for the fixture to be granted a warranty.

ATTENTION PLUMBING CONTRACTOR!!! THIS ORDER WILL NOT BE PROCESSED UNLESS THIS DOCUMENT IS SIGNED, DATED AND A CONTACT PHONE NUMBER OF THE PLUMBING CONTRACTOR IS PROVIDED. FOR ORDERS OF FOUR OR MORE UNITS, PARTICIPATION IN THE PRAXIS QUALITY INSTALLATION ASSURANCE PROGRAM IS MANDATORY FOR ACTIVATION OF PRODUCT WARRANTY.

Signed: CONTRACTOR Date: Contact Phone Number: CONTRACTOR

64" Acrylic Shower



Hamilton

TAS Roll-In Showers ONE-PIECE DOMED ACRYLIC

701B- NO MODIFICATIONS TO PACKAGES. FOR BUILT TO ORDER UNIT, SELECT BASE UNIT AND ACCESSORIES.
PKG ONE-TAS: A 6436 IBS TAS List: \$3219
.75" NO RECESS BF THRESHOLD MUDSET
Handed by SEAT L/R WHITE PREMIUM CAST ACRYLIC
Factory Installed Accessories (VALVE/SHOWER KIT NOT INCLUDED IN PKG1)
L-BAR 37" x 33" x 1.5" SMOOTH SS RADIUS
SEAT 34.5" X 21" FRAMELESS WHITE HDPE RAD FOLD UP
ROD 1" OD 20 GAUGE SS GROMMET STYLE
FOR TAS COMPLIANCE WITH SEAT: INSTALLED ACCESSORIES MUST INCLUDE: L-BAR, 34.5" L-SEAT,
PRESSURE BALANCING MIXING VALVE, HAND HELD SHOWER WITH SLIDE BAR (BACK WALL, WITH IN
REACH OF SEATED USER), VACUUM BREAKER & 60" HOSE. UNIT & ACCESSORIES INSTALLED PER TAS
& PRAXIS INSTALLATION & WARRANTY GUIDELINES.
BUILD TO ORDER BASE PLUS ACCESSORIES

	ATION & WARRANTT GUIDELINES.	
BUILD TO	ORDER BASE PLUS ACCESSORIES	
BASE UNIT 1:	A 6436 I TAS	List: \$2185
	RESHOLD HEIGHT MUDSET	
	SEAT L/R OR CENTER	
	for Standard Accessories	
BASE UNIT OP	FIONAL ACCESSORIES	List:
FINISHES		
	FINISH- PREMIUM CAST ACRYLIC: WHITE, BONE, BISCUIT	\$0
GRAB BARS		
L-BAR	37" x 33" x 1.5" SMOOTH SS RADIUS	\$216
L-BAR	37" x 33" x 1.25" SMOOTH WHITE RADIUS	\$335
FULL DEPTH OI	F STALL SEATS (ADAAG 1991-2002)	
SEAT	34.5" X 21" FRAMELESS WHITE HDPE RAD FOLD UP	\$747
SEAT	34.5" X 21" FRAMELESS WHITE PADDED RAD FOLD UP	\$747
SEAT	34.5" X 21" FRAMELESS WOODGRAIN PHENOLIC RAD FOLD UP	\$747
FACTORY MOD		
MOD	VALVE DRILLING - SPECIFY HOLE SIZE	\$56
MOD	INSTALL STANDARD SYMMONS VALVE PACKAGE	\$633
MOD	INSTALL HANS GROHE THERMOSTATIC VALVE PACKAGE (XLT)	\$501
MOD	INSTALL POWERS VALVE PACKAGE (XLT)	\$656
MOD	INSTALL 30" SLIDE BAR / HS KIT	\$411
MOD	2" BF THRESHOLD	\$0
MOD	.75" NO RECESS BF THRESHOLD	\$111
MOD	ARMORSHIELD P3 PROTECTION	\$149
CURTAIN RODS		
ROD	1" OD 20 GAUGE SS GROMMET STYLE	\$71
ROD	1" OD 20 GAUGE WHITE GROMMET STYLE	\$138
	D ACCESSORIES	
LOOSE	CURTAIN PREMIUM 66" X 72" WHITE NYLON WTD	\$180
LOOSE	CURTAIN HEAVY DUTY 66" X 72" WHITE VINYL WTD	\$119
ADDITIONAL ACC	SSORIES AND SERVICES MAY BE AVAILABLE UPON REQUEST	

Special Notes: This unit complies with TAS, ANSI Z124.2, ICC/ANSI A117.1, UPC, HUD, ASTM F462, ASTM E84, ADA, ABA, BOCA, SBCCI, NAHB.

Warranty: Gelcoat models have a 3 year limited warranty. Acrylic models have a 5 year limited warranty. Pumps, parts, and accessories 1 year limited warranty. For further details please refer to the complete warranty section.

Due to the nature of the materials, dimensions may vary +/- 1/2".

DRAWING REQUEST MUST BE MADE FOR PACKAGE 2 DRAWING AND BULIT TO ORDER UNITS.



A 6436 IBS TAS

PHOTOGRAPH AT LEFT
ILLUSTRATES PACKAGE ONE
(HANDED BY SEAT LEFT)

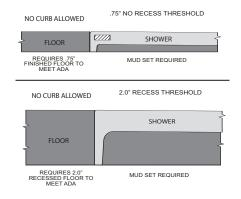
Premium Cast Acrylic

Five Year Warranty

Primary Applications:

- Healthcare
- College Dormitory
- Hospitality
- Schools

TAS Roll-In Shower Threshold Requirements:



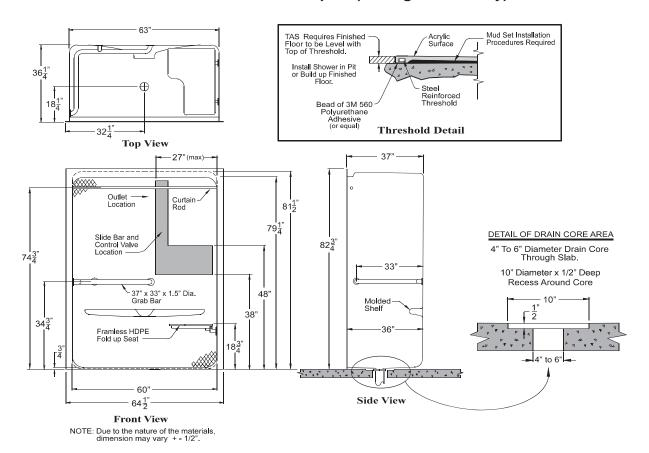
701B	rev. 09/25/07
A 6436 I TAS	
OD: 64.5" x 36.25" x 82.75"	
ID: 60" x 36" CENTER POINT	
WEIGHT: 255	
LOAD FACTOR: 2	
HANDED BY: SEAT L/R OR CENTER	



Hamilton Bathware/Praxis Companies, LLC.

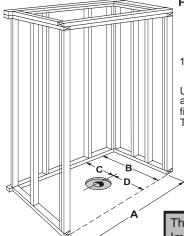
PACKAGE ONE - TAS A 6436 IBS TAS

No modifications accepted (Packaged units only)



TAS COMPLIANCE REQUIREMENTS

For TAS compliance with seat: Installed accessories must include: L-shaped fold up seat, horizontal L-grab bar, pressure balancing mixing valve, hand held shower with slide bar (on back wall within reach of seated user), vacuum breaker and 60" hose. Unit and accessories must be installed per TAS and Praxis guidelines.



FRAMING DIMENSIONS

Α	В	С	D
$64\frac{3}{4}$	37"	18"	18 <u>1</u> "

10" Diameter x 1/2" Deep Recess Around Drain Core

Unit must be installed into a recessed pit -or- build up finished floor to comply with TAS threshold guidelines.

STANDARD FEATURES

- Durable cast acrylic finish
- · Low threshold entry
- Molded accessory shelf
- Integral dome
- HDPE fold up seat
- Stainless steel grab bars
- Stainless steel curtain rod

STANDARD CODES

- ANSI Z124.2
- ASTM F463
- ASTM E84
- SBCCI
- NAHB
- UPC

TEXAS ACCESSIBILLITY STANDARD CODE

- TAS
- ICC/ANSI A117.1
- HUD/ADA
- UFAS

(when fully equipped)

Unit configured with standard features, pressure balanced control valve and hand held shower package.

Confirm any requested loose accessories desired by circling the items on page one. Submittal drawing required for Prepackaged model. **NO MODIFICATIONS ACCEPTED.**

All built to order model configurations and submittal drawings must be ordered.

UPC/SKU NUMBERS Left Hand Valve: Right Hand Valve:

This model included in the **PRAXIS QUALITY INSTALLATION ASSURANCE PROGRAM.**Important installation procedures **MUST** be followed for the fixture to be granted a warranty.

ATTENTION PLUMBING CONTRACTOR!!! THIS ORDER WILL NOT BE PROCESSED UNLESS THIS DOCUMENT IS SIGNED, DATED AND A CONTACT PHONE NUMBER OF THE PLUMBING CONTRACTOR IS PROVIDED. FOR ORDERS OF FOUR OR MORE UNITS, PARTICIPATION IN THE PRAXIS QUALITY INSTALLATION ASSURANCE PROGRAM IS MANDATORY FOR ACTIVATION OF PRODUCT WARRANTY.

Signed: CONTRACTOR Date: Contact Phone Number: CONTRACTOR

64" Acrylic Shower



Hamilton

MAS Roll-In Showers ONE-PIECE DOMED ACRYLIC

701C- NO	MODIFICATIONS TO PACKAGES. FOR BUILT TO ORDER UNIT, SELE	
	NS: A 6436 IBS MAS	List: \$3243
	RECESS BF THRESHOLD MUDSET	
Handed	by Seat L/R WHITE PREMIUM CAST ACR	
	nstalled Accessories (VALVE/SHOWER KIT NOT INCLUDED	O IN PKG1)
L-BAR	37" x 33" x 1.25" PEENED SS RADIUS	
SEAT)
ROD	1" OD 20 GAUGE SS GROMMET STYLE	
FOR MAS COMP	LIANCE WITH SEAT: NO CURB ALLOWED, INSTALLED ACCESSI	ORIES MUST INCLUDE: PEENED OR
TEXTURED L-BAR	, PADDED L-SEAT, PRESSURE BALANCING MIXING VALVE, HA	AND HELD SHOWER WITH SLIDE BAR
(BACK WALL, W	TH IN REACH OF SEATED USER), VACUUM BREAKER AND 60	" HOSE. UNIT AND ACCESSORIES
	MAS & PRAXIS INSTALLATION & WARRANTY GUIDELINES.	
BUILD T		
	: A 6436 I MAS	List: \$2187
	THRESHOLD HEIGHT MUDSET	
	by SEAT L/R	
	ed for Standard Accessories	
	PTIONAL ACCESSORIES	List:
FINISHES		
	D FINISH- PREMIUM CAST ACRYLIC: WHITE, BONE, BISCU	JIT \$0
GRAB BARS		
L-BAR	37" x 33" x 1.25" PEENED SS RADIUS	\$237
L-BAR	37" x 33" x 1.25" TEXTURED WHITE RADIUS	\$342
INSIDE CURI	AIN LINE SEATS (REVISED ADA-ABA 2004)	
SEAT	32" X 21" FRAMELESS WHITE PADDED RAD FOLD UP	
SEAT	32" X 14.5" WHITE PADDED W/LEGS (Bariatrics)	\$1281
MOD MOD	DIFICATIONS VALVE DRILLING CRECIEV HOLE SIZE	\$56
	VALVE DRILLING - SPECIFY HOLE SIZE	777
MOD	INSTALL STANDARD SYMMONS VALVE PACKAGE	\$633
MOD	INSTALL HANS GROHE THERMOSTATIC VALVE PACKAG	
MOD	INSTALL POWERS VALVE PACKAGE (XLT)	\$656
MOD	INSTALL 30" SLIDE BAR / HS KIT	\$411
MOD	2" BF THRESHOLD	\$0
MOD	.75" NO RECESS BF THRESHOLD	\$111
1100		

Special Notes: This unit complies with MAS, ANSI Z124.2, NAHB, UPC, ASTM F462, ASTM E84.

CURTAIN PREMIUM 66" X 72" WHITE NYLON WTD

CURTAIN HEAVY DUTY 66" X 72" WHITE VINYL WTD

Warranty: Gelcoat models have a 3 year limited warranty. Acrylic models have a 5 year limited warranty. Pumps, parts, and accessories 1 year limited warranty. For further details please refer to the complete warranty section.

Due to the nature of the materials, dimensions may vary +/- 1/2".

ARMORSHIELD P3 PROTECTION

" OD 20 GAUGE SS GROMMET STYLE

ADDITIONAL ACCESSORIES AND SERVICES MAY BE AVAILABLE UPON REQUEST

1" OD 20 GAUGE WHITE GROMMET STYLE

MOD

CURTAIN RODS

ROD

ROD

LOOSE

LOOSE

FIELD INSTALLED ACCESSORIES

DRAWING REQUEST MUST BE MADE FOR PACKAGE 2 DRAWING AND BULIT TO ORDER UNITS.



A 6436 IBS MAS

PHOTOGRAPH AT LEFT
ILLUSTRATES PACKAGE ONE
(HANDED BY SEAT LEFT)

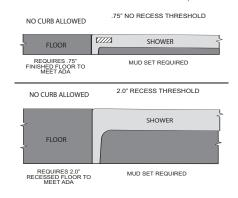
Premium Cast Acrylic

Five Year Warranty

Primary Applications:

- Healthcare
- College Dormitory
- Hospitality
- Schools

MAS Roll-In Shower Threshold Requirements:



701C	rev. 09/25/07
A 6436 I MAS	
OD: 64.5" x 36.25" x 82.75"	
ID: 60" x 36" CENTER POINT	
WEIGHT: 255	
LOAD FACTOR: 2	
HANDED BY: SEAT L/R	



Hamilton Bathware/Praxis Companies, LLC.

435 Industrial Road, Savannah • Tennessee 38372 • Customer Service: 800.326.5489 • Fax: 888.246.0466 • www.hamiltonbathware.com

\$149

\$71

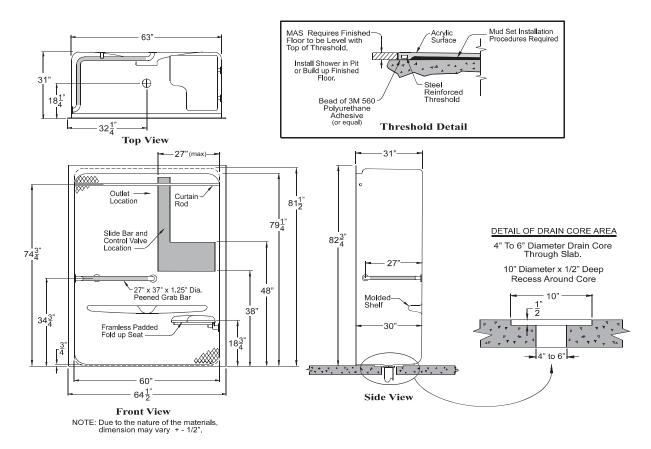
\$138

\$180

\$119

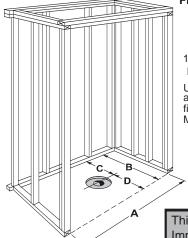
PACKAGE ONE - MAS A 6436 IBS MAS

No modifications accepted (Packaged units only)



MAS COMPLIANCE REQUIREMENTS

For MAS compliance with seat: Installed accessories must include: L-shaped padded fold up seat, horizontal L-grab bar, pressure balancing mixing valve, hand held shower with 30" slide bar (on back wall within reach of seated user), vacuum breaker and 60" hose. Unit and accessories must be installed per MAS and Praxis guidelines.



FRAMING DIMENSIONS

Α	В	C	D
$64\frac{3}{4}$	36 <u>1</u> "	18"	18 <u>1</u> "

10" Diameter x 1/2" Deep Recess Around Drain Core

Unit must be installed into a recessed pit -or- build up finished floor to comply with MAS threshold guidelines.

STANDARD FEATURES

- Durable cast acrylic finish
- Low threshold entry
- Molded accessory shelf
- Integral dome
- Padded fold up seat
- Stainless steel grab bar
- · Stainless steel curtain rod

RES STANDARD CODES

- ANSI Z124.2
- ASTM F463
- ASTM E84
- SBCCI
- NAHB
- UPC

MASSACHUSETTS ARCHITECTURAL ACCESS BOARD

• MAS

(when fully equipped)
Unit configured with standard
features, pressure balanced
control valve and hand held
shower package.

Confirm any requested loose accessories desired by circling the items on page one. Submittal drawing required for Prepackaged model. **NO MODIFICATIONS ACCEPTED.**

All built to order model configurations and submittal drawings must be ordered.

UPC/SKU NUMBERS Left Hand Valve: _____ Right Hand Valve:_____

This model included in the **PRAXIS QUALITY INSTALLATION ASSURANCE PROGRAM**. Important installation procedures **MUST** be followed for the fixture to be granted a warranty.

ATTENTION PLUMBING CONTRACTOR!!! THIS ORDER WILL NOT BE PROCESSED UNLESS THIS DOCUMENT IS SIGNED, DATED AND A CONTACT PHONE NUMBER OF THE PLUMBING CONTRACTOR IS PROVIDED. FOR ORDERS OF FOUR OR MORE UNITS, PARTICIPATION IN THE PRAXIS QUALITY INSTALLATION ASSURANCE PROGRAM IS MANDATORY FOR ACTIVATION OF PRODUCT WARRANTY.

Signed:	CONTRACTOR	Date:		Contact Phone Number:	CONTRACTOR
---------	------------	-------	--	-----------------------	------------

60" Acrylic Tub Shower



Hamilton

ADA Tub Showers ONE-PIECE DOMED ACRYLIC

GUIDELINES.

	ETTEGE DOMED A	0
ODIFICATIONS TO PACK	AGES. FOR BUILT TO ORDER U	NIT, SELECT BASE UNIT AND ACCESSORIES.
/ANSI/TAS: A 60	032 TS IBS	List: \$ 3016
l	SHIM	
stalled Accessories (VALVE/SHOWER KIT NOT IN	ICLUDED IN PKG1)
24" X 1.5" SMOO	TH SS	
24" X 1.5" SMOO	TH SS	
24" X 1.5" SMOO	TH SS	
24" X 1.5" SM00	TH SS	
24" X 1.5" SM00	TH SS	
1" OD 20 GAUGE	SS GROMMET STYLE	
27" X 15" WOOD	GRAIN PHENOLIC FOLD UP	
TAS COMPLIANCE: SEA	T AT HEAD END OF TUB SHA	LL BE PROVIDED AND PERMANENTLY AND
TED, INSTALLED ACCES	SSORIES MUST INCLUDE: 24'	VERTICAL GRAB BAR ON VALVE WALL, 24"
LVE WALL, TWO 24" (GRAB BARS ON BACK WALL,	12" MIN. GRAB BAR ON HEAD WALL,
ICING MIXING VALVE,	HAND HELD SHOWER WITH !	SLIDE BAR, VACUUM BREAKER AND 60"
	A/ANSI/TAS: A 60 y Valve Wall L/R stalled Accessories (24" X 1.5" SM00 24" X 1.5" SM00 24" X 1.5" SM00 24" X 1.5" SM00 1" OD 20 GAUGE 27" X 15" WOOD TAS COMPLIANCE: SEA TED, INSTALLED ACCE: LIVE WALL, TWO 24" (

HOSE. UNIT AND ACCESSORIES INSTALLED PER ADA/ANSI/TAS AND PRAXIS INSTALLATION AND WARRANTY

	ORDER BASE PLUS ACCESSORIES				
BASE UNIT 1:	A 6032 TS I Lists	: \$1824			
18" Apron	SHIM				
Handed by	Valve Wall L/R				
Reinforced f	for Standard Accessories				
BASE UNIT OPT	IONAL ACCESSORIES List:	:			
FINISHES					
STANDARD	FINISH- PREMIUM CAST ACRYLIC: WHITE, BONE, BISCUIT	\$0			
GRAB BARS					
S-BAR	24" X 1.5" SMOOTH SS	\$128			
S-BAR	24" X 1.25" SMOOTH WHITE	\$154			
STANDARD SEA	TS (ATTACHED OR REMOVABLE)				
SEAT	27" X 15" WOODGRAIN PHENOLIC FOLD UP (NOT AVAILABLE WITH 48" S-BAR)	\$481			
SEAT	28" X 15" WHITE TRI FOLD REMOVABLE	\$434			
FACTORY MODI	FICATIONS				
MOD	WHIRLPOOL SYSTEM WITH 3/4 HORSE POWER AND 4 JETS	\$562			
MOD	VALVE DRILLING - SPECIFY HOLE SIZE	\$56			
MOD	INSTALL STANDARD SYMMONS VALVE PACKAGE	\$633			
MOD	INSTALL HANS GROHE THERMOSTATIC VALVE PACKAGE (XLT)	\$501			
MOD	INSTALL POWERS VALVE PACKAGE (XLT)	\$656			
MOD	INSTALL 30" SLIDE BAR / HS KIT	\$411			
MOD	1.5" STANDARD ROUGH (17" APRON)	\$56			
CURTAIN RODS					
ROD	1" OD 20 GAUGE SS GROMMET STYLE	\$71			
ROD	1" OD 20 GAUGE WHITE GROMMET STYLE	\$138			
ROD	5'x 1" OD 20 GAUGE CHROME CURVED WITH BRACKETS	\$148			
FIELD INSTALLED ACCESSORIES					
LOOSE	CURTAIN HEAVY DUTY 66" X 72" WHITE VINYL	\$119			
ADDITIONAL ACCES	SSORIES AND SERVICES MAY BE AVAILABLE UPON REQUEST				



A 6032 TS IBS

PHOTOGRAPH AT LEFT
ILLUSTRATES PACKAGE ONE
(HANDED BY VALVE WALL RIGHT)

Premium Cast Acrylic

Five Year Warranty

Primary Applications:

- Healthcare
- College Dormitory
- Hospitality
- Schools

WELL INFORMATION

WELL L TO R: 48"
WELL I TO D. 48"
WELL LION, 40
WELL FRONT TO BACK: 22.5"
GALLONS TO OVERFLOW: 62
SLOPE OF DRAIN: .375" per ft.

702A	rev. 09/25/07
A 6032 TS I	
OD: 60" x 33" x 84"	
2.5" ABOVE FLOOR ROUGH	
WEIGHT: 225	
LOAD FACTOR: 1.26	
HANDED BY: VALVE WALL L/R	

Special Notes: This unit complies with ANSI Z124.1, ICC/ ANSI A117.1, UPC, HUD, ASTM F462, ASTM E84, ADA, ABA, SBCCI, NAHB.

Warranty: Gelcoat models have a 3 year limited warranty. Acrylic models have a 5 year limited warranty. Pumps, parts, and accessories 1 year limited warranty. For further details please refer to the complete warranty section.



Due to the nature of the materials, dimensions may vary +/- 1/2".

DRAWING REQUEST MUST BE MADE FOR PACKAGE 2 DRAWING AND BULIT TO ORDER UNITS

Hamilton Bathware/Praxis Companies, LLC.

435 Industrial Road, Savannah • Tennessee 38372 • Customer Service: 800.326.5489 • Fax: 888.246.0466 • www.hamiltonbathware.com

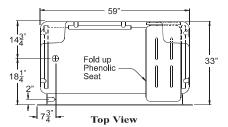
Product Availability
Hamilton Northeast
XLT-EXTENDED LEADTIME

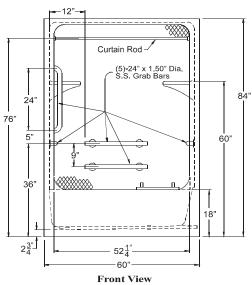
Product Availability
Hamilton Mid-America
XLT-EXTENDED LEADTIME

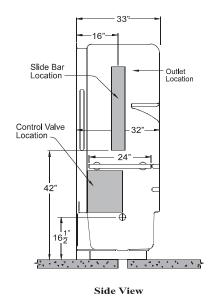
Product Availability
Hamilton South
STD-STANDARD LEADTIME

PACKAGE ONE - ADA/ANSI/TAS A 6032 TS IBS

No modifications accepted (Packaged units only)



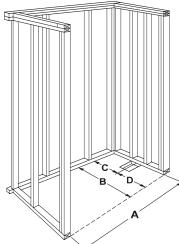




NOTE: Due to the nature of the materials, dimension may vary + - 1/2".

ADA/TAS COMPLIANCE REQUIREMENTS

For ADA/TAS compliance: seat securely mounted at head end, one horizontal grab bar mounted on the valve wall, two horizontal grab bars mounted on the back wall, one horizontal grab bar mounted on the head wall and one vertical grab bar mounted on the valve wall near the entry. Pressure balancing mixing valve, hand held shower with slide bar, vacuum breaker and 60" hose. Unit and accessories must be installed per ADA/TAS and Praxis guidlines.



FRAMING DIMENSIONS

ĺ	АВ		С	D	
	$60\frac{1}{4}$	33"	$14\frac{3}{4}$	$18\frac{1}{4}$	

6" x 6" minimum opening in floor for drain connection

STANDARD FEATURES

- Durable acrylic finish
- One piece design
- Accessory shelves
- Phenolic fold up seat
- Stainless steel grab bars
- Stainless steel curtain rod

STANDARD CODES

- ANSI Z124.1
- ASTM F463
- ASTM E84
- 20001
- SBCCI
- NAHB
- UPC

ADA CODES

- ICC/ANSI A117.1
- HUD/ADA
- UFAS
- TAS

(when fully equipped)

Unit configured with standard features, pressure balanced control valve and hand held shower package.

Confirm any requested loose accessories desired by circling the items on page one. Submittal drawing required for Prepackaged model. **NO MODIFICATIONS ACCEPTED.**All built to order model configurations and submittal drawings must be ordered.

UPC/SKU NUMBERS Left Hand Valve: Right Hand Valve:

ATTENTION PLUMBING CONTRACTOR!!! THIS ORDER WILL NOT BE PROCESSED UNLESS THIS DOCUMENT IS SIGNED, DATED AND A CONTACT PHONE NUMBER OF THE PLUMBING CONTRACTOR IS PROVIDED.

Signed:	CONTRACTOR	Date:	Contact Phone Number:	CONTRACTOR
			•	

Customer Service: (800)-443-7269 Fax: (731)-925-0379

60" Acrylic Tub Shower



Hamilton

MAS Tub Showers ONE-PIECE DOMED ACRYLIC

702B- NO N	NODIFICATIONS TO PACKAG	ES. FOR BUILT TO ORDER	UNIT, SELECT BASE UNIT AND ACCESSORIES.
PKG ONE-MA	NS: A 6032 TS IBS M	AS	List: \$2569
18" Apro	n	SHIM	
Handed I	by Valve Wall L/R	WHITE PREMIUM	CAST ACRYLIC
Factory I	nstalled Accessories (VA	LVE/SHOWER KIT NOT I	NCLUDED IN PKG1)
S-BAR	48" X 1.25" PEENEC	D SS	
S-BAR	48" X 1.25" PEENEC	D SS	
SEAT	28" X 15" WHITE TR	RI FOLD REMOVABLE	
ROD	1" OD 20 GAUGE SS	S GROMMET STYLE	
FOR MAS COMP	I IANCE: SEAT AT HEAD EN	IN NE TUR CHALL RE PRO	VIDED AND SECURELY MOUNTED INSTALL

FOR MAS COMPLIANCE: SEAT AT HEAD END OF TUB SHALL BE PROVIDED AND SECURELY MOUNTED, INSTALLED ACCESSORIES MUST INCLUDE: TWO 48" GRAB BARS ON BACK WALL, PRESSURE BALANCING MIXING VALVE, HAND HELD SHOWER WITH SLIDE BAR, VACUUM BREAKER AND 60" HOSE. THE UNIT AND ACCESSORIES MUST RE INSTALLED PER MAS & PRAYIS INSTALLATION & WARRANTY CHIDELINES

BE INSTALLED PER MAS & PRAXIS INSTALLATION & WARRANTY GUIDELINES.					
BUILD TO	O ORDER BASE PLUS ACCESSORIES				
BASE UNIT 1:	: A 6032 TS I MAS	List: \$1785			
18" Apro	on SHIM				
Handed	by Valve Wall L/R				
Reinforce	ed for Standard Accessories				
BASE UNIT O	PTIONAL ACCESSORIES	List:			
FINISHES					
STANDAR	D FINISH- PREMIUM CAST ACRYLIC: WHITE, BONE, BISCUIT	\$0			
GRAB BARS					
S-BAR	48" X 1.25" PEENED SS	\$139			
S-BAR	48" X 1.25" TEXTURED WHITE	\$329			
STANDARD S	EATS (REMOVABLE)				
SEAT	28" X 15" WHITE TRI FOLD REMOVABLE	\$434			
FACTORY MO	DIFICATIONS				
MOD	WHIRLPOOL SYSTEM WITH 3/4 HORSE POWER AND 4 JETS	\$562			
MOD	VALVE DRILLING - SPECIFY HOLE SIZE	\$56			
MOD	INSTALL STANDARD SYMMONS VALVE PACKAGE	\$633			
MOD	INSTALL HANS GROHE THERMOSTATIC VALVE PACKAGE (XLT)	\$501			
MOD	INSTALL POWERS VALVE PACKAGE (XLT)	\$656			
MOD	INSTALL 30" SLIDE BAR / HS KIT	\$411			
MOD	1.5" STANDARD ROUGH (17" APRON)	\$56			
FIELD INSTALLED ACCESSORIES					
LOOSE	CURTAIN HEAVY DUTY 66" X 72" WHITE VINYL	\$119			
CURTAIN RODS					
ROD	1" OD 20 GAUGE SS GROMMET STYLE	\$71			
ROD	1" OD 20 GAUGE WHITE GROMMET STYLE	\$138			
ROD	5" x 1" OD 20 GAUGE CHROME CURVED WITH BRACKETS	\$148			
ADDITIONAL AC	ADDITIONAL ACCESSORIES AND SERVICES MAY BE AVAILABLE UPON REQUEST				

Special Notes: This unit complies with MAS, ANSI Z124.1, UPC, NAHB, ASTM F462, ASTM E84.

Warranty: Gelcoat models have a 3 year limited warranty. Acrylic models have a 5 year limited warranty. Pumps, parts, and accessories 1 year limited warranty. For further details please refer to the complete warranty section.

Due to the nature of the materials, dimensions may vary +/- 1/2".

DRAWING REQUEST MUST BE MADE FOR PACKAGE 2 DRAWING AND BULIT TO ORDER UNITS.



A 6032 TS IBS MAS

PHOTOGRAPH AT LEFT
ILLUSTRATES PACKAGE ONE
(HANDED BY VALVE WALL RIGHT)

Premium Cast Acrylic

Five Year Warranty

Primary Applications:

- Healthcare
- College Dormitory
- Hospitality
- Schools
- Assisted Living

MAZELI	II Ib.	IEO	DA	LATI	
WELL	III	NEO	KIV	WII	UN

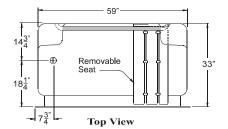
702B	rev. 09/25/07
A 6032 TS IBS MAS	
OD: 60" x 33" x 84"	
2.5" ABOVE FLOOR ROUGH	
WEIGHT: 225	
LOAD FACTOR: 1.26	
HANDED BY: VALVE WALL L/R	

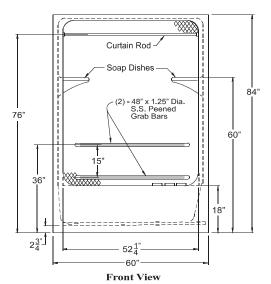


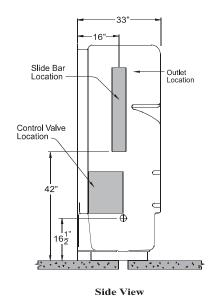
Hamilton Bathware/Praxis Companies, LLC.

PACKAGE ONE - MAS S 6032 TS MAS

No modifications accepted (Packaged units only)



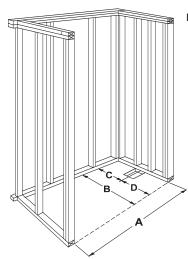




NOTE: Due to the nature of the materials, dimension may vary + - 1/2".

MAS COMPLIANCE REQUIREMENTS

For MAS compliance installed accessories must include: Removable seat at head end, two peened horizontal grab bars on the back wall, pressure balancing mixing valve, hand held shower with 30" slide bar, vacuum breaker and 60" hose. Unit and accessories must be installed per MAS and Praxis guidlines.



FRAMING DIMENSIONS

Α	В	С	D
60 <u>1</u> "	33"	$14\frac{3}{4}$	18 <u>1</u> "

6" x 6" minimum opening in floor for drain connection

STANDARD FEATURES

- Durable acrylic finish
- One piece design
- Accessory shelves
- Removable seat
- Stainless steel grab bars
- Stainless steel curtain rod

STANDARD CODES

- ANSI Z124.1
- ASTM F463
- ASTM E84
- SBCCI
- NAHB
- UPC

MASSACHUSETTS ARCHITECTURAL ACCESS BOARD

MAS

(when fully equipped)
Unit configured with standard features, pressure balanced control valve and hand held shower package.

Confirm any requested loose accessories desired by circling the items on page one. Submittal drawing required for Prepackaged model. **NO MODIFICATIONS ACCEPTED.**All built to order model configurations and submittal drawings must be ordered.

UPC/SKU NUMBERS Left Hand Valve: Right Hand Valve:

ATTENTION PLUMBING CONTRACTOR!!! THIS ORDER WILL NOT BE PROCESSED UNLESS THIS DOCUMENT IS SIGNED, DATED AND A CONTACT PHONE NUMBER OF THE PLUMBING CONTRACTOR IS PROVIDED.

Signed:	CONTRACTOR	Date:	Contact Phone Number:	CONTRACTOR

Customer Service: (800)-443-7269 Fax: (731)-925-0379

41" Acrylic Shower



Hamilton

ADA Transfer Showers ONE-PIECE DOMED ACRYLIC

703A- NO MODIFICATIONS TO PACKAGES. FOR BUILT TO ORDER UNIT, SELECT	BASE UNIT AND ACCESSORIES.
PKG ONE - ADA/ANSI: A 4136 IBS	List: \$2874
.75" NO RECESS BF THRESHOLD MUDSET	
Handed by Valve Wall L/R WHITE PREMIUM CAST ACRYL	IC
Factory Installed Accessories (VALVE/SHOWER KIT NOT INCLUDED II	N PKG1)
L-BAR 33.5" x 18" x 1.5" SMOOTH SS RADIUS	
S-BAR 24" x 1.5" SMOOTH SS	
SEAT 32" X 21" FRAMELESS HDPE RAD FOLD UP	
ROD 1" OD 20 GAUGE SS GROMMET STYLE	
FOR ADA COMPLIANCE, INSTALLED ACCESSORIES MUST INCLUDE L-BAR AN	
PRESSURE BALANCING MIXING VALVE, HAND-HELD SHOWER WITH SLIDE B	AR, VACUUM BREAKER AND
60" HOSE. UNIT AND ACCESSORIES INSTALLED PER ADA/ANSI AND PRAXIS	S INSTALLATION & WARRANTY
GUIDELINES.	

BUILD TO ORDER BASE PLUS ACCESSORIES	
BASE UNIT 1: A 4136 I	List: \$1741
SPECIFY THRESHOLD HEIGHT MUDSET	
Handed by Valve Wall L/R	
Reinforced for Standard Accessories	
BASE UNIT OPTIONAL ACCESSORIES	List:
BASE UNIT OPTIONAL ACCESSORIES FINISHES	List:
	List:
FINISHES	

BASE UNIT OPT	IONAL ACCESSORIES Lis	t:			
FINISHES					
STANDARD	FINISH- PREMIUM CAST ACRYLIC: WHITE, BONE, BISCUIT	\$0			
GRAB BARS	·				
S-BAR	24" x 1.5" SMOOTH SS	\$128			
S-BAR	24" x 1.25" SMOOTH WHITE CC	\$154			
L-BAR	33.5" x 18" x 1.5" SMOOTH SS RADIUS	\$198			
L-BAR	33.5" x 18" x 1.25" SMOOTH WHITE RADIUS	\$343			
INSIDE CURTAIN	I LINE SEATS (REVISED ADA-ABA 2004)				
SEAT	32" X 21" FRAMELESS WHITE HDPE RAD FOLD UP	\$747			
SEAT	32" X 21" FRAMELESS WHITE PADDED RAD FOLD UP	\$747			
SEAT	32" X 21" FRAMELESS WOODGRAIN PHENOLIC RAD FOLD UP	\$747			
SEAT	32" X 14.5" PADDED W/LEGS (Bariatrics)	\$1281			
SEAT	ACRYLIC MOLDED SEAT	\$100			
FACTORY MODI	FICATIONS				
MOD	VALVE DRILLING - SPECIFY HOLE SIZE	\$56			
MOD	.75" NO RECESS BF THRESHOLD	\$111			
MOD	2" BF THRESHOLD	\$0			
MOD	ARMORSHIELD P3 PROTECTION	\$149			
MOD	INSTALL 30" SLIDE BAR / HS KIT	\$411			
MOD	INSTALL STANDARD SYMMONS VALVE PACKAGE	\$633			
MOD	INSTALL HANS GROHE THERMOSTATIC VALVE PACKAGE (XLT)	\$501			
MOD	INSTALL POWERS VALVE PACKAGE (XLT)	\$656			
MOD	RECESSED RECEIVER FLANGE-WILL ADD 2" TO OVERALL PRODUCT WIDTH	I \$222			
CURTAIN RODS					
ROD	1" OD 20 GAUGE SS GROMMET STYLE	\$71			
ROD	1" OD 20 GAUGE WHITE GROMMET STYLE	\$138			
FIELD INSTALLE					
LOOSE	CURTAIN PREMIUM 42" X 72" WHITE NYLON WTD	\$118			
LOOSE	CURTAIN HEAVY DUTY 42" X 72" WHITE VINYL WTD	\$96			
ADDITIONAL ACCES	SSORIES AND SERVICES MAY BE AVAILABLE UPON REQUEST				

A 4136 IBS

PHOTOGRAPH AT LEFT
ILLUSTRATES PACKAGE ONE
(HANDED BY VALVE WALL LEFT)

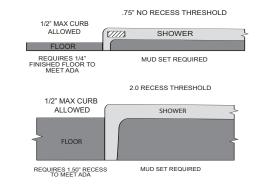
Premium Cast Acrylic

Five Year Warranty

Primary Applications:

- Healthcare
- College Dormitory
- Hospitality
- Schools
- Public Buildings

ADA Transfer Shower Threshold Requirements:



703A	rev. 09/25/07
A 4136 I	
OD: 41.25" x 36.25" x 82.75"	
ID: 36" X 36" CENTER POINT	
WEIGHT: 160	
LOAD FACTOR: 1.06	
HANDED BY: VALVE WALL L/R	

Special Notes: This unit complies with ANSI Z124.2, ICC/ ANSI A117.1, ASTM F463, ASTM E84, UPC, HUD, ADA, ABA, SBCCI, NAHB.

Warranty: Gelcoat models have a 3 year limited warranty. Acrylic models have a 5 year limited warranty. Pumps, parts, and accessories 1 year limited warranty. For further details please refer to the complete warranty section.

Due to the nature of the materials, dimensions may vary +/- 1/2".

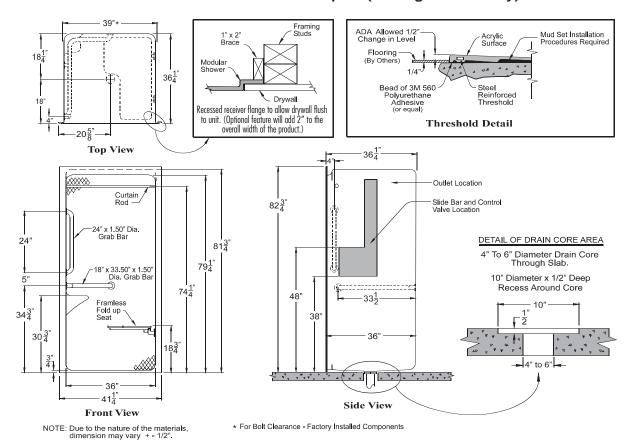
DRAWING REQUEST MUST BE MADE FOR PACKAGE 2 DRAWING AND BULIT TO ORDER UNITS



Hamilton Bathware/Praxis Companies, LLC.

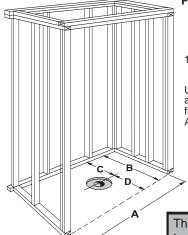
PACKAGE ONE - ADA/ANSI A 4136 IBS

No modifications accepted (Packaged units only)



ADA COMPLIANCE REQUIREMENTS

For ADA compliance, unit must be configured with L-shaped fold up seat, horizontal L-grab bar, vertical grab bar near the entry, pressure balancing mixing valve, hand held shower with slide bar, vacuum breaker and 60" hose. Unit must be installed so threshold is no more than 1/2" above the finished floor. Unit and accessories must be installed per ADA and Praxis guidelines.



FRAMING DIMENSIONS

A *	В	C	D
41 <u>1</u> "	36 <u>1</u> "	18 <u>1</u> "	18"

10" Diameter x 1/2" Deep Recess Around Drain Core

Unit must be installed into a recessed pit -or- build up finished floor to comply with ADA threshold guidelines.

STANDARD FEATURES

- · Durable cast acrylic finish
- · Low threshold entry
- · Corner accessory shelf
- Integral dome
- · HDPE fold up seat
- Stainless steel grab bars
- · Stainless steel curtain rod

STANDARD CODES

- ANSI Z124.2
- ASTM F463
- ASTM E84
- SBCCI
- NAHB
- UPC

ADA CODES

- ICC/ANSI A117.1
- HUD/ADA
- UFAS

(when fully equipped)

Unit configured with standard features, pressure balanced control valve and hand held shower package.

Confirm any requested loose accessories desired by circling the items on page one. Submittal drawing required for Prepackaged model. NO MODIFICATIONS ACCEPTED.

All built to order model configurations and submittal drawings must be ordered.

*With optional recess receiver flange, add 2"

This model included in the PRAXIS QUALITY INSTALLATION ASSURANCE PROGRAM. Important installation procedures MUST be followed for the fixture to be granted a warranty.

ATTENTION PLUMBING CONTRACTOR!!! THIS ORDER WILL NOT BE PROCESSED UNLESS THIS DOCUMENT IS SIGNED, DATED AND A CONTACT PHONE NUMBER OF THE PLUMBING CONTRACTOR IS PROVIDED. FOR ORDERS OF FOUR OR MORE UNITS, PARTICIPATION IN THE PRAXIS QUALITY INSTALLATION ASSURANCE PROGRAM IS MANDATORY FOR ACTIVATION OF PRODUCT WARRANTY.

Signed: CONTRACTOR Date: Contact Phone Number: CONTRACTOR

Praxis Quality Installation Assurance Program Information: Phone: (800)-759-7744 ext: 29. Customer Service: (800)-443-7269 Fax: (731)-925-0379

41" Acrylic Shower



Hamilton

TAS Transfer Showers ONE-PIECE DOMED ACRYLIC

703B- NO MODIFICATIONS TO PACKAGES. FOR BUILT TO OR	
PKG ONE - TAS: A 4136 IBS TAS	List: \$2861
.75" NO RECESS BF THRESHOLD MUDSET	
	IUM CAST ACRYLIC
Factory Installed Accessories (VALVE/SHOWER KIT I	
L-BAR 33.5" x 18" x 1.5" SMOOTH SS RADIU	S
S-BAR 24" x 1.5" SMOOTH SS	
SEAT 34.5" X 21" FRAMELESS WHITE HDPE	RAD FOLD UP
ROD 1" OD 20 GAUGE SS GROMMET STYLE	
FOR TAS COMPLIANCE, UNIT REQUIRES RETURN RECEIVER FI	ANGE TO MEET OPEN FLOOR SPACE AND
UNOBSTRUCTED TRANSFER; AND INSTALLED ACCESSORIES N	
34.5" L-SEAT, PRESSURE BALANCING MIXING VALVE, HAND-I	IELD SHOWER WITH SLIDE BAR, VACUUM
BREAKER AND 60" HOSE. UNIT AND ACCESSORIES INSTALLE	D PER TAS AND PRAXIS INSTALLATION &
WARRANTY GUIDELINES.	
BUILD TO ORDER BASE PLUS AC	CESSORIES
BASE UNIT 1: A 4136 I TAS	List: \$1729

BUILD TO ORDER BASE PLUS ACCESSORIES BASE UNIT 1: A 4136 I TAS SPECIFY THRESHOLD HEIGHT Hunded by Valve Wall L/R Reinforced for Standard Accessories BASE UNIT OPTIONAL ACCESSORIES FINISHES STANDARD FINISH- PREMIUM CAST ACRYLIC: WHITE, BONE, BISCUIT SO GRAB BARS S-BAR 24" x 1.5" SMOOTH SS S-BAR 24" x 1.25" SMOOTH WHITE CC S154 LBAR 33.5" x 18" x 1.5" SMOOTH SS SADIUS LBAR 33.5" x 18" x 1.25" SMOOTH WHITE RADIUS S198 LBAR 33.5" x 18" x 1.25" SMOOTH WHITE RADIUS SA43 FULL DEPTH OF STALL SEATS (ADAAG 1991-2002) SEAT 34.5" X 21" FRAMELESS WHITE PADDED RAD FOLD UP S747 SEAT 34.5" X 21" FRAMELESS WHITE PADDED RAD FOLD UP S747 SEAT 34.5" X 21" FRAMELESS WHODGRAIN PHENOLIC RAD FOLD UP S747 FACTORY MODIFICATIONS MOD VALVE DRILLING - SPECIFY HOLE SIZE MOD .75" NO RECESS BF THRESHOLD MOD ARMORSHIELD P3 PROTECTION MOD 2" BF THRESHOLD MOD INSTALL 30" SLIDE BAR / HS KIT MOD INSTALL STANDARD SYMMONS VALVE PACKAGE S633 MOD INSTALL STANDARD SYMMONS VALVE PACKAGE (XLT) MOD INSTALL POWERS VALVE PACKAGE (XLT) MOD RECESSED RECEIVER FLANGE-WILL ADD 2" TO OVERALL PRODUCT WIDTH S222 CURTAIN RODS ROD 1" OD 20 GAUGE SS GROMMET STYLE S18 FIELD INSTALLED ACCESSORIES LOOSE CURTAIN HEAVY DUTY 42" X 72" WHITE NYLON WTD S18 LOOSE CURTAIN HEAVY DUTY 42" X 72" WHITE NYLON WTD S18 LOOSE CURTAIN HEAVY DUTY 42" X 72" WHITE NYLON WTD S18	WARRANTY GUIDEL		
SPECIFY THRESHOLD HEIGHT Handed by Valve Wall L/R Reinforced for Standard Accessories BASE UNIT OPTIONAL ACCESSORIES List: FINISHES STANDARD FINISH- PREMIUM CAST ACRYLIC: WHITE, BONE, BISCUIT SO GRAB BARS S-BAR 24" x 1.25" SMOOTH SS S117 S-BAR 24" x 1.25" SMOOTH WHITE CC S154 L-BAR 33.5" x 18" x 1.5" SMOOTH SS RADIUS S198 L-BAR 33.5" x 18" x 1.25" SMOOTH WHITE RADIUS S343 FULL DEPTH OF STALL SEATS (ADAAG 1991-2002) SEAT 34.5" X 21" FRAMELESS WHITE HDPE RAD FOLD UP S747 SEAT 34.5" X 21" FRAMELESS WHITE PADDED RAD FOLD UP S747 SEAT 34.5" X 21" FRAMELESS WHODGRAIN PHENOLIC RAD FOLD UP S747 FACTORY MODIFICATIONS MOD VALVE DRILLING - SPECIFY HOLE SIZE MOD .75" NO RECESS BF THRESHOLD S111 MOD 2" BF THRESHOLD S0 MOD ARMORSHIELD P3 PROTECTION S149 MOD INSTALL 30" SLIDE BAR / HS KIT MOD INSTALL AND SROHE THERMOSTATIC VALVE PACKAGE S633 MOD INSTALL HANS GROHE THERMOSTATIC VALVE PACKAGE (XLT) S656 MOD RECESSED RECEIVER FLANGE-WILL ADD 2" TO OVERALL PRODUCT WIDTH S222 CURTAIN RODS ROD 1" OD 20 GAUGE SS GROMMET STYLE S138 FIELD INSTALLED ACCESSORIES LOOSE CURTAIN PREMIUM 42" X 72" WHITE VILON WTD S18	BUILD TO	ORDER BASE PLUS ACCESSORIES	
Handed by Valve Wall L/R	BASE UNIT 1:	A 4136 I TAS Li	st: \$1729
Reinforced for Standard Accessories BASE UNIT OPTIONAL ACCESSORIES FINISHES STANDARD FINISH- PREMIUM CAST ACRYLIC: WHITE, BONE, BISCUIT GRAB BARS S-BAR 24" x 1.5" SMOOTH SS S-BAR 24" x 1.25" SMOOTH WHITE CC LBAR 33.5" x 18" x 1.5" SMOOTH WHITE CC LBAR 33.5" x 18" x 1.25" SMOOTH WHITE RADIUS S-BAR 24" x 1.25" SMOOTH WHITE RADIUS S-BAR 33.5" x 18" x 1.25" SMOOTH WHITE RADIUS S-BAR 34.5" x 21" FRAMELESS WHITE HDPE RAD FOLD UP S-747 SEAT 34.5" x 21" FRAMELESS WHITE PADDED RAD FOLD UP S-747 SEAT 34.5" x 21" FRAMELESS WHITE PADDED RAD FOLD UP S-747 FACTORY MODIFICATIONS MOD VALVE DRILLING - SPECIFY HOLE SIZE MOD .75" NO RECESS BF THRESHOLD MOD ARMORSHIELD P3 PROTECTION MOD ARMORSHIELD P3 PROTECTION S149 MOD INSTALL 30" SLIDE BAR / HS KIT MOD INSTALL STANDARD SYMMONS VALVE PACKAGE MOD INSTALL HANS GROHE THERMOSTATIC VALVE PACKAGE (XLT) MOD RECESSED RECEIVER FLANGE-WILL ADD 2" TO OVERALL PRODUCT WIDTH S222 CURTAIN RODS FIELD INSTALLED ACCESSORIES LOOSE CURTAIN PREMIUM 42" x 72" WHITE NYLON WTD S18 LOOSE CURTAIN PREMIUM 42" x 72" WHITE NYLON WTD S18 LOOSE CURTAIN PREMIUM 42" x 72" WHITE NYLON WTD S18	SPECIFY THE	RESHOLD HEIGHT MUDSET	
Reinforced for Standard Accessories BASE UNIT OPTIONAL ACCESSORIES FINISHES STANDARD FINISH- PREMIUM CAST ACRYLIC: WHITE, BONE, BISCUIT GRAB BARS S-BAR 24" x 1.5" SMOOTH SS S-BAR 24" x 1.25" SMOOTH WHITE CC LBAR 33.5" x 18" x 1.5" SMOOTH WHITE CC LBAR 33.5" x 18" x 1.25" SMOOTH WHITE RADIUS S-BAR 24" x 1.25" SMOOTH WHITE RADIUS S-BAR 33.5" x 18" x 1.25" SMOOTH WHITE RADIUS S-BAR 34.5" x 21" FRAMELESS WHITE HDPE RAD FOLD UP S-747 SEAT 34.5" x 21" FRAMELESS WHITE PADDED RAD FOLD UP S-747 SEAT 34.5" x 21" FRAMELESS WHITE PADDED RAD FOLD UP S-747 FACTORY MODIFICATIONS MOD VALVE DRILLING - SPECIFY HOLE SIZE MOD .75" NO RECESS BF THRESHOLD MOD ARMORSHIELD P3 PROTECTION MOD ARMORSHIELD P3 PROTECTION S149 MOD INSTALL 30" SLIDE BAR / HS KIT MOD INSTALL STANDARD SYMMONS VALVE PACKAGE MOD INSTALL HANS GROHE THERMOSTATIC VALVE PACKAGE (XLT) MOD RECESSED RECEIVER FLANGE-WILL ADD 2" TO OVERALL PRODUCT WIDTH S222 CURTAIN RODS FIELD INSTALLED ACCESSORIES LOOSE CURTAIN PREMIUM 42" x 72" WHITE NYLON WTD S18 LOOSE CURTAIN PREMIUM 42" x 72" WHITE NYLON WTD S18 LOOSE CURTAIN PREMIUM 42" x 72" WHITE NYLON WTD S18	Handed by	Valve Wall L/R	
FINISHES STANDARD FINISH- PREMIUM CAST ACRYLIC: WHITE, BONE, BISCUIT GRAB BARS S-BAR 24" x 1.5" SMOOTH SS S-BAR 24" x 1.25" SMOOTH WHITE CC L-BAR 33.5" x 18" x 1.5" SMOOTH SS RADIUS L-BAR 33.5" x 18" x 1.25" SMOOTH WHITE RADIUS S-BAR 33.5" x 18" x 1.25" SMOOTH WHITE RADIUS S-BAR 33.5" x 18" x 1.25" SMOOTH WHITE RADIUS S-BAR 34.5" X 21" FRAMELESS WHITE HDPE RAD FOLD UP S-747 SEAT 34.5" X 21" FRAMELESS WHITE PADDED RAD FOLD UP S-747 SEAT 34.5" X 21" FRAMELESS WOODGRAIN PHENOLIC RAD FOLD UP S-747 FACTORY MODIFICATIONS MOD VALVE DRILLING - SPECIFY HOLE SIZE MOD .75" NO RECESS BF THRESHOLD MOD ARMORSHIELD P3 PROTECTION MOD WALVE DRILLING - SPECIFY HOLE SIZE S-6 MOD .75" NO RECESS BF THRESHOLD SO MOD INSTALL 30" SLIDE BAR / HS KIT MOD INSTALL 30" SLIDE BAR / HS KIT MOD INSTALL STANDARD SYMMONS VALVE PACKAGE S-633 MOD INSTALL HANS GROHE THERMOSTATIC VALVE PACKAGE (XLT) MOD INSTALL POWERS VALVE PACKAGE (XLT) MOD INSTALL POWERS VALVE PACKAGE (XLT) ROD 1" OD 20 GAUGE SS GROMMET STYLE ROD 1" OD 20 GAUGE SS GROMMET STYLE ROD 1" OD 20 GAUGE WHITE GROMMET STYLE S-71 ROD 1" OD 20 GAUGE WHITE GROMMET STYLE S-71 ROD 1" OD 20 GAUGE WHITE GROMMET STYLE S-71 ROD 1" OD 20 GAUGE WHITE GROMMET STYLE S-71 ROD 1" OD 20 GAUGE WHITE GROMMET STYLE S-71 ROD 1" OD 20 GAUGE WHITE GROMMET STYLE S-71 ROD 1" OD 20 GAUGE WHITE GROMMET STYLE S-71 ROD 1" OD 20 GAUGE WHITE GROMMET STYLE S-71 ROD 1" OD 20 GAUGE WHITE GROMMET STYLE S-71 ROD 1" OD 20 GAUGE WHITE GROMMET STYLE S-73 FIELD INSTALLED ACCESSORIES LOOSE CURTAIN PREMIUM 42" X 72" WHITE NIVON WTD S-78 FIELD INSTALLED ACCESSORIES			
STANDARD FINISH- PREMIUM CAST ACRYLIC: WHITE, BONE, BISCUIT GRAB BARS S-BAR 24" x 1.5" SMOOTH SS \$117 S-BAR 24" x 1.25" SMOOTH WHITE CC \$154 L-BAR 33.5" x 18" x 1.5" SMOOTH SS RADIUS \$198 L-BAR 33.5" x 18" x 1.25" SMOOTH WHITE RADIUS \$343 FULL DEPTH OF STALL SEATS (ADAAG 1991-2002) SEAT 34.5" X 21" FRAMELESS WHITE HDPE RAD FOLD UP \$747 SEAT 34.5" X 21" FRAMELESS WHITE PADDED RAD FOLD UP \$747 SEAT 34.5" X 21" FRAMELESS WOODGRAIN PHENOLIC RAD FOLD UP \$747 FACTORY MODIFICATIONS MOD VALVE DRILLING - SPECIFY HOLE SIZE \$56 MOD .75" NO RECESS BF THRESHOLD \$111 MOD 2" BF THRESHOLD \$0 MOD ARMORSHIELD P3 PROTECTION \$149 MOD INSTALL 30" SLIDE BAR / HS KIT \$411 MOD INSTALL 30" SLIDE BAR / HS KIT \$411 MOD INSTALL STANDARD SYMMONS VALVE PACKAGE \$633 MOD INSTALL STANDARD SYMMONS VALVE PACKAGE \$633 MOD INSTALL HANS GROHE THERMOSTATIC VALVE PACKAGE (XLT) \$501 MOD RECESSED RECEIVER FLANGE-WILL ADD 2" TO OVERALL PRODUCT WIDTH \$222 CURTAIN RODS ROD 1" OD 20 GAUGE SS GROMMET STYLE \$71 ROD 1" OD 20 GAUGE SS GROMMET STYLE \$138 FIELD INSTALLED ACCESSORIES LOOSE CURTAIN PREMIUM 42" X 72" WHITE NYLON WTD \$118 LOOSE CURTAIN PREMIUM 42" X 72" WHITE VINYL WTD \$96	BASE UNIT OPT	IONAL ACCESSORIES Li	st:
GRAB BARS S-BAR 24" x 1.5" SMOOTH SS \$117 S-BAR 24" x 1.25" SMOOTH WHITE CC \$154 L-BAR 33.5" x 18" x 1.5" SMOOTH SS RADIUS \$198 L-BAR 33.5" x 18" x 1.25" SMOOTH WHITE RADIUS \$343 FULL DEPTH OF STALL SEATS (ADAAG 1991-2002) SEAT 34.5" X 21" FRAMELESS WHITE HDPE RAD FOLD UP \$747 SEAT 34.5" X 21" FRAMELESS WHITE PADDED RAD FOLD UP \$747 SEAT 34.5" X 21" FRAMELESS WHITE PADDED RAD FOLD UP \$747 FACTORY MODIFICATIONS MOD VALVE DRILLING - SPECIFY HOLE SIZE \$56 MOD .75" NO RECESS BF THRESHOLD \$111 MOD 2" BF THRESHOLD \$0 MOD ARMORSHIELD P3 PROTECTION \$149 MOD INSTALL 30" SLIDE BAR / HS KIT \$411 MOD INSTALL 30" SLIDE BAR / HS KIT \$411 MOD INSTALL STANDARD SYMMONS VALVE PACKAGE \$633 MOD INSTALL STANDARD SYMMONS VALVE PACKAGE (XLT) \$501 MOD RECESSED RECEIVER FLANGE-WILL ADD 2" TO OVERALL PRODUCT WIDTH \$222 CURTAIN RODS ROD 1" OD 20 GAUGE SS GROMMET STYLE \$71 ROD 1" OD 20 GAUGE WHITE GROMMET STYLE \$138 FIELD INSTALLED ACCESSORIES LOOSE CURTAIN PREMIUM 42" X 72" WHITE NYLON WTD \$118 LOOSE CURTAIN HEAVY DUTY 42" X 72" WHITE NYLON WTD \$96	FINISHES		
S-BAR 24" x 1.5" SMOOTH SS \$117 S-BAR 24" x 1.25" SMOOTH WHITE CC \$154 L-BAR 33.5" x 18" x 1.5" SMOOTH SS RADIUS \$198 L-BAR 33.5" x 18" x 1.25" SMOOTH WHITE RADIUS \$343 FULL DEPTH OF STALL SEATS (ADAAG 1991-2002) SEAT 34.5" X 21" FRAMELESS WHITE HDPE RAD FOLD UP \$747 SEAT 34.5" X 21" FRAMELESS WHITE PADDED RAD FOLD UP \$747 SEAT 34.5" X 21" FRAMELESS WOODGRAIN PHENOLIC RAD FOLD UP \$747 FACTORY MODIFICATIONS MOD VALVE DRILLING - SPECIFY HOLE SIZE \$56 MOD .75" NO RECESS BF THRESHOLD \$111 MOD 2" BF THRESHOLD \$0 MOD ARMORSHIELD P3 PROTECTION \$149 MOD INSTALL 30" SLIDE BAR / HS KIT \$411 MOD INSTALL 30" SLIDE BAR / HS KIT \$411 MOD INSTALL STANDARD SYMMONS VALVE PACKAGE \$633 MOD INSTALL HANS GROHE THERMOSTATIC VALVE PACKAGE (XLT) \$501 MOD RECESSED RECEIVER FLANGE-WILL ADD 2" TO OVERALL PRODUCT WIDTH \$222 CURTAIN RODS ROD 1" OD 20 GAUGE SS GROMMET STYLE \$71 ROD 1" OD 20 GAUGE WHITE GROMMET STYLE \$138 FIELD INSTALLED ACCESSORIES LOOSE CURTAIN PREMIUM 42" X 72" WHITE NYLON WTD \$118 LOOSE CURTAIN PREMIUM 42" X 72" WHITE NYLON WTD \$96		FINISH- PREMIUM CAST ACRYLIC: WHITE, BONE, BISCUIT	\$0
S-BAR 24" x 1.25" SMOOTH WHITE CC \$154 L-BAR 33.5" x 18" x 1.5" SMOOTH SS RADIUS \$198 L-BAR 33.5" x 18" x 1.25" SMOOTH WHITE RADIUS \$343 FULL DEPTH OF STALL SEATS (ADAAG 1991-2002) SEAT 34.5" X 21" FRAMELESS WHITE HDPE RAD FOLD UP \$747 SEAT 34.5" X 21" FRAMELESS WHITE PADDED RAD FOLD UP \$747 SEAT 34.5" X 21" FRAMELESS WOODGRAIN PHENOLIC RAD FOLD UP \$747 FACTORY MODIFICATIONS MOD VALVE DRILLING - SPECIFY HOLE SIZE \$56 MOD .75" NO RECESS BF THRESHOLD \$111 MOD 2" BF THRESHOLD \$0 MOD ARMORSHIELD P3 PROTECTION \$149 MOD INSTALL 30" SLIDE BAR / HS KIT \$411 MOD INSTALL STANDARD SYMMONS VALVE PACKAGE \$633 MOD INSTALL STANDARD SYMMONS VALVE PACKAGE \$633 MOD INSTALL HANS GROHE THERMOSTATIC VALVE PACKAGE (XLT) \$501 MOD RECESSED RECEIVER FLANGE-WILL ADD 2" TO OVERALL PRODUCT WIDTH \$222 CURTAIN RODS ROD 1" OD 20 GAUGE SS GROMMET STYLE \$71 ROD 1" OD 20 GAUGE WHITE GROMMET STYLE \$138 FIELD INSTALLED ACCESSORIES LOOSE CURTAIN PREMIUM 42" X 72" WHITE NYLON WTD \$118 LOOSE CURTAIN HEAVY DUTY 42" X 72" WHITE VINYL WTD \$96	GRAB BARS		
L-BAR 33.5" x 18" x 1.5" SMOOTH SS RADIUS \$198 L-BAR 33.5" x 18" x 1.25" SMOOTH WHITE RADIUS \$343 FULL DEPTH OF STALL SEATS (ADAAG 1991-2002) SEAT 34.5" X 21" FRAMELESS WHITE HDPE RAD FOLD UP \$747 SEAT 34.5" X 21" FRAMELESS WHITE PADDED RAD FOLD UP \$747 SEAT 34.5" X 21" FRAMELESS WOODGRAIN PHENOLIC RAD FOLD UP \$747 FACTORY MODIFICATIONS MOD VALVE DRILLING - SPECIFY HOLE SIZE \$56 MOD .75" NO RECESS BF THRESHOLD \$111 MOD 2" BF THRESHOLD \$0 MOD ARMORSHIELD P3 PROTECTION \$149 MOD INSTALL 30" SLIDE BAR / HS KIT \$411 MOD INSTALL STANDARD SYMMONS VALVE PACKAGE \$633 MOD INSTALL HANS GROHE THERMOSTATIC VALVE PACKAGE (XLT) \$501 MOD RECESSED RECEIVER FLANGE-WILL ADD 2" TO OVERALL PRODUCT WIDTH \$222 CURTAIN RODS ROD 1" OD 20 GAUGE SS GROMMET STYLE \$71 ROD 1" OD 20 GAUGE WHITE GROMMET STYLE \$138 FIELD INSTALLED ACCESSORIES LOOSE CURTAIN PREMIUM 42" X 72" WHITE NYLON WTD \$118 LOOSE CURTAIN HEAVY DUTY 42" X 72" WHITE NYLON WTD \$96			\$117
L-BAR 33.5" x 18" x 1.25" SMOOTH WHITE RADIUS \$343 FULL DEPTH OF STALL SEATS (ADAAG 1991-2002) SEAT 34.5" X 21" FRAMELESS WHITE HDPE RAD FOLD UP \$747 SEAT 34.5" X 21" FRAMELESS WHITE PADDED RAD FOLD UP \$747 SEAT 34.5" X 21" FRAMELESS WOODGRAIN PHENOLIC RAD FOLD UP \$747 FACTORY MODIFICATIONS MOD VALVE DRILLING - SPECIFY HOLE SIZE \$56 MOD .75" NO RECESS BF THRESHOLD \$111 MOD 2" BF THRESHOLD \$0 MOD ARMORSHIELD P3 PROTECTION \$149 MOD INSTALL 30" SLIDE BAR / HS KIT \$411 MOD INSTALL STANDARD SYMMONS VALVE PACKAGE \$633 MOD INSTALL HANS GROHE THERMOSTATIC VALVE PACKAGE (XLT) \$501 MOD RECESSED RECEIVER FLANGE-WILL ADD 2" TO OVERALL PRODUCT WIDTH \$222 CURTAIN RODS ROD 1" OD 20 GAUGE SS GROMMET STYLE \$71 ROD 1" OD 20 GAUGE WHITE GROMMET STYLE \$138 FIELD INSTALLED ACCESSORIES LOOSE CURTAIN PREMIUM 42" X 72" WHITE NYLON WTD \$118 LOOSE CURTAIN HEAVY DUTY 42" X 72" WHITE NYLON WTD \$96			
FULL DEPTH OF STALL SEATS (ADAAG 1991-2002) SEAT 34.5" X 21" FRAMELESS WHITE HDPE RAD FOLD UP \$747 SEAT 34.5" X 21" FRAMELESS WHITE PADDED RAD FOLD UP \$747 SEAT 34.5" X 21" FRAMELESS WOODGRAIN PHENOLIC RAD FOLD UP \$747 FACTORY MODIFICATIONS MOD VALVE DRILLING - SPECIFY HOLE SIZE \$56 MOD .75" NO RECESS BF THRESHOLD \$111 MOD 2" BF THRESHOLD \$0 MOD ARMORSHIELD P3 PROTECTION \$149 MOD INSTALL 30" SLIDE BAR / HS KIT \$411 MOD INSTALL STANDARD SYMMONS VALVE PACKAGE \$633 MOD INSTALL HANS GROHE THERMOSTATIC VALVE PACKAGE (XLT) \$501 MOD RECESSED RECEIVER FLANGE-WILL ADD 2" TO OVERALL PRODUCT WIDTH \$222 CURTAIN RODS ROD 1" OD 20 GAUGE SS GROMMET STYLE \$71 ROD 1" OD 20 GAUGE WHITE GROMMET STYLE \$138 FIELD INSTALLED ACCESSORIES LOOSE CURTAIN PREMIUM 42" X 72" WHITE NYLON WTD \$118 LOOSE CURTAIN HEAVY DUTY 42" X 72" WHITE NYLON WTD \$96			
SEAT 34.5" X 21" FRAMELESS WHITE HDPE RAD FOLD UP \$747 SEAT 34.5" X 21" FRAMELESS WHITE PADDED RAD FOLD UP \$747 SEAT 34.5" X 21" FRAMELESS WOODGRAIN PHENOLIC RAD FOLD UP \$747 FACTORY MODIFICATIONS MOD VALVE DRILLING - SPECIFY HOLE SIZE \$56 MOD .75" NO RECESS BF THRESHOLD \$111 MOD 2" BF THRESHOLD \$0 MOD ARMORSHIELD P3 PROTECTION \$149 MOD INSTALL 30" SLIDE BAR / HS KIT \$411 MOD INSTALL STANDARD SYMMONS VALVE PACKAGE \$633 MOD INSTALL HANS GROHE THERMOSTATIC VALVE PACKAGE (XLT) \$501 MOD RECESSED RECEIVER FLANGE-WILL ADD 2" TO OVERALL PRODUCT WIDTH \$222 CURTAIN RODS ROD 1" OD 20 GAUGE SS GROMMET STYLE \$71 ROD 1" OD 20 GAUGE WHITE GROMMET STYLE \$138 FIELD INSTALLED ACCESSORIES LOOSE CURTAIN PREMIUM 42" X 72" WHITE NYLON WTD \$118 LOOSE CURTAIN HEAVY DUTY 42" X 72" WHITE VINYL WTD \$96	L-BAR	33.5" x 18" x 1.25" SMOOTH WHITE RADIUS	\$343
SEAT 34.5" X 21" FRAMELESS WHITE HDPE RAD FOLD UP \$747 SEAT 34.5" X 21" FRAMELESS WHITE PADDED RAD FOLD UP \$747 SEAT 34.5" X 21" FRAMELESS WOODGRAIN PHENOLIC RAD FOLD UP \$747 FACTORY MODIFICATIONS MOD VALVE DRILLING - SPECIFY HOLE SIZE \$56 MOD .75" NO RECESS BF THRESHOLD \$111 MOD 2" BF THRESHOLD \$0 MOD ARMORSHIELD P3 PROTECTION \$149 MOD INSTALL 30" SLIDE BAR / HS KIT \$411 MOD INSTALL STANDARD SYMMONS VALVE PACKAGE \$633 MOD INSTALL HANS GROHE THERMOSTATIC VALVE PACKAGE (XLT) \$501 MOD RECESSED RECEIVER FLANGE-WILL ADD 2" TO OVERALL PRODUCT WIDTH \$222 CURTAIN RODS ROD 1" OD 20 GAUGE SS GROMMET STYLE \$71 ROD 1" OD 20 GAUGE WHITE GROMMET STYLE \$138 FIELD INSTALLED ACCESSORIES LOOSE CURTAIN PREMIUM 42" X 72" WHITE NYLON WTD \$118 LOOSE CURTAIN HEAVY DUTY 42" X 72" WHITE VINYL WTD \$96	FULL DEPTH OF	STALL SEATS (ADAAG 1991-2002)	
SEAT 34.5" X 21" FRAMELESS WOODGRAIN PHENOLIC RAD FOLD UP \$747 FACTORY MODIFICATIONS MOD VALVE DRILLING - SPECIFY HOLE SIZE \$56 MOD .75" NO RECESS BF THRESHOLD \$111 MOD 2" BF THRESHOLD \$0 MOD ARMORSHIELD P3 PROTECTION \$149 MOD INSTALL 30" SLIDE BAR / HS KIT \$411 MOD INSTALL STANDARD SYMMONS VALVE PACKAGE \$633 MOD INSTALL HANS GROHE THERMOSTATIC VALVE PACKAGE (XLT) \$501 MOD INSTALL POWERS VALVE PACKAGE (XLT) \$656 MOD RECESSED RECEIVER FLANGE-WILL ADD 2" TO OVERALL PRODUCT WIDTH \$222 CURTAIN RODS ROD 1" OD 20 GAUGE SS GROMMET STYLE \$71 ROD 1" OD 20 GAUGE WHITE GROMMET STYLE \$138 FIELD INSTALLED ACCESSORIES LOOSE CURTAIN PREMIUM 42" X 72" WHITE NYLON WTD \$118 LOOSE CURTAIN HEAVY DUTY 42" X 72" WHITE VINYL WTD \$96	SEAT	34.5" X 21" FRAMELESS WHITE HDPE RAD FOLD UP	
FACTORY MODIFICATIONS MOD VALVE DRILLING - SPECIFY HOLE SIZE \$56 MOD .75" NO RECESS BF THRESHOLD \$111 MOD 2" BF THRESHOLD \$0 MOD ARMORSHIELD P3 PROTECTION \$149 MOD INSTALL 30" SLIDE BAR / HS KIT \$411 MOD INSTALL STANDARD SYMMONS VALVE PACKAGE \$633 MOD INSTALL HANS GROHE THERMOSTATIC VALVE PACKAGE (XLT) \$501 MOD INSTALL POWERS VALVE PACKAGE (XLT) \$656 MOD RECESSED RECEIVER FLANGE-WILL ADD 2" TO OVERALL PRODUCT WIDTH \$222 CURTAIN RODS ROD 1" OD 20 GAUGE SS GROMMET STYLE \$71 ROD 1" OD 20 GAUGE WHITE GROMMET STYLE \$138 FIELD INSTALLED ACCESSORIES LOOSE CURTAIN PREMIUM 42" X 72" WHITE NYLON WTD \$118 LOOSE CURTAIN HEAVY DUTY 42" X 72" WHITE VINYL WTD \$96			T
MOD VALVE DRILLING - SPECIFY HOLE SIZE \$56 MOD .75" NO RECESS BF THRESHOLD \$111 MOD 2" BF THRESHOLD \$0 MOD ARMORSHIELD P3 PROTECTION \$149 MOD INSTALL 30" SLIDE BAR / HS KIT \$411 MOD INSTALL STANDARD SYMMONS VALVE PACKAGE \$633 MOD INSTALL HANS GROHE THERMOSTATIC VALVE PACKAGE (XLT) \$501 MOD INSTALL POWERS VALVE PACKAGE (XLT) \$656 MOD RECESSED RECEIVER FLANGE-WILL ADD 2" TO OVERALL PRODUCT WIDTH \$222 CURTAIN RODS ROD 1" OD 20 GAUGE SS GROMMET STYLE \$71 ROD 1" OD 20 GAUGE WHITE GROMMET STYLE \$138 FIELD INSTALLED ACCESSORIES LOOSE CURTAIN PREMIUM 42" X 72" WHITE NYLON WTD \$118 LOOSE CURTAIN HEAVY DUTY 42" X 72" WHITE VINYL WTD \$96			\$747
MOD .75" NO RECESS BF THRESHOLD \$111 MOD 2" BF THRESHOLD \$0 MOD ARMORSHIELD P3 PROTECTION \$149 MOD INSTALL 30" SLIDE BAR / HS KIT \$411 MOD INSTALL STANDARD SYMMONS VALVE PACKAGE \$633 MOD INSTALL HANS GROHE THERMOSTATIC VALVE PACKAGE (XLT) \$501 MOD INSTALL POWERS VALVE PACKAGE (XLT) \$656 MOD RECESSED RECEIVER FLANGE-WILL ADD 2" TO OVERALL PRODUCT WIDTH \$222 CURTAIN RODS ROD 1" OD 20 GAUGE SS GROMMET STYLE \$71 ROD 1" OD 20 GAUGE WHITE GROMMET STYLE \$138 FIELD INSTALLED ACCESSORIES LOOSE CURTAIN PREMIUM 42" X 72" WHITE NYLON WTD \$118 LOOSE CURTAIN HEAVY DUTY 42" X 72" WHITE VINYL WTD \$96			
MOD 2" BF THRESHOLD \$0 MOD ARMORSHIELD P3 PROTECTION \$149 MOD INSTALL 30" SLIDE BAR / HS KIT \$411 MOD INSTALL STANDARD SYMMONS VALVE PACKAGE \$633 MOD INSTALL HANS GROHE THERMOSTATIC VALVE PACKAGE (XLT) \$501 MOD INSTALL POWERS VALVE PACKAGE (XLT) \$656 MOD RECESSED RECEIVER FLANGE-WILL ADD 2" TO OVERALL PRODUCT WIDTH \$222 CURTAIN RODS ROD 1" OD 20 GAUGE SS GROMMET STYLE \$71 ROD 1" OD 20 GAUGE WHITE GROMMET STYLE \$138 FIELD INSTALLED ACCESSORIES LOOSE CURTAIN PREMIUM 42" X 72" WHITE NYLON WTD \$118 LOOSE CURTAIN HEAVY DUTY 42" X 72" WHITE VINYL WTD \$96			
MOD ARMORSHIELD P3 PROTECTION \$149 MOD INSTALL 30" SLIDE BAR / HS KIT \$411 MOD INSTALL STANDARD SYMMONS VALVE PACKAGE \$633 MOD INSTALL HANS GROHE THERMOSTATIC VALVE PACKAGE (XLT) \$501 MOD INSTALL POWERS VALVE PACKAGE (XLT) \$656 MOD RECESSED RECEIVER FLANGE-WILL ADD 2" TO OVERALL PRODUCT WIDTH \$222 CURTAIN RODS ROD 1" OD 20 GAUGE SS GROMMET STYLE \$71 ROD 1" OD 20 GAUGE WHITE GROMMET STYLE \$138 FIELD INSTALLED ACCESSORIES LOOSE CURTAIN PREMIUM 42" X 72" WHITE NYLON WTD \$118 LOOSE CURTAIN HEAVY DUTY 42" X 72" WHITE VINYL WTD \$96			
MOD INSTALL 30" SLIDE BAR / HS KIT \$411 MOD INSTALL STANDARD SYMMONS VALVE PACKAGE \$633 MOD INSTALL HANS GROHE THERMOSTATIC VALVE PACKAGE (XLT) \$501 MOD INSTALL POWERS VALVE PACKAGE (XLT) \$656 MOD RECESSED RECEIVER FLANGE-WILL ADD 2" TO OVERALL PRODUCT WIDTH \$222 CURTAIN RODS ROD 1" OD 20 GAUGE SS GROMMET STYLE \$71 ROD 1" OD 20 GAUGE WHITE GROMMET STYLE \$138 FIELD INSTALLED ACCESSORIES LOOSE CURTAIN PREMIUM 42" X 72" WHITE NYLON WTD \$118 LOOSE CURTAIN HEAVY DUTY 42" X 72" WHITE VINYL WTD \$96			
MOD INSTALL STANDARD SYMMONS VALVE PACKAGE \$633 MOD INSTALL HANS GROHE THERMOSTATIC VALVE PACKAGE (XLT) \$501 MOD INSTALL POWERS VALVE PACKAGE (XLT) \$656 MOD RECESSED RECEIVER FLANGE-WILL ADD 2" TO OVERALL PRODUCT WIDTH \$222 CURTAIN RODS ROD 1" OD 20 GAUGE SS GROMMET STYLE \$71 ROD 1" OD 20 GAUGE WHITE GROMMET STYLE \$138 FIELD INSTALLED ACCESSORIES LOOSE CURTAIN PREMIUM 42" X 72" WHITE NYLON WTD \$118 LOOSE CURTAIN HEAVY DUTY 42" X 72" WHITE VINYL WTD \$96			¥ · · · ·
MOD INSTALL HANS GROHE THERMOSTATIC VALVE PACKAGE (XLT) \$501 MOD INSTALL POWERS VALVE PACKAGE (XLT) \$656 MOD RECESSED RECEIVER FLANGE-WILL ADD 2" TO OVERALL PRODUCT WIDTH \$222 CURTAIN RODS ROD 1" OD 20 GAUGE SS GROMMET STYLE \$71 ROD 1" OD 20 GAUGE WHITE GROMMET STYLE \$138 FIELD INSTALLED ACCESSORIES LOOSE CURTAIN PREMIUM 42" X 72" WHITE NYLON WTD \$118 LOOSE CURTAIN HEAVY DUTY 42" X 72" WHITE VINYL WTD \$96		INSTALL 30" SLIDE BAR / HS KIT	
MOD INSTALL POWERS VALVE PACKAGE (XLT) \$656 MOD RECESSED RECEIVER FLANGE-WILL ADD 2" TO OVERALL PRODUCT WIDTH \$222 CURTAIN RODS ROD 1" OD 20 GAUGE SS GROMMET STYLE \$71 ROD 1" OD 20 GAUGE WHITE GROMMET STYLE \$138 FIELD INSTALLED ACCESSORIES LOOSE CURTAIN PREMIUM 42" X 72" WHITE NYLON WTD \$118 LOOSE CURTAIN HEAVY DUTY 42" X 72" WHITE VINYL WTD \$96			
MOD RECESSED RECEIVER FLANGE-WILL ADD 2" TO OVERALL PRODUCT WIDTH \$222 CURTAIN RODS ROD 1" OD 20 GAUGE SS GROMMET STYLE \$71 ROD 1" OD 20 GAUGE WHITE GROMMET STYLE \$138 FIELD INSTALLED ACCESSORIES LOOSE CURTAIN PREMIUM 42" X 72" WHITE NYLON WTD \$118 LOOSE CURTAIN HEAVY DUTY 42" X 72" WHITE VINYL WTD \$96		INSTALL HANS GROHE THERMOSTATIC VALVE PACKAGE (XLT)	
CURTAIN RODS ROD 1" OD 20 GAUGE SS GROMMET STYLE \$71 ROD 1" OD 20 GAUGE WHITE GROMMET STYLE \$138 FIELD INSTALLED ACCESSORIES LOOSE CURTAIN PREMIUM 42" X 72" WHITE NYLON WTD \$118 LOOSE CURTAIN HEAVY DUTY 42" X 72" WHITE VINYL WTD \$96	MOD	INSTALL POWERS VALVE PACKAGE (XLT)	\$656
ROD 1" OD 20 GAUGE SS GROMMET STYLE \$71 ROD 1" OD 20 GAUGE WHITE GROMMET STYLE \$138 FIELD INSTALLED ACCESSORIES LOOSE CURTAIN PREMIUM 42" X 72" WHITE NYLON WTD \$118 LOOSE CURTAIN HEAVY DUTY 42" X 72" WHITE VINYL WTD \$96		RECESSED RECEIVER FLANGE-WILL ADD 2" TO OVERALL PRODUCT WIDT	H \$222
ROD 1" OD 20 GAUGE WHITE GROMMET STYLE \$138 FIELD INSTALLED ACCESSORIES LOOSE CURTAIN PREMIUM 42" X 72" WHITE NYLON WTD \$118 LOOSE CURTAIN HEAVY DUTY 42" X 72" WHITE VINYL WTD \$96			
FIELD INSTALLED ACCESSORIES LOOSE CURTAIN PREMIUM 42" X 72" WHITE NYLON WTD \$118 LOOSE CURTAIN HEAVY DUTY 42" X 72" WHITE VINYL WTD \$96			
LOOSE CURTAIN PREMIUM 42" X 72" WHITE NYLON WTD \$118 LOOSE CURTAIN HEAVY DUTY 42" X 72" WHITE VINYL WTD \$96			\$138
LOOSE CURTAIN HEAVY DUTY 42" X 72" WHITE VINYL WTD \$96			
· · · · · · · · · · · · · · · · · · ·			7
ADDITIONAL ACCESSORIES AND SERVICES MAY BE AVAILABLE UPON REQUEST			\$96
	ADDITIONAL	ACCESSORIES AND SERVICES MAY BE AVAILABLE UPON REQUEST	

A 4136 IBS TAS

PHOTOGRAPH AT LEFT
ILLUSTRATES PACKAGE ONE
(HANDED BY VALVE WALL LEFT)

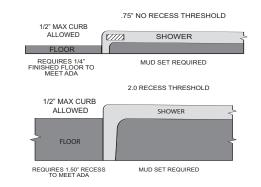
Premium Cast Acrylic

Five Year Warranty

Primary Applications:

- Healthcare
- College Dormitory
- Hospitality
- Schools
- Public Buildings

ADA Transfer Shower Threshold Requirements:



703B	rev. 09/25/07
A 4136 I TAS	
OD: 41.25" x 36.25" x 82.75"	
ID: 36" X 36" CENTER POINT	
WEIGHT: 160	
LOAD FACTOR: 1.06	
HANDED BY: VALVE WALL L/R	

Special Notes: This unit complies with TAS, ANSI Z124.2, ICC/ANSI A117.1, UPC, HUD, ASTM F462, ASTM E84, ADA, ABA, BOCA, SBCCI, NAHB

Warranty: Gelcoat models have a 3 year limited warranty. Acrylic models have a 5 year limited warranty. Pumps, parts, and accessories 1 year limited warranty. For further details please refer to the complete warranty section.

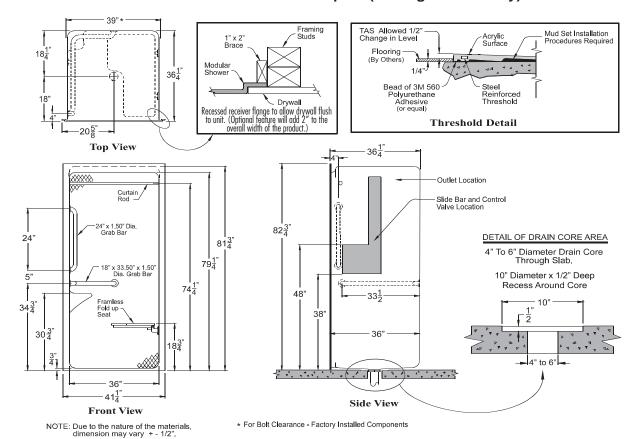
Due to the nature of the materials, dimensions may vary +/- 1/2".

DRAWING REQUEST MUST BE MADE FOR PACKAGE 2 DRAWING AND BULIT TO ORDER UNITS.



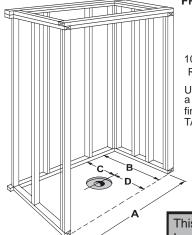
PACKAGE ONE - TAS/ANSI A 4136 IBS TAS

No modifications accepted (Packaged units only)



TAS/ANSI COMPLIANCE REQUIREMENTS

For TAS/ANSI compliance, unit requires return receiver flange to meet open floor space and unobstructed transfer. installed accessories must include L-grab bar and vertical S-grab bar, L-shaped fold up seat, pressure balancing mixing valve, hand-held shower with slide bar, vacuum breaker and 60" hose. Unit must be installed so threshold is no more than 1/2" above the finished floor. Unit and accessiories must be installed per TAS/ANSI and Praxis Guidelines.



FRAMING DIMENSIONS

Α*	В	С	D
41 <u>1</u> "	36 <u>1</u> "	18 <u>1</u> "	18"

10" Diameter x 1/2" Deep Recess Around Drain Core

Unit must be installed into a recessed pit -or- build up finished floor to comply with TAS threshold guidelines.

STANDARD FEATURES

- · Durable cast acrylic finish
- · Low threshold entry
- Corner accessory shelf
- Integral dome
- Molded receiver flange
- · HDPE fold up seat
- Stainless steel grab bars
- · Stainless steel curtain rod

STANDARD CODES

- ANSI 7124.2
- ASTM F463
- ASTM E84
- SBCCI
- NAHB
- UPC

TEXAS ACCESSIBILLITY STANDARD CODE

- TAS
- ICC/ANSI A117.1
- HUD/ADA
- UFAS

shower package

(when fully equipped) Unit configured with standard features, pressure balanced control valve and hand held

Confirm any requested loose accessories desired by circling the items on page one. Submittal drawing required for Prepackaged model. NO MODIFICATIONS ACCEPTED.

All built to order model configurations and submittal drawings must be ordered.

*With optional recess receiver flange, add 2"

This model included in the PRAXIS QUALITY INSTALLATION ASSURANCE PROGRAM. Important installation procedures **MUST** be followed for the fixture to be granted a warranty.

ATTENTION PLUMBING CONTRACTOR!!! THIS ORDER WILL NOT BE PROCESSED UNLESS THIS DOCUMENT IS SIGNED. DATED AND A CONTACT PHONE NUMBER OF THE PLUMBING CONTRACTOR IS PROVIDED. FOR ORDERS OF FOUR OR MORE UNITS, PARTICIPATION IN THE PRAXIS QUALITY INSTALLATION ASSURANCE PROGRAM IS MANDATORY FOR ACTIVATION OF PRODUCT WARRANTY.

Contact Phone Number: Signed: CONTRACTOR Date: CONTRACTOR

Praxis Quality Installation Assurance Program Information: Phone: (800)-759-7744 ext: 29. Customer Service: (800)-443-7269 Fax: (731)-925-0379

41" Acrylic Shower



Hamilton

MAS Transfer Showers ONE-PIECE DOMED ACRYLIC

703C- NO MO	DIFICATIONS TO PACKAGES. FOR BUILT TO ORDER UNIT, SELECT BASE UNIT AND	ACCESSORIES.
		.ist: \$2701
	ECESS BF THRESHOLD MUDSET	
Handed by	Valve Wall L/R WHITE PREMIUM CAST ACRYLIC	
Factory Ins	stalled Accessories (VALVE/SHOWER KIT NOT INCLUDED IN PKG1)	
L-BAR	33.5" x 18" x 1.25" PÉENED SS RADIUS	
SEAT	32" X 21" FRAMELESS WHITE PADDED RAD FOLD UP	
ROD	1" OD 20 GAUGE SS GROMMET STYLE	
FOR MAS COMPLIA	ANCE, INSTALLED ACCESSORIES MUST INCLUDE PEENED OR TEXTURED L-BA	R,
PADDED L-SEAT, P	RESSURE BALANCING MIXING VALVE, HAND-HELD SHOWER WITH SLIDE BA	R, VACUUM
	' HOSE. UNIT AND ACCESSORIES INSTALLED PER MAS AND PRAXIS INSTALL	.ATION &
WARRANTY GUIDE		
	ORDER BASE PLUS ACCESSORIES	
BASE UNIT 1:		.ist: \$1715
	IRESHOLD HEIGHT MUDSET	
	Valve Wall L/R	
	for Standard Accessories	
	TIONAL ACCESSORIES I	ist:
FINISHES		
	FINISH- PREMIUM CAST ACRYLIC: WHITE, BONE, BISCUIT	\$0
GRAB BARS		
L-BAR	33.5" x 18" x 1.25" PEENED SS RADIUS	\$168
L-BAR	33.5" x 18" x 1.25" TEXTURED WHITE RADIUS	\$349
	N LINE SEATS (REVISED ADA-ABA 2004)	
SEAT	32" X 21" FRAMELESS WHITE PADDED RAD FOLD UP	\$747
SEAT	32" X 14.5" WHITE PADDED W/LEGS	\$1281
FACTORY MOD		
MOD	VALVE DRILLING - SPECIFY HOLE SIZE	\$56
MOD	.75" NO RECESS BF THRESHOLD	\$111
MOD	2" BF THRESHOLD	\$0
MOD	ARMORSHIELD P3 PROTECTION	\$149
MOD	INSTALL 30" SLIDE BAR / HS KIT	\$411
MOD	INSTALL STANDARD SYMMONS VALVE PACKAGE	\$633
MOD	INSTALL HANS GROHE THERMOSTATIC VALVE PACKAGE (XLT)	\$501
MOD	INSTALL POWERS VALVE PACKAGE (XLT)	\$656
MOD	RECESSED RECEIVER FLANGE-WILL ADD 2" TO OVERALL PRODUCT WID	TH \$222
CURTAIN RODS		A
ROD	1" OD 20 GAUGE SS GROMMET STYLE	\$71
ROD	1" OD 20 GAUGE WHITE GROMMET STYLE	\$138
	D ACCESSORIES	6110
LOOSE	CURTAIN PREMIUM 42" X 72" WHITE NYLON WTD	\$118

A 4136 IBS MAS

PHOTOGRAPH AT LEFT ILLUSTRATES PACKAGE ONE (HANDED BY VALVE WALL LEFT)

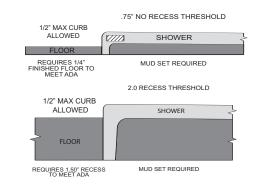
Premium Cast Acrylic

Five Year Warranty

Primary Applications:

- Healthcare
- College Dormitory
- Hospitality
- Schools
- Public Buildings

MAS Transfer Shower Threshold Requirements:



703C	rev. 09/25/07
A 4136 I MAS	
OD: 41.25" x 36.25" x 82.75"	
ID: 36" X 36" CENTER POINT	
WEIGHT: 160	
LOAD FACTOR: 1.06	
HANDED BY: VALVE WALL L/R	

Special Notes: This unit complies with MAS, ANSI Z124.2, NAHB, UPC, ASTM F462, ASTM E84.

CURTAIN HEAVY DUTY 42" X 72" WHITE VINYL WTD

ADDITIONAL ACCESSORIES AND SERVICES MAY BE AVAILABLE UPON REQUEST

Warranty: Gelcoat models have a 3 year limited warranty. Acrylic models have a 5 year limited warranty. Pumps, parts, and accessories 1 year limited warranty. For further details please refer to the complete warranty section.

Due to the nature of the materials, dimensions may vary +/- 1/2".

LOOSE

DRAWING REQUEST MUST BE MADE FOR PACKAGE 2 DRAWING AND BULIT TO ORDER UNITS.



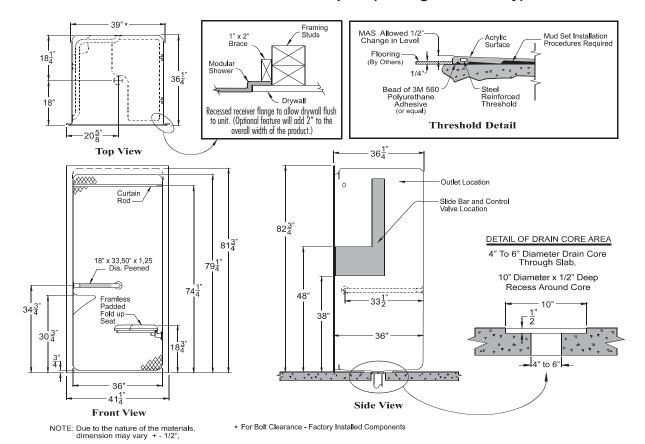
Hamilton Bathware/Praxis Companies, LLC.

435 Industrial Road, Savannah • Tennessee 38372 • Customer Service: 800.326.5489 • Fax: 888.246.0466 • www.hamiltonbathware.com

\$96

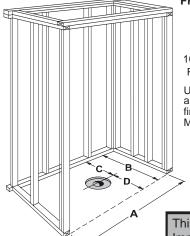
PACKAGE ONE - MAS A 4136 IBS MAS

No modifications accepted (Packaged units only)



MAS COMPLIANCE REQUIREMENTS

For MAS compliance, installed accessories must include peened L-grab bar, padded fold up seat, pressure balancing mixing valve, hand-held shower with 30" slide bar, vacuum breaker and 60" hose. Unit must be installed so threshold is no more than 1/2" above the finished floor. Unit and accessiories must be installed per MAS and Praxis Guidelines.



FRAMING DIMENSIONS

Α	۱*	В	С	D
41	<u>1"</u> 2	36 <u>1</u> "	18 <u>1</u> "	18"

10" Diameter x 1/2" Deep Recess Around Drain Core

Unit must be installed into a recessed pit -or- build up finished floor to comply with MAS threshold guidelines.

STANDARD FEATURES

- Durable cast acrylic finish
- Low threshold entry
- Corner accessory shelf
- Integral dome
- Padded fold up seat
- Stainless steel grab bars
- · Stainless steel curtain rod

STANDARD CODES

- ANSI 7124.2
- ASTM F463
- ASTM E84
- SBCCI
- NAHB
- UPC

MASSACHUSETTS ARCHITECTURAL ACCESS BOARD

MAS

(when fully equipped)
Unit configured with standard features, pressure balanced control valve and hand held shower package.

Confirm any requested loose accessories desired by circling the items on page one. Submittal drawing required for Prepackaged model. **NO MODIFICATIONS ACCEPTED.**

All built to order model configurations and submittal drawings must be ordered.

*With optional recess receiver flange, add 2"

This model included in the **PRAXIS QUALITY INSTALLATION ASSURANCE PROGRAM.**Important installation procedures **MUST** be followed for the fixture to be granted a warranty.

ATTENTION PLUMBING CONTRACTOR!!! THIS ORDER WILL NOT BE PROCESSED UNLESS THIS DOCUMENT IS SIGNED, DATED AND A CONTACT PHONE NUMBER OF THE PLUMBING CONTRACTOR IS PROVIDED. FOR ORDERS OF FOUR OR MORE UNITS, PARTICIPATION IN THE PRAXIS QUALITY INSTALLATION ASSURANCE PROGRAM IS MANDATORY FOR ACTIVATION OF PRODUCT WARRANTY.

Signed: CONTRACTOR Date: Contact Phone Number: CONTRACTOR

Praxis Quality Installation Assurance Program Information: Phone: (800)-759-7744 ext: 29. Customer Service: (800)-443-7269 Fax: (731)-925-0379

60" Gelcoat Tub Shower



Hamilton

ADA Tub Showers ONE-PIECE OPEN TOP GELCOAT

704A- NO M	ODIFICATIONS TO PACKAG	ES. FOR BUILT TO	ORDER UNIT, SELECT BA	ASE UNIT AND ACCESSORIES.
PKG ONE-ADA	/ANSI/TAS: G 609	2 TS IBS		List: \$1945
18" APRO	N	SHIM		
HANDED B	BY VALVE WALL L/R	WHITE PO	LYESTER GELCOAT FIN	ISH
Factory In	stalled Accessories (VAI	VE/SHOWER KI	T NOT INCLUDED IN F	PKG1)
S-BAR	24" X 1.5" SMOOTH	SS		
S-BAR	24" X 1.5" SMOOTH	SS		
S-BAR	24" X 1.5" SMOOTH	SS		
S-BAR	24" X 1.5" SMOOTH	SS		
S-BAR	24" X 1.5" SMOOTH	SS		
SEAT	27" X 15" WOODGR	AIN PHENOLIC F	OLD UP	
FOR ADA/ANSI/T	AS COMPLIANCE: SEAT A	T HEAD END OF	TUB SHALL BE PROVID	ED AND PERMANENTLY AND
CECURELY MOUNT	TED INCTALLED ACCECCO	DIEC MUCT INCI	LIDE OWN VERTICAL OF	AD DAD ON VALVE WALL OAD

SECURELY MOUNTED, INSTALLED ACCESSORIES MUST INCLUDE: 24" VERTICAL GRAB BAR ON VALVE WALL, 24"
GRAB BAR ON VALVE WALL, TWO 24" GRAB BARS ON BACK WALL, 12" MIN. GRAB BAR ON HEAD WALL,
PRESSURE BALANCING MIXING VALVE, HAND HELD SHOWER WITH SLIDE BAR, VACUUM BREAKER AND 60"
HOSE. THE UNIT AND ACCESSORIES MUST BE INSTALLED PER ADA/ANSI/TAS AND PRAXIS INSTALLATION AND
WARRANTY GUIDELINES.

BUILD TO					
BASE UNIT 1:	G 6092 TS I	List: \$824			
18" APROI	N SHIM				
Handed by	/ Valve Wall L/R				
Reinforced	for Standard Accessories				
BASE UNIT OP	TIONAL ACCESSORIES	List:			
FINISHES					
STANDARD	FINISH- POLYESTER GELCOAT FINISH: WHITE, BONE, BISCUIT	\$0			
GRAB BARS					
S-BAR	24" X 1.5" SMOOTH SS	\$128			
S-BAR	24" X 1.25" SMOOTH WHITE	\$154			
STANDARD SE	ATS (ATTACHED OR REMOVABLE)				
SEAT	27" X 15" WOODGRAIN PHENOLIC FOLD UP ATTACHED	\$481			
SEAT	28" X 15" WHITE TRI FOLD REMOVABLE	\$434			
FACTORY MOD	DIFICATIONS				
MOD	WHIRLPOOL SYSTEM WITH 3/4 HORSE POWER AND 4 JETS	\$562			
MOD	VALVE DRILLING - SPECIFY HOLE SIZE	\$56			
MOD	INSTALL STANDARD SYMMONS VALVE PACKAGE	\$633			
MOD	INSTALL HANS GROHE THERMOSTATIC VALVE PACKAGE (XLT)	\$501			
MOD	INSTALL POWERS VALVE PACKAGE (XLT)	\$656			
MOD	INSTALL 30" SLIDE BAR / HS KIT	\$411			
MOD	ARMORSHIELD P3 PROTECTION	\$149			
MOD	TUBGUARD P3 PROTECTION 60" TUB SHOWER	\$86			
MOD	2" STANDARD ROUGH (17" APRON)	\$56			
CURTAIN ROD	S				
ROD	CURTAIN ROD U CUP HOLDER PAIR	\$14			
ROD	1" OD 20 GAUGE SS	\$71			
ROD	1" OD 20 GAUGE WHITE	\$138			
FIELD INSTALLED ACCESSORIES					
LOOSE	CURTAIN HEAVY DUTY 66" X 72" WHITE VINYL	\$119			
LOOSE	TUBGUARD P3 PRO FIELD INST - STANDARD 60" TUB SHOWER	\$89			
ADDITIONAL ACC	ESSORIES AND SERVICES MAY BE AVAILABLE UPON REQUEST				



G 6092 TS IBS

PHOTOGRAPH AT LEFT
ILLUSTRATES PACKAGE ONE
(HANDED BY VALVE WALL LEFT)

Sanitary Grade Polyester Gelcoat Three Year Warranty

Primary Applications:

- Healthcare
- College Dormitory
- Hospitality
- Schools
- Assisted Living

WELL INFORMATION

W	/ELL DEPTH: 11.25"
W	/ELL L TO R: 48"
W	/ELL FRONT TO BACK: 22.5"
G	ALLONS TO OVERFLOW: 58
SL	OPE OF DRAIN: .375" per ft.

704A	rev. 09/25/07
G 6092 TS I	
OD: 60" x 32.25" x 77.5"	
3" ABOVE FLOOR ROUGH	
WEIGHT: 170	
LOAD FACTOR: 1.13	
HANDED BY: VALVE WALL L/R	

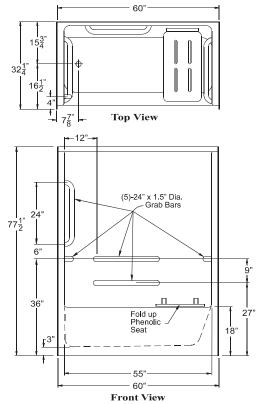
Special Notes: This unit complies with ANSI Z124.1, ICC/ ANSI A117.1, UPC, HUD, ASTM F462, ASTM E84, ADA, ABA, SBCCI, NAHB, UFAS. Warranty: Gelcoat models have a 3 year limited warranty. Acrylic models have a 5 year limited warranty. Pumps, parts, and accessories 1 year limited warranty. For further details please refer to the complete warranty section. Due to the nature of the materials, dimensions may vary +/- 1/2". DRAWING REQUEST MUST BE MADE FOR PACKAGE 2 DRAWING AND BULIT TO ORDER UNITS.

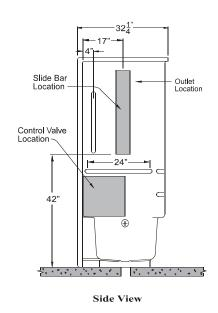


Hamilton Bathware/Praxis Companies, LLC.

PACKAGE ONE - ADA/ANSI/TAS G 6092 TS IBS

No modifications accepted (Packaged units only)

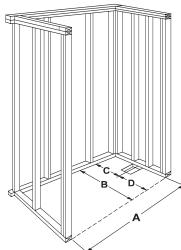




NOTE: Due to the nature of the materials, dimension may vary + - 1/2".

ADA/TAS COMPLIANCE REQUIREMENTS

For ADA/TAS compliance: seat securely mounted at head end, one horizontal grab bar mounted on the valve wall, two horizontal grab bars mounted on the back wall, one horizontal grab bar mounted on the head wall and one vertical grab bar mounted on the valve wall near the entry. Pressure balancing mixing valve, hand held shower with slide bar, vacuum breaker and 60" hose. Unit and accessories must be installed per ADA/TAS and Praxis guidlines.



FRAMING DIMENSIONS

Α	В	С	D
60 <u>1</u> "	32 <u>1</u> "	$15\frac{3}{4}$	16 <u>1"</u>

6" x 6" minimum opening in floor for drain connection

STANDARD FEATURES

- High gloss gelcoat finish
- One piece design
- Phenolic fold up seat
- Stainless steel grab bars

STANDARD CODES

- ANSI Z124.1
- ASTM F463
- ASTM E84
- ASTIVI EO
- SBCCI
- NAHB
- UPC

ADA CODES

- ICC/ANSI A117.1
- HUD/ADA
- UFAS
- TAS

(when fully equipped)
Unit configured with standard

Unit configured with standard features, pressure balanced control valve and hand held shower package.

Confirm any requested loose accessories desired by circling the items on page one. Submittal drawing required for Prepackaged model. **NO MODIFICATIONS ACCEPTED.**All built to order model configurations and submittal drawings must be ordered.

UPC/SKU NUMBERS Left Hand Valve: _____ Right Hand Valve: ____

ATTENTION PLUMBING CONTRACTOR!!! THIS ORDER WILL NOT BE PROCESSED UNLESS THIS DOCUMENT IS SIGNED, DATED AND A CONTACT PHONE NUMBER OF THE PLUMBING CONTRACTOR IS PROVIDED.

Signed: CONTRACTOR Date: Contact Phone Number: CONTRACTOR

Customer Service: (800)-443-7269 Fax: (731)-925-0379

60" Gelcoat Tub/Shower



Hamilton

	nowers ONE-PIECE OPEN TOP GELCOAT DIFFICATIONS TO PACKAGES. FOR BUILT TO ORDER UNIT, SELECT BASE UNIT	AND ACCECCODIC
	DIFICATIONS TO PACKAGES. FOR BUILT TO URDER UNIT, SELECT BASE UNIT E G 6092 TS IBS MAS	List: \$1490
18" APRON		LIST: \$1490
	/ VALVE WALL L/R WHITE POLYESTER GELCOAT FINISH	
S-BAR	talled Accessories (VALVE/SHOWER KIT NOT INCLUDED IN PKG1) 48" X 1.25" PEENED SS	
	48" X 1.25" PEENED SS	
S-BAR	28" X 15" WHITE TRI FOLD REMOVABLE	
SEAT COMPLIA		WIDED AND CECUDELY
	INCE: TRI FULD REMUVABLE SEAT AT HEAD END OF TUB SHALL BE PRO LED ACCESSORIES MUST INCLUDE: TWO 48" PEENED OR TEXTURED G	
	ALANCING MIXING VALVE, HAND HELD SHOWER WITH SLIDE BAR, VA	
	ND ACCESSORIES INSTALLED PER MAS & PRAXIS INSTALLATION & WA ORDER BASE PLUS ACCESSORIES	KKANTY GUIDELINES.
		11 . 6777
BASE UNIT 1:		List: \$777
18" APRON	· · · · · · · · · · · · · · · · · · ·	
	Valve Wall L/R	
	for Standard Accessories	
	TONAL ACCESSORIES	List:
FINISHES		
	FINISH- POLYESTER GELCOAT FINISH: WHITE, BONE, BISCUIT	\$0
GRAB BARS		
S-BAR	48" X 1.25" PEENED SS	\$139
S-BAR	48" X 1.25" TEXTURED WHITE	\$329
STANDARD SEA	TS (REMOVABLE)	
SEAT	28" X 15" WHITE TRI FOLD REMOVABLE	\$434
FACTORY MOD		
MOD	WHIRLPOOL SYSTEM WITH 3/4 HORSE POWER AND 4 JETS	\$562
MOD	VALVE DRILLING - SPECIFY HOLE SIZE	\$56
MOD	INSTALL STANDARD SYMMONS VALVE PACKAGE	\$633
MOD	INSTALL HANS GROHE THERMOSTATIC VALVE PACKAGE (XLT)	\$501
MOD	INSTALL POWERS VALVE PACKAGE (XLT)	\$656
MOD	INSTALL 30" SLIDE BAR / HS KIT	\$411
MOD	ARMORSHIELD P3 PROTECTION	\$149
MOD	TUBGUARD P3 PROTECTION 60" TUB SHOWER	\$86
MOD	2" STANDARD ROUGH (17" APRON)	\$56
CURTAIN RODS		
ROD	CURTAIN ROD U CUP HOLDER PAIR	\$14
ROD	1" OD 20 GAUGE SS	\$71
ROD	1" OD 20 GAUGE WHITE	\$138
FIELD INSTALLE	D ACCESSORIES	
LOOSE	CURTAIN HEAVY DUTY 66" X 72" WHITE VINYL	\$119
LOOSE	TUBGUARD P3 PRO FIELD INST - STANDARD 60" TUB SHOWER	\$89



G 6092 TS IBS MAS

PHOTOGRAPH AT LEFT **ILLUSTRATES PACKAGE ONE** (HANDED BY VALVE WALL LEFT)

Sanitary Grade Polyester **Gelcoat** Three Year Warranty

Primary Applications:

- Healthcare
- College Dormitory
- Hospitality
- Schools
- Assisted Living

WELL INFORMATION

WELL DEPTH: 11.25"
WELL L TO R: 48"
WELL FRONT TO BACK: 22.5"
GALLONS TO OVERFLOW: 58
SLOPE OF DRAIN: .375" per ft.
•

704B	rev. 09/25/07
G 6092 TS I MAS	
OD: 60" x 32.25" x 77.5"	
3" ABOVE FLOOR ROUGH	
WEIGHT: 170	
LOAD FACTOR: 1.13	
HANDED BY: VALVE WALL L/R	

Special Notes: This unit complies with MAS, ANSI Z124.1, NAHB, UPC, ASTM F462, ASTM E84.

ADDITIONAL ACCESSORIES AND SERVICES MAY BE AVAILABLE UPON REQUEST

Warranty: Gelcoat models have a 3 year limited warranty. Acrylic models have a 5 year limited warranty. Pumps, parts, and accessories 1 year limited warranty. For further details please refer to the complete warranty section.

Due to the nature of the materials, dimensions may vary +/- 1/2".

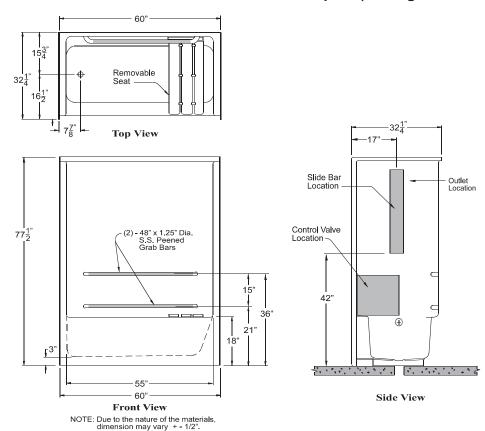
DRAWING REQUEST MUST BE MADE FOR PACKAGE 2 DRAWING AND BULIT TO ORDER UNITS.



Hamilton Bathware/Praxis Companies, LLC.

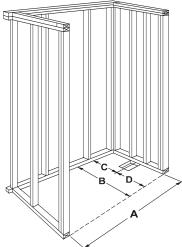
PACKAGE ONE - MAS G 6092 TS IBS MAS

No modifications accepted (Packaged units only)



MAS COMPLIANCE REQUIREMENTS

For MAS compliance installed accessories must include: Removable seat at head end, two peened horizontal grab bars on the back wall, pressure balancing mixing valve, hand held shower with 30" slide bar, vacuum breaker and 60" hose. Unit and accessories must be installed per MAS and Praxis guidlines.



FRAMING DIMENSIONS

Α	В	C	D
60 <u>1</u> "	32 <u>1</u> "	15 <u>3</u> "	16 <u>1</u> "

6" x 6" minimum opening in floor for drain connection

STANDARD FEATURES

- High gloss gelcoat finish
- One piece design
- Tri-fold Removable seat
- Stainless steel grab bars

STANDARD CODES

- ANSI Z124.1
- ASTM F463
- ASTM E84
- SBCCI
- NAHB
- UPC

MASSACHUSETTS ARCHITECTURAL ACCESS BOARD

MAS

(when fully equipped)
Unit configured with standard features, pressure balanced control valve and hand held shower package.

Confirm any requested loose accessories desired by circling the items on page one. Submittal drawing required for Prepackaged model. **NO MODIFICATIONS ACCEPTED.**

All built to order model configurations and submittal drawings must be ordered.

UPC/SKU NUMBERS Left Hand Valve: ______ Right Hand Valve: _____

ATTENTION PLUMBING CONTRACTOR!!! THIS ORDER WILL NOT BE PROCESSED UNLESS THIS DOCUMENT IS SIGNED, DATED AND A CONTACT PHONE NUMBER OF THE PLUMBING CONTRACTOR IS PROVIDED.

Signed:	CONTRACTOR	Date:		Contact Phone Number:	CONTRACTOR
---------	------------	-------	--	-----------------------	------------

Customer Service: (800)-443-7269 Fax: (731)-925-0379

60" Gelcoat Tub/Shower



Hamilton

ADA Tub Showers ONE-PIECE OPEN TOP GELCOAT

705A- NO MO	DIFICATIONS TO PACKAG	ES. FOR BUILT TO OR	DER UNIT, SELECT BASE UNIT	T AND ACCESSORIES.
PKG 1-ADA/A	NSI/TAS: G 3260 T	S IBS		List: \$1945
18" APRON	l	SHIM		
HANDED B	Y VALVE WALL L/R	WHITE POLYE	STER GELCOAT FINISH	
Factory Ins	italled Accessories (VAL	VE/SHOWER KIT N	OT INCLUDED IN PKG1)	
S-BAR	24" X 1.5" SMOOTH	SS		
S-BAR	24" X 1.5" SMOOTH	SS		
S-BAR	24" X 1.5" SMOOTH	SS		
S-BAR	24" X 1.5" SMOOTH	SS		
S-BAR	24" X 1.5" SMOOTH	SS		
SEAT	27" X 15" WOODGR/	AIN PHENOLIC FOL	D UP	
FOR ADA/ANSI/TA	AS COMPLIANCE: SEAT AT	THEAD END OF TUE	SHALL BE PROVIDED AND	PERMANENTLY AND

SECURELY MOUNTED, INSTALLED ACCESSORIES MUST INCLUDE: 24" VERTICAL GRAB BAR ON VALVE WALL, 24" GRAB BAR ON VALVE WALL, TWO 24" GRAB BARS ON BACK WALL, 12" MIN. GRAB BAR ON HEAD WALL PRESSURE BALANCING MIXING VALVE, HAND HELD SHOWER WITH SLIDE BAR, VACUUM BREAKER AND 60" HOSE. THE UNIT AND ACCESSORIES MUST BE INSTALLED PER ADA/ANSI/TAS AND PRAXIS INSTALLATION AND

WARRANTY GUIDELINES.

BUILD TO		
BASE UNIT 1:	G 3260 TS I	List: \$824
18" APRO	N SHIM	
Handed b	y Valve Wall L/R	
Reinforced	for Standard Accessories	
BASE UNIT OP	TIONAL ACCESSORIES	List:
FINISHES		
) FINISH- POLYESTER GELCOAT FINISH: WHITE, BONE, BISCUIT	\$0
GRAB BARS		
S-BAR	24" X 1.5" SMOOTH SS	\$128
S-BAR	24" X 1.25" SMOOTH WHITE	\$154
	ATS (ATTACHED OR REMOVABLE)	
SEAT	27" X 15" WOODGRAIN PHENOLIC FOLD UP ATTACHED	\$481
SEAT	28" X 15" WHITE TRI FOLD REMOVABLE	\$434
FACTORY MOI		
MOD	WHIRLPOOL SYSTEM WITH 3/4 HORSE POWER AND 4 JETS	\$562
MOD	VALVE DRILLING - SPECIFY HOLE SIZE	\$56
MOD	INSTALL STANDARD SYMMONS VALVE PACKAGE	\$633
MOD	INSTALL HANS GROHE THERMOSTATIC VALVE PACKAGE (XLT)	\$501
MOD	INSTALL POWERS VALVE PACKAGE (XLT)	\$656
MOD	INSTALL 30" SLIDE BAR / HS KIT	\$411
MOD	ARMORSHIELD P3 PROTECTION	\$149
MOD	TUBGUARD P3 PROTECTION 60" TUB SHOWER	\$86
CURTAIN ROD	S	
ROD	CURTAIN ROD U CUP HOLDER PAIR	\$14
ROD	1" OD 20 GAUGE SS	\$71
ROD	1" OD 20 GAUGE WHITE	\$138
FIELD INSTALL	ED ACCESSORIES	
LOOSE	CURTAIN HEAVY DUTY 66" X 72" WHITE VINYL	\$119
LOOSE	TUBGUARD P3 PRO FIELD INST - STANDARD 60" TUB SHOWER	\$89
ADDITIONAL ACC	ESSORIES AND SERVICES MAY BE AVAILABLE UPON REQUEST	



G 3260 TS IBS

PHOTOGRAPH AT LEFT ILLUSTRATES PACKAGE ONE (HANDED BY VALVE WALL RIGHT)

Sanitary Grade Polyester Gelcoat **Three Year Warranty**

Primary Applications:

- Healthcare
- College Dormitory
- Hospitality
- Schools
- Assisted Living

WELL INFORMATION

WELL DEPTH: 9.5'	7
WELL L TO R: 48"	
WELL FRONT TO	BACK: 18"
GALLONS TO OV	ERFLOW: 42
SLOPE OF DRAIN	: .375" per ft.

705A	rev. 09/25/07
G 3260 TS I	
OD: 60" x 32.375" x 76.75"	
4.125" ABOVE FLOOR ROUGH	
WEIGHT: 170	
LOAD FACTOR: 1.13	
HANDED BY: VALVE WALL L/R	

Special Notes: This unit complies with ANSI Z124.1, ICC/ ANSI A117.1, UPC, HUD, ASTM F462, ASTM E84, ADA, ABA, SBCCI, NAHB, UFAS. Warranty: Gelcoat models have a 3 year limited warranty. Acrylic models have a 5 year limited warranty. Pumps, parts, and accessories 1 year limited warranty. For further details please refer to the complete warranty section. Due to the nature of the materials, dimensions may vary +/- 1/2"

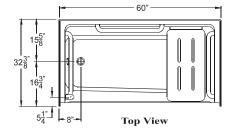
DRAWING REQUEST MUST BE MADE FOR PACKAGE 2 DRAWING AND BULIT TO ORDER UNITS.

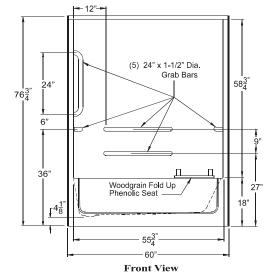


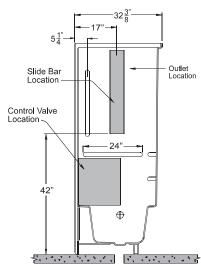
Hamilton Bathware/Praxis Companies, LLC.

PACKAGE ONE - ADA/ANSI/TAS G 3260 TS IBS

No modifications accepted (Packaged units only)





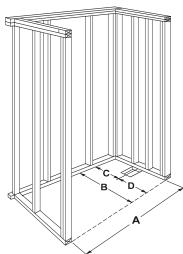


Side View

NOTE: Due to the nature of the materials, dimension may vary + - 1/2".

ADA/TAS COMPLIANCE REQUIREMENTS

For ADA/TAS compliance: seat securely mounted at head end, one horizontal grab bar mounted on the valve wall, two horizontal grab bars mounted on the back wall, one horizontal grab bar mounted on the head wall and one vertical grab bar mounted on the valve wall near the entry. Pressure balancing mixing valve, hand held shower with slide bar, vacuum breaker and 60" hose. Unit and accessories must be installed per ADA/TAS and Praxis guidlines.



FRAMING DIMENSIONS

Α	В	С	D
60 <u>1</u> "	32 <u>3</u> "	15 <u>5</u> "	16 <u>3</u> "

6" x 6" minimum opening in floor for drain connection

STANDARD FEATURES

- High gloss gelcoat finish
- One piece design
- Phenolic fold up seat
- Stainless steel grab bars

STANDARD CODES

- ANSI Z124.1
- ASTM F463
- ASTM E84
- SBCCI
- NAHB
- UPC

ADA CODES

- ICC/ANSI A117.1
- HUD/ADA
- UFAS
- TAS

(when fully equipped)
Unit configured with standard

features, pressure balanced control valve and hand held shower package.

Confirm any requested loose accessories desired by circling the items on page one. Submittal drawing required for Prepackaged model. **NO MODIFICATIONS ACCEPTED.**

All built to order model configurations and submittal drawings must be ordered.

UPC/SKU NUMBERS Left Hand Valve: _____ Right Hand Valve: _____

ATTENTION PLUMBING CONTRACTOR!!! THIS ORDER WILL NOT BE PROCESSED UNLESS THIS DOCUMENT IS SIGNED, DATED AND A CONTACT PHONE NUMBER OF THE PLUMBING CONTRACTOR IS PROVIDED.

igned: CONTRACTOR	Date:	Contact Phone Number:	CONTRACTOR
-------------------	-------	-----------------------	------------

Customer Service: (800)-443-7269 Fax: (731)-925-0379

60" Gelcoat Tub/Shower



Hamilton

MAS Tub Showers ONE-PIECE OPEN TOP GELCOAT

705B- NO MODIFICATIONS TO PACKAGES. FOR BUILT TO ORDER UNIT, SELECT BA	ASE UNIT AND ACCESSORIES.
PKG 1-MAS: G 3260 TS IBS MAS	List: \$1490
18" APRON SHIM	
HANDED BY VALVE WALL L/R WHITE POLYESTER GELCOAT FIN	ISH
Factory Installed Accessories (VALVE/SHOWER KIT NOT INCLUDED IN I	PKG1)
S-BAR 48" X 1.25" PEENED SS	
S-BAR 48" X 1.25" PEENED SS	
SEAT 28" X 15" WHITE TRI FOLD REMOVABLE	
FOR MAS COMPLIANCE: TRI FOLD REMOVABLE SEAT AT HEAD END OF TUB SHALL	BE PROVIDED AND SECURELY
MOUNTED, INSTALLED ACCESSORIES MUST INCLUDE: TWO 48" PEENED OR TEXT	URED GRAB BARS ON BACK
WALL, PRESSURE BALANCING MIXING VALVE, HAND HELD SHOWER WITH SLIDE I	BAR, VACUUM BREAKER AND
60" HOSE. UNIT AND ACCESSORIES INSTALLED PER MAS & PRAXIS INSTALLATIO	N & WARRANTY GUIDELINES.
RILLID TO ORDER RASE PLUS ACCESSORIE	C

BUILD TO	AND ACCESSURIES INSTALLED PER MAS & PRAXIS INSTALLATION & WA	RRANTT GUIDLLINES.
BASE UNIT 1:	G 3260 TS I MAS	List: \$777
18" APRO	N SHIM	
Handed b	y Valve Wall L/R	
	for Standard Accessories	
BASE UNIT OP	TIONAL ACCESSORIES	List:
FINISHES		
STANDARD	FINISH- POLYESTER GELCOAT FINISH: WHITE, BONE, BISCUIT	\$0
GRAB BARS		
S-BAR	24" X 1.25" PEENED SS	\$136
S-BAR	24" X 1.25" TEXTURED WHITE	\$157
S-BAR	48" X 1.25" PEENED SS	\$139
S-BAR	48" X 1.25" TEXTURED WHITE	\$329
STANDARD SE	ATS (REMOVABLE)	
SEAT	28" X 15" WHITE TRI FOLD REMOVABLE	\$434
FACTORY MOI	DIFICATIONS	
MOD	WHIRLPOOL SYSTEM WITH 3/4 HORSE POWER AND 4 JETS	\$562
MOD	VALVE DRILLING - SPECIFY HOLE SIZE	\$56
MOD	INSTALL STANDARD SYMMONS VALVE PACKAGE	\$633
MOD	INSTALL HANS GROHE THERMOSTATIC VALVE PACKAGE (XLT)	\$501
MOD	INSTALL POWERS VALVE PACKAGE (XLT)	\$656
MOD	INSTALL 30" SLIDE BAR / HS KIT	\$411
MOD	ARMORSHIELD P3 PROTECTION	\$149
MOD	TUBGUARD P3 PROTECTION 60" TUB SHOWER	\$86
CURTAIN ROD	S	
ROD	CURTAIN ROD U CUP HOLDER PAIR	\$14
ROD	1" OD 20 GAUGE SS	\$71
ROD	1" OD 20 GAUGE WHITE	\$138
FIELD INSTALL	ED ACCESSORIES	
LOOSE	CURTAIN HEAVY DUTY 66" X 72" WHITE VINYL	\$119
LOOSE	TUBGUARD P3 PRO FIELD INST - STANDARD 60" TUB SHOWER	\$89
ADDITIONAL ACC	ESSORIES AND SERVICES MAY BE AVAILABLE UPON REQUEST	

G 3260 TS IBS MAS

PHOTOGRAPH AT LEFT
ILLUSTRATES PACKAGE ONE
(HANDED BY VALVE WALL RIGHT)

Sanitary Grade Polyester Gelcoat Three Year Warranty

Primary Applications:

- Healthcare
- College Dormitory
- Hospitality
- Schools
- Assisted Living

WELL INFORMATION

WELL D	DEPTH: 9.5"
WELL L	TO R: 48"
WELL F	RONT TO BACK: 18"
GALLO	NS TO OVERFLOW: 42
SLOPE	OF DRAIN: .375" per ft.
	-

705B	rev. 09/25/07
G 3260 TS I MAS	
OD: 60" x 32.375" x 76.75"	
4.125" ABOVE FLOOR ROUGH	
WEIGHT: 170	
LOAD FACTOR: 1.3	
HANDED BY: VALVE WALL L/R	

*UNIT IS NOT AVAILABLE IN THE SOUTHERN MARKET. SEE COMPARABLE UNIT G 6092 TS MAS.

Special Notes: This unit complies with MAS, ANSI Z124.1, NAHB, UPC, ASTM F462, ASTM E84.

Warranty: Gelcoat models have a 3 year limited warranty. Acrylic models have a 5 year limited warranty. Pumps, parts, and accessories 1 year limited warranty. For further details please refer to the complete warranty section.

Due to the nature of the materials, dimensions may vary +/- 1/2".

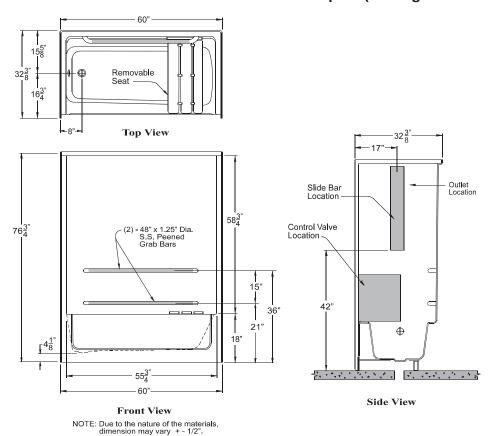
DRAWING REQUEST MUST BE MADE FOR PACKAGE 2 DRAWING AND BULIT TO ORDER UNITS.



Hamilton Bathware/Praxis Companies, LLC.

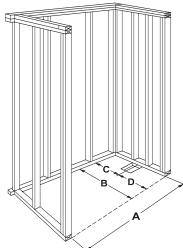
PACKAGE ONE - MAS G 3260 TS IBS MAS

No modifications accepted (Packaged units only)



MAS COMPLIANCE REQUIREMENTS

For MAS compliance installed accessories must include: Removable seat at head end, two peened horizontal grab bars on the back wall, pressure balancing mixing valve, hand held shower with 30" slide bar, vacuum breaker and 60" hose. Unit and accessories must be installed per MAS and Praxis guidlines.



FRAMING DIMENSIONS

Α	В	С	D
60 <u>1</u> "	32 <u>3</u> "	15 <u>5</u> "	16 <u>3</u> "

6" x 6" minimum opening in floor for drain connection

STANDARD FEATURES

- High gloss gelcoat finish
- One piece design
- Tri-fold Removable seat
- Stainless steel grab bars

STANDARD CODES

- ANSI Z124.1
- ASTM F463
- ASTM E84
- SBCCI
- NAHB
- UPC

MASSACHUSETTS ARCHITECTURAL ACCESS BOARD

MAS

(when fully equipped)
Unit configured with standard features, pressure balanced control valve and hand held shower package.

Confirm any requested loose accessories desired by circling the items on page one. Submittal drawing required for Prepackaged model. **NO MODIFICATIONS ACCEPTED.**All built to order model configurations and submittal drawings must be ordered.

UPC/SKU NUMBERS Left Hand Valve: _____ Right Hand Valve:____

ATTENTION PLUMBING CONTRACTOR!!! THIS ORDER WILL NOT BE PROCESSED UNLESS THIS DOCUMENT IS SIGNED, DATED AND A CONTACT PHONE NUMBER OF THE PLUMBING CONTRACTOR IS PROVIDED.

Signed. CONTRACTOR Date. Schlact Findie Number. CONTRACTOR	Signed:	CONTRACTOR	Date:		Contact Phone Number:	CONTRACTOR
--	---------	------------	-------	--	-----------------------	------------

Customer Service: (800)-443-7269 Fax: (731)-925-0379

62" Gelcoat Shower



Hamilton

ADA / ANSI Roll-In Showers ONE-PIECE GELCOAT

706A- NO MODIFICATIONS TO PACKAGES. FOR BUILT TO ORDER UNIT, SELECT BASE	SE UNIT AND ACCESSORIES.
PKG ONE-ADA/ANSI: G 6239 IBS	List: \$1950
.75" NO RECESS BF THRESHOLD MUDSET	
Handed by SEAT L/R WHITE POLYESTER GELCOAT FINIS	
Factory Installed Accessories (VALVE/SHOWER KIT NOT INCLUDED IN PI	(G1)
L-BAR 37" X 33" X 1.5" SMOOTH SS	
SEAT 32" X 21" FRAMELESS WHITE HDPE FOLD UP	
FOR ADA/ANSI COMPLIANCE WITH SEAT: INSTALLED ACCESSORIES MUST INCLUDE	: L-SEAT, L-BAR, PRESSURE
BALANCING MIXING VALVE, HAND HELD SHOWER WITH SLIDE BAR (BACK WALL, W	/ITH IN REACH OF SEATED
USER), VACUUM BREAKER AND 60" HOSE. UNIT AND ACCESSORIES INSTALLED PE	R ADA/ANSI & PRAXIS
INSTALLATION & WARRANTY GUIDELINES.	
PKG TWO-ADA/ANSI: G 6239 IB	List: \$1308
.75" NO RÉCESS BF THRESHOLD MUDSET	· · · · · · · · · · · · · · · · · · ·
.75" NO RÉCESS BF THRESHOLD MUDSET Handed by CENTER DRAIN WHITE POLYESTER GELCOAT FINI:	SH .
.75" NO RÉCESS BF THRESHOLD MUDSET Handed by CENTER DRAIN WHITE POLYESTER GELCOAT FINI: Factory Installed Accessories (VALVE/SHOWER KIT NOT INCLUDED IN PI	5H (G2)
.75" NO RÉCESS BF THRESHOLD MUDSET Handed by CENTER DRAIN WHITE POLYESTER GELCOAT FINI: Factory Installed Accessories (VALVE/SHOWER KIT NOT INCLUDED IN PI U-BAR 33.5" X 60.5" 33.5" X 1.5" SMOOTH SS W/ CENTER FLAN	GE GE
.75" NO RÉCESS BF THRESHOLD MUDSET Handed by CENTER DRAIN WHITE POLYESTER GELCOAT FINI: Factory Installed Accessories (VALVE/SHOWER KIT NOT INCLUDED IN PI U-BAR 33.5" X 60.5" 33.5" X 1.5" SMOOTH SS W/ CENTER FLAN FOR ADA/ANSI COMPLIANCE LESS SEAT:INSTALLED ACCESSORIES MUST INCLUDE:	SH (G2) GE U-BAR, PRESSURE
.75" NO RÉCESS BF THRESHOLD MUDSET Handed by CENTER DRAIN WHITE POLYESTER GELCOAT FINI: Factory Installed Accessories (VALVE/SHOWER KIT NOT INCLUDED IN PI U-BAR 33.5" X 60.5" 33.5" X 1.5" SMOOTH SS W/ CENTER FLAN FOR ADA/ANSI COMPLIANCE LESS SEAT:INSTALLED ACCESSORIES MUST INCLUDE: BALANCING MIXING VALVE, HAND HELD SHOWER WITH SLIDE BAR (ON ANY WALL	GH (G2) GE U-BAR, PRESSURE), VACUUM BREAKER AND
.75" NO RÉCESS BF THRESHOLD MUDSET Handed by CENTER DRAIN WHITE POLYESTER GELCOAT FINI: Factory Installed Accessories (VALVE/SHOWER KIT NOT INCLUDED IN PI U-BAR 33.5" X 60.5" 33.5" X 1.5" SMOOTH SS W/ CENTER FLAN FOR ADA/ANSI COMPLIANCE LESS SEAT:INSTALLED ACCESSORIES MUST INCLUDE: BALANCING MIXING VALVE, HAND HELD SHOWER WITH SLIDE BAR (ON ANY WALL 60" HOSE. UNIT AND ACCESSORIES INSTALLED PER ADA/ANSI & PRAXIS INSTALL.	GH (G2) GE U-BAR, PRESSURE), VACUUM BREAKER AND
.75" NO RÉCESS BF THRESHOLD MUDSET Handed by CENTER DRAIN WHITE POLYESTER GELCOAT FINI: Factory Installed Accessories (VALVE/SHOWER KIT NOT INCLUDED IN PI U-BAR 33.5" X 60.5" 33.5" X 1.5" SMOOTH SS W/ CENTER FLAN FOR ADA/ANSI COMPLIANCE LESS SEAT:INSTALLED ACCESSORIES MUST INCLUDE: BALANCING MIXING VALVE, HAND HELD SHOWER WITH SLIDE BAR (ON ANY WALL	GH (G2) GE U-BAR, PRESSURE), VACUUM BREAKER AND

BUILD TO	ORDER BASE PLUS ACCESSORIES	
BASE UNIT 1:	G 6239 I	List: \$978
SPECIFY TH	HRESHOLD HEIGHT MUDSET Handed by CENTER DRAI	IN OR SEAT L/R
Reinforced	for Standard Accessories	,
BASE UNIT OP	TIONAL ACCESSORIES	List:
FINISHES		
	FINISH- POLYESTER GELCOAT FINISH: WHITE, BONE, BISCUIT	\$0
GRAB BARS		
L-BAR	37" X 33" X 1.5" SMOOTH SS	\$224
L-BAR	37" X 33" X 1.25" SMOOTH WHITE CC	\$235
U-BAR	33.5" X 60.5" 33.5" X 1.5" SMOOTH SS W/ CENTER FLANGE	\$386
U-BAR	33.5" X 60.5" 33.5" X 1.25" SMOOTH WHITE W/ CENTER FLANGE	\$487
INSIDE CURTAI	IN LINE SEATS (REVISED ADA-ABA 2004) 32" X 21" FRAMELESS WHITE HDPE FOLD UP	
SEAT	32" X 21" FRAMELESS WHITE HDPE FOLD UP	\$747
SEAT	32" X 21" FRAMELESS WHITE PADDED FOLD UP	\$747
SEAT	32" X 21" FRAMELESS WOODGRAIN PHENOLIC FOLD UP	\$747
FACTORY MOD	DIFICATIONS	
MOD	VALVE DRILLING - SPECIFY HOLE SIZE	\$56
MOD	2" BF THRESHOLD	\$0
MOD	.75" NO RECESS BF THRESHOLD	\$111
MOD	INSTALL STANDARD SYMMONS VALVE PACKAGE	\$633
MOD	INSTALL HANS GROHE THERMOSTATIC VALVE PACKAGE (XLT)	\$501
MOD	INSTALL POWERS VALVE PACKAGE (XLT)	\$656
MOD	INSTALL 30" SLIDE BAR / HS KIT	\$411
MOD	ARMORSHIELD P3 PROTÉCTION	\$149
MOD	TUBGUARD P3 PROTECTION 60" X 36" BF	\$86
CURTAIN RODS	S	
ROD	CURTAIN ROD U CUP HOLDER PAIR	\$14
ROD	1" OD 20 GAUGE SS	\$71
ROD	1" OD 20 GAUGE WHITE	\$138
FIELD INSTALL	ED ACCESSORIES	·
LOOSE	CURTAIN PREMIUM 66" X 72" WHITE NYLON WTD	\$180
LOOSE	CURTAIN HEAVY DUTY 66" X 72" WHITE VINYL WTD	\$119
LOOSE	TUBGUARD P3 PRO FIELD INST 60" X 36" BF	\$74
ADDITIONAL ACC	ESSORIES AND SERVICES MAY BE AVAILABLE UPON REQUEST	

G 6239 IBS

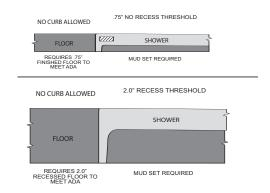
PHOTOGRAPH AT LEFT ILLUSTRATES PACKAGE ONE (HANDED BY SEAT LEFT)

Sanitary Grade Polyester Gelcoat **Three Year Warranty**

Primary Applications:

- Healthcare
- College Dormitory
- Hospitality
- Schools
- Public Buildings

ADA Roll-In Shower Threshold Requirements:



706A	rev. 09/25/07
G 6239 I	
OD: 62" x 39.5" x 78.75"	
ID: 60" x 36" CENTER POINT	
WEIGHT: 200	
LOAD FACTOR: 2	
HANDED BY: CENTER DRAIN OR S	EAT L/R



Special Notes: This unit complies with ANSI Z124.2, ICC/ ANSI A117.1, UPC, HUD, ASTM F462, ASTM E84, ADA, ABA, SBCCI, NAHB, UFAS. Warranty: Gelcoat models have a 3 year limited warranty. Acrylic models have a 5 year limited warranty. Pumps, parts, and accessories 1 year limited warranty. For further details please refer to the complete warranty section. limited warranty. For rurtner details prease role to the source.

Due to the nature of the materials, dimensions may vary +/- 1/2".

DRAWING DEOLIEST MUST BE MADE FOR PACKAGE 2 DRAWING AND BULIT TO ORDER UNITS



435 Industrial Road, Savannah • Tennessee 38372 • Customer Service: 800.326.5489 • Fax: 888.246.0466 • www.hamiltonbathware.com

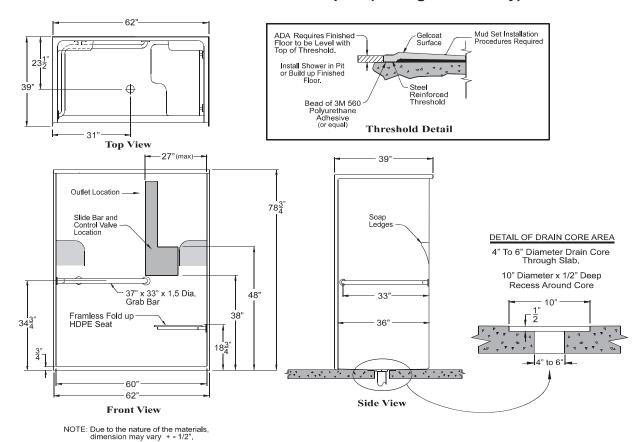
Product Availability Hamilton Northeast STD-STANDARD LEADTIME

Product Availability STD-STANDARD LEADTIME

Product Availability Hamilton South STD-STANDARD LEADTIME

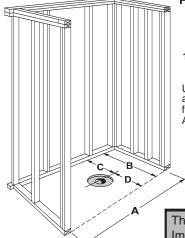
PACKAGE ONE - ADA/ANSI G 6239 IBS

No modifications accepted (Packaged units only)



ADA COMPLIANCE REQUIREMENTS

For ADA compliance with seat: Installed accessories must include: horizontal L-grab bar, L-shaped fold up seat, pressure balancing mixing valve, hand shower with slide bar (on back wall within reach of seated user), vacuum breaker and 60" hose. Unit and accessories installed per ADA and Praxis guidlines.



FRAMING DIMENSIONS

Α	В	С	D
62 <u>1</u> "	39"	$23\frac{1}{2}$	15 <u>1</u> "

10" Diameter x 1/2" Deep Recess Around Drain Core

Unit must be installed into a recessed pit -or- build up finished floor to comply with ADA threshold guidelines.

STANDARD FEATURES

- High gloss gelcoat finish
- Low threshold entry
- Molded soap dishes
- HDPE fold up seat
- Stainless steel grab bar

STANDARD CODES

- ANSI Z124.2
- ASTM F463
- ASTM E84
- SBCCINAHB
- UPC

ADA CODES

- ICC/ANSI A117.1
- HUD/ADA
- UFAS

(when fully equipped)

Unit configured with standard features, pressure balanced control valve and hand held shower package.

Confirm any requested loose accessories desired by circling the items on page one. Submittal drawing required for Prepackaged model. **NO MODIFICATIONS ACCEPTED.**

All built to order model configurations and submittal drawings must be ordered.

UPC/SKU NUMBERS Left Hand Valve: _____ Right Hand Valve: ____

This model included in the **PRAXIS QUALITY INSTALLATION ASSURANCE PROGRAM**. Important installation procedures **MUST** be followed for the fixture to be granted a warranty.

ATTENTION PLUMBING CONTRACTOR!!! THIS ORDER WILL NOT BE PROCESSED UNLESS THIS DOCUMENT IS SIGNED, DATED AND A CONTACT PHONE NUMBER OF THE PLUMBING CONTRACTOR IS PROVIDED. FOR ORDERS OF FOUR OR MORE UNITS, PARTICIPATION IN THE PRAXIS QUALITY INSTALLATION ASSURANCE PROGRAM IS MANDATORY FOR ACTIVATION OF PRODUCT WARRANTY.

Signed: CONTRACTOR Date: Contact Phone Number: CONTRACTOR

62" Gelcoat Shower



Hamilton

MAS Roll-In Showers ONE-PIECE GELCOAT

706B- NO M	IODIFICATIONS TO PACKAGES. FOR BUILT TO ORDER UNIT, SELECT BASE	UNIT AND ACCESSORIES.
PKG ONE-MA	S: G 6239 IBS MAS	List: \$1951
	RECESS BF THRESHOLD MUDSET	· · · · · · · · · · · · · · · · · · ·
Handed b	DY SEAT L/R WHITE POLYESTER GELCOAT FINISH	1
Factory In	nstalled Accessories (VALVE/SHOWER KIT NOT INCLUDED IN PKC	G1)
L-BAR	37" X 33" X 1.25" PEENED SS	,
SEAT	32" X 21" FRAMELESS WHITE PADDED FOLD UP	
FOR MAS COMPL	IANCE WITH SEAT: NO CURB ALLOWED, INSTALLED ACCESSORIES M	IUST INCLUDE: PEENED OR
TEXTURED L-BAR,	, PADDED L-SEAT, PRESSURE BALANCING MIXING VALVE, HAND HEL	D SHOWER WITH SLIDE BAR
(BACK WALL, WIT	TH IN REACH OF SEATED USER), VACUUM BREAKER AND 60" HOSE.	. UNIT AND ACCESSORIES
INSTALLED PER N	MAS & PRAXIS INSTALLATION & WARRANTY GUIDELINES.	
BUILD TO		
	G 6239 I MAS	List: \$978
	THRESHOLD HEIGHT MUDSET	
Handed b	y SEAT L/R	
	d for Standard Accessories	
BASE UNIT OF	PTIONAL ACCESSORIES	List:
FINISHES		
STANDARI	D FINISH- POLYESTER GELCOAT FINISH: WHITE, BONE, BISCUIT	\$0
GRAB BARS		_
L-BAR	37" X 33" X 1.25" PEENED SS	\$225
L-BAR	37" X 33" X 1.25" TEXTURED WHITE CC	\$291
INSIDE CURTA	AIN LINE SEATS (REVISED ADA-ABA 2004)	_
SEAT	32" X 21" FRAMELESS WHITE PADDED FOLD UP	\$747
FACTORY MO	DIFICATIONS	
MOD	VALVE DRILLING - SPECIFY HOLE SIZE	\$56
MOD	2" BF THRESHOLD	\$0
MOD	.75" NO RECESS BF THRESHOLD	\$111
MOD	INSTALL STANDARD SYMMONS VALVE PACKAGE	\$633
MOD	INSTALL HANS GROHE THERMOSTATIC VALVE PACKAGE (XLT)	\$501
MOD	INSTALL POWERS VALVE PACKAGE (XLT)	\$656
MOD	INSTALL 30" SLIDE BAR / HS KIT	\$411
MOD	ARMORSHIELD P3 PROTECTION	\$149
MOD	TUBGUARD P3 PROTECTION 60" X 36" BF	\$86
CURTAIN ROD		
ROD	CURTAIN ROD U CUP HOLDER PAIR	\$14
ROD	1" OD 20 GAUGE SS	\$71
ROD	1" OD 20 GAUGE WHITE	\$138
	LED ACCESSORIES	
LOOSE	CURTAIN PREMIUM 66" X 72" WHITE NYLON WTD	\$180
LOOSE	CURTAIN HEAVY DUTY 66" X 72" WHITE VINYL WTD	\$119
LOOSE	TUBGUARD P3 PRO FIELD INST 60" X 36" BF	\$74
ADDITIONAL ACC	CESSORIES AND SERVICES MAY BE AVAILABLE UPON REQUEST	

Special Notes: This unit complies with MAS, ANSI Z124.2, NAHB, UPC, ASTM F462, ASTM E84. Warranty: Gelcoat models have a 3 year limited warranty. Acrylic models have a 5 year limited warranty. Pumps, parts, and accessories 1 year limited warranty. For further details please refer to the complete warranty section.

Due to the nature of the materials, dimensions may vary +/- 1/2".

DRAWING REQUEST MUST BE MADE FOR PACKAGE 2 DRAWING AND BULIT TO ORDER UNITS.



70 / D

G 6239 IBS MAS

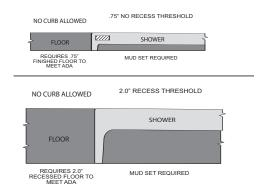
PHOTOGRAPH AT LEFT
ILLUSTRATES PACKAGE ONE
(HANDED BY SEAT LEFT)

Sanitary Grade Polyester Gelcoat Three Year Warranty

Primary Applications:

- Healthcare
- College Dormitory
- Hospitality
- Schools
- Assisted Living

MAS Roll-In Shower Threshold Requirements:



706B rev. 09/25/	/ U/
G 6239 I MAS	
OD: 62" x 39.5" x 78.75"	
ID: 60" x 36" CENTER POINT	
WEIGHT: 200	
LOAD FACTOR: 2	
HANDED BY: CENTER DRAIN OR SEAT L/R	

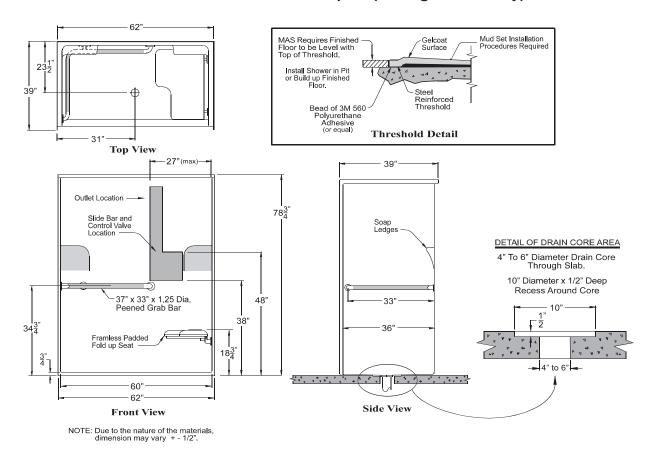


00 /05 /07

Hamilton Bathware/Praxis Companies, LLC.

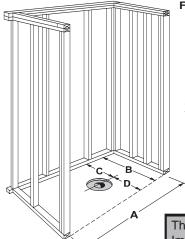
PACKAGE ONE - MAS G 6239 IBS MAS

No modifications accepted (Packaged units only)



MAS COMPLIANCE REQUIREMENTS

For MAS compliance with seat: Installed accessories must include: L-shaped padded fold up seat, horizontal peened L-grab bar, pressure balancing mixing valve, hand held shower with 30" slide bar (on back wall within reach of seated user), vacuum breaker and 60" hose. Unit and accessories must be installed per MAS and Praxis guidelines.



FRAMING DIMENSIONS

Α	В	С	D
62 <u>1</u> "	39"	$23\frac{1}{2}^{"}$	$15\frac{1}{2}$

10" Diameter x 1/2" Deep Recess Around Drain Core

Unit must be installed into a recessed pit -or- build up finished floor to comply with MAS threshold guidelines.

STANDARD FEATURES

- High gloss gelcoat finish
- Low threshold entry
- Molded soap dishes
- Padded fold up seat
- Stainless steel grab bars

STANDARD CODES

- ANSI Z124.2
- ASTM F463
- ASTM E84
- SBCCI
- NAHB
- UPC

MASSACHUSETTS ARCHITECTURAL ACCESS BOARD

• MAS

(when fully equipped)
Unit configured with standard features, pressure balanced control valve and hand held shower package.

Confirm any requested loose accessories desired by circling the items on page one. Submittal drawing required for Prepackaged model. **NO MODIFICATIONS ACCEPTED.**

All built to order model configurations and submittal drawings must be ordered.

UPC/SKU NUMBERS Left Hand Valve: _____ Right Hand Valve:_____

This model included in the **PRAXIS QUALITY INSTALLATION ASSURANCE PROGRAM.**Important installation procedures **MUST** be followed for the fixture to be granted a warranty.

ATTENTION PLUMBING CONTRACTOR!!! THIS ORDER WILL NOT BE PROCESSED UNLESS THIS DOCUMENT IS SIGNED, DATED AND A CONTACT PHONE NUMBER OF THE PLUMBING CONTRACTOR IS PROVIDED. FOR ORDERS OF FOUR OR MORE UNITS, PARTICIPATION IN THE PRAXIS QUALITY INSTALLATION ASSURANCE PROGRAM IS MANDATORY FOR ACTIVATION OF PRODUCT WARRANTY.

Signed:	CONTRACTOR	Date:	Contact Phone Number:	CONTRACTOR
---------	------------	-------	-----------------------	------------

62" Gelcoat Shower



Hamilton

ADA / ANSI Roll-In Showers ONE-PIECE GELCOAT

707A- NO MODIFICATIONS TO PACKAGES. FOR BUILT TO ORDER UNIT, SELECT BASE U	NII AND ACCESSORIES.
PKG ONE-ADA/ANSI: G 6233 IBS	List: \$1899
.75" NO RECESS BF THRESHOLD MUDSET	
Handed by SEAT L/R WHITE POLYESTER GELCOAT FINISH	
Factory Installed Accessories (VALVE/SHOWER KIT NOT INCLUDED IN PKG1	
L-BAR 27" x 37" x 1.5" SMOOTH SS	
SEAT 26" X 21" FRAMELESS WHITE HDPE	
FOR ADA/ANSI COMPLIANCE WITH SEAT: INSTALLED ACCESSORIES MUST INCLUDE: L-S	SEAT, L-BAR, PRESSURE
BALANCING MIXING VALVE, HAND HELD SHOWER WITH SLIDE BAR (BACK WALL, WITH	IN REACH OF SEATED
USER), VACUUM BREAKER AND 60" HOSE. UNIT AND ACCESSORIES INSTALLED PER AL	DA/ANSI & PRAXIS
INSTALLATION & WARRANTY GUIDELINES.	
PKG TWO-ADA/ANSI: G 6233 IB	List: \$1274
.75" NO RECESS BF THRESHOLD MUDSET	
Handed by CENTER DRAIN WHITE POLYESTER GELCOAT FINISH	
Hallaga by CENTER DRAIN WHITE I DETESTER DEECOAT TIMISH	
Factory Installed Accessories (VALVE/SHOWER KIT NOT INCLUDED IN PKG2	
Factory Installed Accessories (VALVE/SHOWER KIT NOT INCLUDED IN PKG2 U-BAR 27" X 60" X 27" X 1.5" SMOOTH SS W/ CENTER FLANGE	
Factory Installed Accessories (VALVE/SHOWER KIT NOT INCLUDED IN PKG2 U-BAR 27" X 60" X 27" X 1.5" SMOOTH SS W/ CENTER FLANGE FOR ADA/ANSI COMPLIANCE LESS SEAT:INSTALLED ACCESSORIES MUST INCLUDE: U-B	AR, PRESSURE
Factory Installed Accessories (VALVE/SHOWER KIT NOT INCLUDED IN PKG2 U-BAR 27" X 60" X 27" X 1.5" SMOOTH SS W/ CENTER FLANGE FOR ADA/ANSI COMPLIANCE LESS SEAT:INSTALLED ACCESSORIES MUST INCLUDE: U-B BALANCING MIXING VALVE, HAND HELD SHOWER WITH SLIDE BAR (ON ANY WALL), V.	AR, PRESSURE ACUUM BREAKER AND
Factory Installed Accessories (VALVE/SHOWER KIT NOT INCLUDED IN PKG2 U-BAR 27" X 60" X 27" X 1.5" SMOOTH SS W/ CENTER FLANGE FOR ADA/ANSI COMPLIANCE LESS SEAT:INSTALLED ACCESSORIES MUST INCLUDE: U-B BALANCING MIXING VALVE, HAND HELD SHOWER WITH SLIDE BAR (ON ANY WALL), V. 60" HOSE. UNIT AND ACCESSORIES INSTALLED PER ADA/ANSI & PRAXIS INSTALLATION.	AR, PRESSURE ACUUM BREAKER AND
Factory Installed Accessories (VALVE/SHOWER KIT NOT INCLUDED IN PKG2 U-BAR 27" X 60" X 27" X 1.5" SMOOTH SS W/ CENTER FLANGE FOR ADA/ANSI COMPLIANCE LESS SEAT:INSTALLED ACCESSORIES MUST INCLUDE: U-B BALANCING MIXING VALVE, HAND HELD SHOWER WITH SLIDE BAR (ON ANY WALL), V. 60" HOSE. UNIT AND ACCESSORIES INSTALLED PER ADA/ANSI & PRAXIS INSTALLATIO GUIDELINES.	AR, PRESSURE ACUUM BREAKER AND
Factory Installed Accessories (VALVE/SHOWER KIT NOT INCLUDED IN PKG2 U-BAR 27" X 60" X 27" X 1.5" SMOOTH SS W/ CENTER FLANGE FOR ADA/ANSI COMPLIANCE LESS SEAT:INSTALLED ACCESSORIES MUST INCLUDE: U-B BALANCING MIXING VALVE, HAND HELD SHOWER WITH SLIDE BAR (ON ANY WALL), V. 60" HOSE. UNIT AND ACCESSORIES INSTALLED PER ADA/ANSI & PRAXIS INSTALLATION.	AR, PRESSURE ACUUM BREAKER AND
Factory Installed Accessories (VALVE/SHOWER KIT NOT INCLUDED IN PKG2 U-BAR 27" X 60" X 27" X 1.5" SMOOTH SS W/ CENTER FLANGE FOR ADA/ANSI COMPLIANCE LESS SEAT:INSTALLED ACCESSORIES MUST INCLUDE: U-B BALANCING MIXING VALVE, HAND HELD SHOWER WITH SLIDE BAR (ON ANY WALL), V. 60" HOSE. UNIT AND ACCESSORIES INSTALLED PER ADA/ANSI & PRAXIS INSTALLATIO GUIDELINES.	AR, PRESSURE ACUUM BREAKER AND ON & WARRANTY List: \$957

60" HOSE. UNIT	AND ACCÉSSORIES INSTALLED PER ADA/ANSI & PRAXIS INSTALLÁTION 8	& WARRANTY
GUIDELINES.	·	
BUILD TO	ORDER BASE PLUS ACCESSORIES	
BASE UNIT 1:		List: \$957
SPECIFY	THRESHOLD HEIGHT MUDSET Handed by CENTER DRA	IN OR SEAT L/R
Reinforce	d for Standard Accessories	·
BASE UNIT O	PTIONAL ACCESSORIES	List:
FINISHES		
STANDAR	D FINISH- POLYESTER GELCOAT FINISH: WHITE, BONE, BISCUIT	\$0
GRAB BARS		
U-BAR	27" X 60" X 27" X 1.5" SMOOTH SS W/ CENTER FLANGE 27" X 60" X 27" X 1.25" SMOOTH WHITE W/ CENTER FLANGE	\$372
U-BAR	27" X 60" X 27" X 1.25" SMOOTH WHITE W/ CENTER FLANGE	\$434
L-BAR	27" X 37" X 1.5" SMOOTH SS	\$219
L-BAR	27" X 37" X 1.25" SMOOTH WHITE	\$258
INSIDE CURTA	AIN LINE SEATS (REVISED ADA-ABA 2004)	
SEAT	26" X 21" FRAMELESS WHITE HDPE	\$723
SEAT	26" X 21" FRAMELESS WHITE PADDED	\$723
SEAT	26" X 21" FRAMELESS WOODGRAIN PHENOLIC	\$723
FACTORY MO		
MOD	VALVE DRILLING - SPECIFY HOLE SIZE	\$56
MOD	2" BF THRESHOLD	\$0
MOD	.75" NO RECESS BF THRESHOLD	\$111
MOD	TUBGUARD P3 PROTECTION 60" X 30" ADA	\$86
MOD	ARMORSHIELD P3 PROTECTION	\$149
MOD	INSTALL 30" SLIDE BAR / HS KIT	\$411
MOD	INSTALL STANDARD SYMMONS VALVE PACKAGE	\$633
MOD	INSTALL HANS GROHE THERMOSTATIC VALVE PACKAGE (XLT)	\$501
MOD	INSTALL POWERS VALVE PACKAGE (XLT)	\$656
CURTAIN ROI		
ROD	CURTAIN ROD U CUP HOLDER PAIR	\$14
ROD	1" OD 20 GAUGE SS	\$71
ROD	1" OD 20 GAUGE WHITE	\$138
	LED ACCESSORIES	
LOOSE	CURTAIN PREMIUM 66" X 72" WHITE NYLON WTD	\$180
LOOCE	CUDTAIN HEAVY DUTY //II V 7011 WHITE VINVI WITE	Ċ110



G 6233 IBS

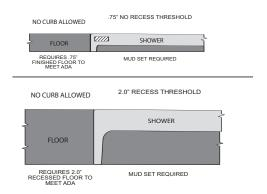
PHOTOGRAPH AT LEFT
ILLUSTRATES PACKAGE ONE
(HANDED BY SEAT LEFT)

Sanitary Grade Polyester Gelcoat Three Year Warranty

Primary Applications:

- Healthcare
- College Dormitory
- Hospitality
- Assisted Living

ADA Roll-In Shower Threshold Requirements:



707A	rev. 09/25/07
G 6233 IBS	
OD: 62" X 33" X 78.75"	
ID: 60" X 30" CENTER POINT	
WEIGHT: 200	
LOAD FACTOR: 1.30	
HANDED BY: CENTER DRAIN OR SEAT	L/R



Special Notes: This unit complies with ANSI Z124.2, ICC/ ANSI A117.1, UPC, HUD, ASTM F462, ASTM E84, ADA, ABA, SBCCI, NAHB, UFAS. Warranty: Gelcoat models have a 3 year limited warranty. Acrylic models have a 5 year limited warranty. Pumps, parts, and accessories 1 year limited warranty. For further details please refer to the complete warranty section. Due to the nature of the materials, dimensions may vary +/- 1/2".

DRAWING REQUEST MUST BE MADE FOR PACKAGE 2 DRAWING AND BULIT TO ORDER UNITS.

Hamilton Bathware/Praxis Companies, LLC.

CURTAIN HEAVY DUTY 66" X 72" WHITE VINYL WTD

TUBGUARD PRO FIELD INST 60" X 30" ADA

ADDITIONAL ACCESSORIES AND SERVICES MAY BE AVAILABLE UPON REQUEST

435 Industrial Road, Savannah • Tennessee 38372 • Customer Service: 800.326.5489 • Fax: 888.246.0466 • www.hamiltonbathware.com

Product Availability
Hamilton Northeast
STD-STANDARD LEADTIME

LOOSE

LOOSE

Product Availability
Hamilton Mid-America
STD-STANDARD LEADTIME

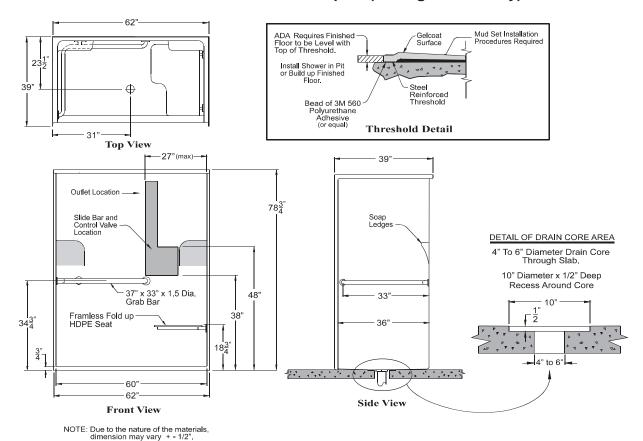
\$119

\$74

Product Availability
Hamilton South
STD-STANDARD LEADTIME


PACKAGE ONE - ADA/ANSI G 6239 IBS

No modifications accepted (Packaged units only)



ADA COMPLIANCE REQUIREMENTS

For ADA compliance with seat: Installed accessories must include: horizontal L-grab bar, L-shaped fold up seat, pressure balancing mixing valve, hand shower with slide bar (on back wall within reach of seated user), vacuum breaker and 60" hose. Unit and accessories installed per ADA and Praxis guidlines.



FRAMING DIMENSIONS

Α	В	С	D
62 <u>1</u> "	39"	$23\frac{1}{2}$	15 <u>1</u> "

10" Diameter x 1/2" Deep Recess Around Drain Core

Unit must be installed into a recessed pit -or- build up finished floor to comply with ADA threshold guidelines.

STANDARD FEATURES

- High gloss gelcoat finish
- Low threshold entry
- Molded soap dishes
- HDPE fold up seat
- Stainless steel grab bar

STANDARD CODES

- ANSI Z124.2
- ASTM F463
- ASTM E84
- SBCCINAHB
- UPC

ADA CODES

- ICC/ANSI A117.1
- HUD/ADA
- UFAS

(when fully equipped)

Unit configured with standard features, pressure balanced control valve and hand held shower package.

Confirm any requested loose accessories desired by circling the items on page one. Submittal drawing required for Prepackaged model. **NO MODIFICATIONS ACCEPTED.**

All built to order model configurations and submittal drawings must be ordered.

UPC/SKU NUMBERS Left Hand Valve: _____ Right Hand Valve: ____

This model included in the **PRAXIS QUALITY INSTALLATION ASSURANCE PROGRAM.**Important installation procedures **MUST** be followed for the fixture to be granted a warranty.

ATTENTION PLUMBING CONTRACTOR!!! THIS ORDER WILL NOT BE PROCESSED UNLESS THIS DOCUMENT IS SIGNED, DATED AND A CONTACT PHONE NUMBER OF THE PLUMBING CONTRACTOR IS PROVIDED. FOR ORDERS OF FOUR OR MORE UNITS, PARTICIPATION IN THE PRAXIS QUALITY INSTALLATION ASSURANCE PROGRAM IS MANDATORY FOR ACTIVATION OF PRODUCT WARRANTY.

Signed:	CONTRACTOR	Date:		Contact Phone Number:	CONTRACTOR
---------	------------	-------	--	-----------------------	------------

62" Gelcoat Shower



Hamilton

MAS Roll-In Showers ONE-PIECE GELCOAT

707B- NO M	ODIFICATIONS TO PACKAGES. FOR BUILT TO ORDER UNIT, SELECT BASE UN	
	S: G 6233 IBS MAS	List: \$1931
	RECESS BF THRESHOLD MUDSET	
Handed b	y SEAT L/R WHITE POLYESTER GELCOAT FINISH	
	istalled Accessories (VALVE/SHOWER KIT NOT INCLUDED IN PKG1)	
L-BAR	27" X 37" X 1.25 PEENED SS	
SEAT	26" X 21" FRAMELESS WHITE PADDED	
FOR MAS COMPL	IANCE WITH SEAT: NO CURB ALLOWED, INSTALLED ACCESSORIES MUST	TINCLUDE: PEENED OR
TEXTURED L-BAR,	PADDED SEAT, PRESSURE BALANCING MIXING VALVE, HAND HELD SH	OWER WITH SLIDE BAR
(BACK WALL, WIT	TH IN REACH OF SEATED USER), VACUUM BREAKER AND 60" HOSE. UN	IIT AND ACCESSORIES
INSTALLED PER A	NAS & PRAXIS INSTALLATION & WARRANTY GUIDELINES.	
BUILD TO	ORDER BASE PLUS ACCESSORIES	
BASE UNIT 1:	G 6233 I MAS	List: \$960
SPECIFY T	HRESHOLD HEIGHT MUDSET	
Handed b	y SEAT L/R	
	d for Standard Accessories	
BASE UNIT OF	PTIONAL ACCESSORIES	List: \$
FINISHES		
	D FINISH- POLYESTER GELCOAT FINISH: WHITE, BONE, BISCUIT	\$0
GRAB BARS		
S-BAR	24" X 1.25" PEENED SS	\$136
S-BAR	24" X 1.25" TEXTURED WHITE	\$157
L-BAR	27" X 37" X 1.25 PEENED SS	\$248
L-BAR	27" X 37" X 1.25 TEXTURED WHITE	\$304
INSIDE CURTA	IN LINE SEATS (REVISED ADA-ABA 2004)	
SEAT	26" X 21" FRAMELESS WHITE PADDED	\$723
FACTORY MO		
MOD	VALVE DRILLING - SPECIFY HOLE SIZE	\$56
MOD	2" BF THRESHOLD	\$0
MOD	.75" NO RECESS BF THRESHOLD	\$111
MOD	TUBGUARD P3 PROTECTION 60" X 30" ADA	\$86
MOD	ARMORSHIELD P3 PROTECTION	\$149
MOD	INSTALL 30" SLIDE BAR / HS KIT	\$411
MOD	INSTALL STANDARD SYMMONS VALVE PACKAGE	\$633
MOD	INSTALL HANS GROHE THERMOSTATIC VALVE PACKAGE (XLT)	\$501
MOD	INSTALL POWERS VALVE PACKAGE (XLT)	\$656
CURTAIN ROD	-	
ROD	CURTAIN ROD U CUP HOLDER PAIR	\$14
ROD	1" OD 20 GAUGE SS	\$71
ROD	1" OD 20 GAUGE WHITE	\$138
	ED ACCESSORIES	
LOOSE	CURTAIN PREMIUM 66" X 72" WHITE NYLON WTD	\$180
LOOSE	CURTAIN HEAVY DUTY 66" X 72" WHITE VINYL WTD	\$119
LOOSE	TUBGUARD P3 PRO FIELD INST 60" X 30"	\$74
ADDITIONAL ACC	CESSORIES AND SERVICES MAY BE AVAILABLE UPON REQUEST	

Special Notes: This unit complies with MAS, ANSI Z124.2, NAHB, UPC, ASTM F462, ASTM E84. Warranty: Gelcoat models have a 3 year limited warranty. Acrylic models have a 5 year limited warranty. Pumps, parts, and accessories 1 year limited warranty. For further details please refer to the complete warranty section.

Due to the nature of the materials, dimensions may vary +/- 1/2".

DRAWING REQUEST MUST BE MADE FOR PACKAGE 2 DRAWING AND BULIT TO ORDER UNITS.



G 6233 IBS MAS

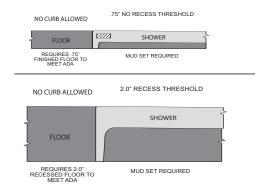
PHOTOGRAPH AT LEFT ILLUSTRATES PACKAGE ONE (HANDED BY SEAT LEFT)

Sanitary Grade Polyester Three Year Warranty

Primary Applications:

- Healthcare
- College Dormitory
- Hospitality
- Schools
- Assisted Living

MAS Roll-In Shower Threshold Requirements:



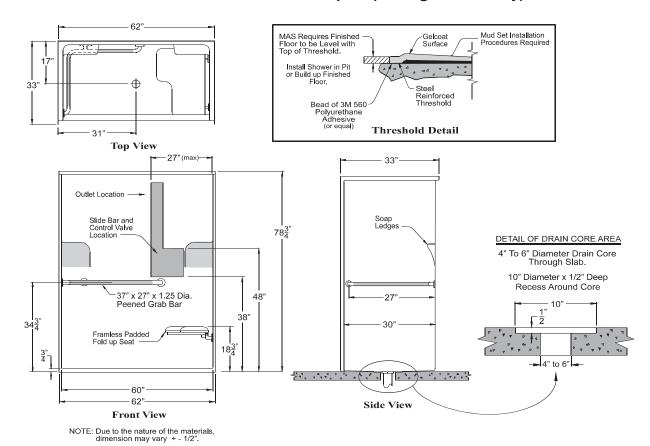
707B	rev. 09/25/07
G 6233 I MAS	
OD: 62" x 33" x 78.75"	
ID: 60" x 30" CENTER POINT	
WEIGHT: 200	
LOAD FACTOR: 1.30	
HANDED BY: SEAT L/R	



Hamilton Bathware/Praxis Companies, LLC.

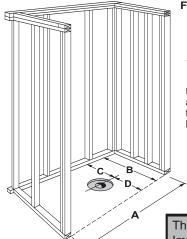
PACKAGE ONE - MAS G 6233 IBS MAS

No modifications accepted (Packaged units only)



MAS COMPLIANCE REQUIREMENTS

For MAS compliance with seat: Installed accessories must include: L-shaped padded fold up seat, horizontal L-grab bar, pressure balancing mixing valve, hand held shower with 30" slide bar (on back wall within reach of seated user), vacuum breaker and 60" hose. Unit and accessories must be installed per MAS and Praxis guidelines.



FRAMING DIMENSIONS

Α	В	С	D
62 <u>1</u> "	33"	17"	16"

10" Diameter x 1/2" Deep Recess Around Drain Core

Unit must be installed into a recessed pit -or- build up finished floor to comply with MAS threshold guidelines.

STANDARD FEATURES

- High gloss gelcoat finish
- Low threshold entry
- Molded soap dishes
- Padded fold up seat
- Stainless steel grab bar

STANDARD CODES

- ANSI Z124.2
- ASTM F463
- ASTM E84
- SBCCI
- NAHB
- UPC

MASSACHUSETTS ARCHITECTURAL ACCESS BOARD

MAS

(when fully equipped)

Unit configured with standard features, pressure balanced control valve and hand held shower package.

Confirm any requested loose accessories desired by circling the items on page one. Submittal drawing required for Prepackaged model. **NO MODIFICATIONS ACCEPTED.**

All built to order model configurations and submittal drawings must be ordered.

UPC/SKU NUMBERS Left Hand Valve: _____ Right Hand Valve: _____

This model included in the **PRAXIS QUALITY INSTALLATION ASSURANCE PROGRAM**. Important installation procedures **MUST** be followed for the fixture to be granted a warranty.

ATTENTION PLUMBING CONTRACTOR!!! THIS ORDER WILL NOT BE PROCESSED UNLESS THIS DOCUMENT IS SIGNED, DATED AND A CONTACT PHONE NUMBER OF THE PLUMBING CONTRACTOR IS PROVIDED. FOR ORDERS OF FOUR OR MORE UNITS, PARTICIPATION IN THE PRAXIS QUALITY INSTALLATION ASSURANCE PROGRAM IS MANDATORY FOR ACTIVATION OF PRODUCT WARRANTY.

Signed:	CONTRACTOR	Date:		Contact Phone Number:	CONTRACTOR
---------	------------	-------	--	-----------------------	------------

38" Gelcoat Shower



Hamilton

ADA Transfer Showers ONE-PIECE GELCOAT

708- NO MODIF	ICATIONS TO PACKAGES. FOR BUILT TO ORDER UNIT, SELECT BASE UNIT A	ND ACCESSORIES.
PKG ONE-ADA/	ANSI: G 3838 IBS	List: \$2025
.5" NO RECI	ESS BF THRESHOLD MUDSET	
Handed by	Valve Wall L/R WHITE POLYESTER GELCOAT FINISH	
Factory Inst	alled Accessories (VALVE/SHOWER KIT NOT INCLUDED IN PKG1)	
L-BAR	33.5" X 18" X 1.5" SMOOTH SS	
S-BAR	24" x 1.5" SMOOTH SS	
SEAT	32" X 21" FRAMELESS WHITE HDPE RAD FOLD UP	
FOR ADA/ANSI CO	MPLIANCE: 0.5" CURB ALLOWED, INSTALLED ACCESSORIES MUST INCI	LUDE: L-BAR AND
VERTICAL GRAB BA	R, L-SEAT, PRESSURE BALANCING MIXING VALVE, HAND HELD SHOWE	R WITH SLIDE BAR,
VACUUM BREAKER	ÁND 60" HOSE. UNIT AND ACCESSORIES INSTALLED PER ADA/ANSI 8	R PRAXIS
	VARRANTY GUIDELINES.	
BUILD TO	ORDER BASE PLUS ACCESSORIES	
BASE UNIT 1:	G 3838 I	List: \$952
	RESHOLD HEIGHT MUDSET	
	Valve Wall L/R	
	for Standard Accessories	
BASE UNIT OPT	IONAL ACCESSORIES	List:
FINISHES		
STANDARD I	FINISH- POLYESTER GELCOAT FINISH: WHITE, BONE, BISCUIT	\$0
GRAB BARS		
S-BAR	24" x 1.5" SMOOTH SS	\$128
S-BAR	24" x 1.25" SMOOTH WHITE	\$154
L-BAR	33.5" x 18" x 1.5" SMOOTH SS	\$198
L-BAR	33.5" x 18" x 1.25" SMOOTH WHITE CC	\$313
	I LINE SEATS (REVISED ADA-ABA 2004)	
SEAT	32" X 21" FRAMELESS WHITE HDPE RAD FOLD UP	\$747
SEAT	32" X 21" FRAMELESS WHITE PADDED RAD FOLD UP	\$747
SEAT	32" X 21" FRAMELESS WOODGRAIN PHENOLIC RAD FOLD UP	\$747
FACTORY MODI		A=.
MOD	VALVE DRILLING - SPECIFY HOLE SIZE	\$56
MOD	.5" NO RECESS BF THRESHOLD	\$111
MOD	2" BF THRESHOLD	\$0
MOD	INSTALL STANDARD SYMMONS VALVE PACKAGE	\$633
MOD	INSTALL HANS GROHE THERMOSTATIC VALVE PACKAGE (XLT)	\$501
MOD	INSTALL POWERS VALVE PACKAGE (XLT)	\$656
MOD	INSTALL 30" SLIDE BAR / HS KIT	\$411
MOD	ARMORSHIELD P3 PROTECTION TUBGUARD P3 PROTECTION 36" ADA	\$149
MOD CURTAIN RODS		\$86
ROD	CURTAIN ROD U CUP HOLDER PAIR	\$14
ROD	1" OD 20 GAUGE SS	\$14 \$71
ROD	1" OD 20 GAUGE SS	\$138
FIELD INSTALLE		\$130
LOOSE	CURTAIN PREMIUM 42" X 72" WHITE NYLON WTD	\$118
LOOSE	CURTAIN FREMION 42 X 72 WITHEN TEON WID CURTAIN HEAVY DUTY 42" X 72" WHITE VINYL WTD	\$110 \$96
LUUJL	TURGUARD DO DOG FIELD INCT OVER A DA	J7U

G 3838 IBS

PHOTOGRAPH AT LEFT
ILLUSTRATES PACKAGE ONE
(HANDED BY VALVE WALL RIGHT)

Sanitary Grade Polyester Gelcoat Three Year Warranty

Primary Applications:

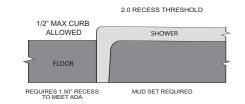
- Healthcare
- College Dormitory
- Hospitality
- Schools
- Public Buildings

ADA Transfer Shower Threshold Requirements:

.50" NO RECESS THRESHOLD

1/2" MAX CURB ALLOWED SHOWER

FINISHED FLOOR MUD SET REQUIRED



708	rev. 09/25/07
G 3838 I	
OD: 38" x 39" x 78.25"	
ID: 36" x 36" CENTER POINT	
WEIGHT: 160	
LOAD FACTOR: 1.06	
HANDED BY: VALVE WALL L/R	

Special Notes: This unit complies with ANSI Z124.2, ICC/ ANSI A117.1, UPC, HUD, ASTM F462, ASTM E84, ADA, ABA, SBCCI, NAHB, UFAS.

Warranty: Gelcoat models have a 3 year limited warranty. Acrylic models have a 5 year limited warranty. Pumps, parts, and accessories 1 year limited warranty. For further details please refer to the complete warranty section.

TUBGUARD P3 PRO FIELD INST 36" ADA

ADDITIONAL ACCESSORIES AND SERVICES MAY BE AVAILABLE UPON REQUEST

Due to the nature of the materials, dimensions may vary +/- 1/2".

DRAWING REQUEST MUST BE MADE FOR PACKAGE 2 DRAWING AND BULIT TO ORDER UNITS.



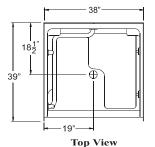
Hamilton Bathware/Praxis Companies, LLC.

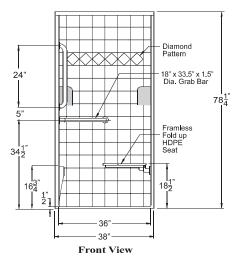
435 Industrial Road, Savannah • Tennessee 38372 • Customer Service: 800.326.5489 • Fax: 888.246.0466 • www.hamiltonbathware.com

\$74

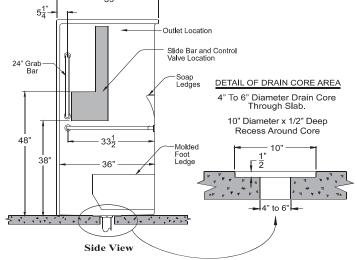
PACKAGE ONE - ADA/ANSI G 3838 IBS

No modifications accepted (Packaged units only)





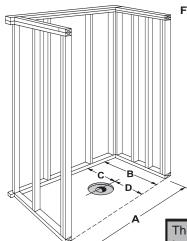
Mud Set Installation Procedures Required ADA Allowed 1/2" Change in Level Gelcoat Surface Bead of 3M 560 Polyurethane Adhesive (or equal) Reinforced Threshold Detail 39" $5\frac{1}{4}$



NOTE: Due to the nature of the materials, dimension may vary + - 1/2"

ADA COMPLIANCE REQUIREMENTS

For ADA compliance, unit must be configured with L-shaped fold up seat, horizontal L-grab bar, vertical grab bar near the entry, pressure balancing mixing valve, hand held shower with slide bar, vacuum breaker and 60" hose. Unit must be installed so threshold is no more than 1/2" above the finished floor. Unit and accessories must be installed per ADA and Praxis guidelines.



FRAMING DIMENSIONS

Α	В	С	D
38 <u>1</u> "	39"	$18\frac{1}{2}^{"}$	$20\frac{1}{2}$

10" Diameter x 1/2" Deep Recess Around Drain Core

STANDARD FEATURES

- · High gloss gelcoat finish
- Low threshold entry
- Corner accessory shelves
- Simulated tile pattern
- · HDPE fold up seat
- · Stainless steel grab bars

STANDARD CODES

- ANSI Z124.2
- ASTM F463
- ASTM E84
- SBCCI
- NAHB
- UPC
- HUD/ADA UFAS

(when fully equipped)

ADA CODES • ICC/ANSI A117.1

Unit configured with standard features, pressure balanced control valve and hand held shower package.

Confirm any requested loose accessories desired by circling the items on page one. Submittal drawing required for Prepackaged model. NO MODIFICATIONS ACCEPTED.

All built to order model configurations and submittal drawings must be ordered.

UPC/SKU NUMBERS Left Hand Valve: Right Hand Valve:

This model included in the PRAXIS QUALITY INSTALLATION ASSURANCE PROGRAM. Important installation procedures MUST be followed for the fixture to be granted a warranty.

ATTENTION PLUMBING CONTRACTOR!!! THIS ORDER WILL NOT BE PROCESSED UNLESS THIS DOCUMENT IS SIGNED, DATED AND A CONTACT PHONE NUMBER OF THE PLUMBING CONTRACTOR IS PROVIDED. FOR ORDERS OF FOUR OR MORE UNITS, PARTICIPATION IN THE PRAXIS QUALITY INSTALLATION ASSURANCE PROGRAM IS MANDATORY FOR ACTIVATION OF PRODUCT WARRANTY.

Signed: CONTRACTOR Date: Contact Phone Number: CONTRACTOR

39" Gelcoat Shower



Hamilton

ADA Transfer Showers ONE-PIECE GELCOAT

ADA Trans	ter Showers	ONE-PIECE GELCOAT	
709A- NO MOD	IFICATIONS TO PACKAGES.	FOR BUILT TO ORDER UNIT, SELECT BASE UNIT A	ND ACCESSORIES.
	A/ANSI: G 3698 IBS		List: \$1931
	CESS BF THRESHOLD	MUDSET	
Handed b	y Valve Wall L/R	WHITE POLYESTER GELCOAT FINISH	
Factory In	stalled Accessories (VAL	VE/SHOWER KIT NOT INCLUDED IN PKG1)	
L-BAR	33.5" X 18" X 1.5" S	SMOOTH SS	
S-BAR	24" x 1.5" SMOOTH	SS	
SEAT		SS WHITE HDPE FOLD UP	
		ORIES MUST INCLUDE L-BAR AND VERTICAL S-B	
BALANCING MIXII	NG VALVE, HAND HELD SH	OWER WITH SLIDE BAR, VACUUM BREAKER AN	ID 60" HOSE. UNIT AND
ACCESSORIES INS		ND PRAXIS INSTALLATION & WARRANTY GUID	ELINES.
BUILD TO	ORDER BAS	E PLUS ACCESSORIES	
BASE UNIT 1:			List: \$858
	HRESHOLD HEIGHT	MUDSET	
Handed b	y Valve Wall L/R		
	d for Standard Accessori		
BASE UNIT OF	TIONAL ACCESSORII	ES	List:
FINISHES			
STANDARI) FINISH- POLYESTER GE	LCOAT FINISH: WHITE, BONE, BISCUIT	\$0
GRAB BARS			
S-BAR	24" x 1.5" SMOOTH		\$128
S-BAR	24" x 1.25" SM00TH	H WHITE	\$154
L-BAR	33.5" X 18" X 1.5" S		\$198
L-BAR	33.5" x 18" x 1.25"	SMOOTH WHITE CC -INSIDE	\$313
	IN LINE SEATS (REVIS	SED ADA-ABA 2004)	
SEAT		SS WHITE HDPE FOLD UP	\$747
SEAT		SS WHITE PADDED FOLD UP	\$747
SEAT		SS WOODGRAIN PHENOLIC FOLD UP	\$747
FACTORY MO			
MOD	VALVE DRILLING - SP		\$56
MOD	.5" NO RECESS BF TH	HRESHOLD	\$111
MOD	2" BF THRESHOLD		\$0
MOD		SYMMONS VALVE PACKAGE	\$633
MOD	INSTALL HANS GROH	E THERMOSTATIC VALVE PACKAGE (XLT)	\$501
MOD	INSTALL POWERS VAI	LVE PACKAGE (XLT)	\$656
MOD	INSTALL 30" SLIDE B		\$411
MOD	ARMORSHIELD P3 PR		\$149
MOD	TUBGUARD P3 PROTI	ECTION 36" ADA	\$86
CURTAIN		HOLDED DAID	Ċ14
ROD	CURTAIN ROD U CUP		\$14
ROD	1" OD 20 GAUGE SS		\$71
ROD	1" OD 20 GAUGE WI	111L	\$138
	ED ACCESSORIES	IOU V 700 WHITE NVI ON WED	Ċ110
LOOSE		12" X 72" WHITE NYLON WTD	\$118
LOOSE LOOSE	TUBGUARD P3 PRO F	Y 42" X 72" WHITE VINYL WTD	\$96 \$74
			\$/4
AUDITIONAL ACC	F220KIF2 AND 2FKAICF	S MAY BE AVAILABLE UPON REQUEST	



G 3698 IBS

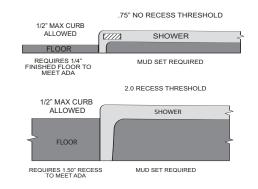
PHOTOGRAPH AT LEFT
ILLUSTRATES PACKAGE ONE
(HANDED BY VALVE WALL LEFT)

Sanitary Grade Polyester Gelcoat Three Year Warranty

Primary Applications:

- Healthcare
- College Dormitory
- Hospitality
- Schools
- Assisted Living

ADA Transfer Shower Threshold Requirements:



709A	rev. 09/25/07
G 3698 I	
OD: 39" x 39.5" x 77"	
ID: 36" X 36" CENTER POINT	
WEIGHT: 160	
LOAD FACTOR: 1.06	
HANDED BY: VALVE WALL L/R	

Special Notes: This unit complies with ANSI Z124.2, ICC/ ANSI A117.1, UPC, HUD, ASTM F462, ASTM E84, ADA, ABA, SBCCI, NAHB, UFAS. For TAS compliant unit, see Comfort Designs XST3938BF.5

Warranty: Gelcoat models have a 3 year limited warranty. Acrylic models have a 5 year limited warranty. Pumps, parts, and accessories 1 year limited warranty. For further details please refer to the complete warranty section.

Due to the nature of the materials, dimensions may vary +/- 1/2".

DRAWING REQUEST MUST BE MADE FOR PACKAGE 2 DRAWING AND BULIT TO ORDER UNITS.



Hamilton Bathware/Praxis Companies, LLC.

435 Industrial Road, Savannah • Tennessee 38372 • Customer Service: 800.326.5489 • Fax: 888.246.0466 • www.hamiltonbathware.com

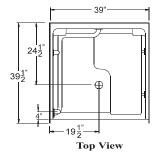
Product Availability
Hamilton Northeast
STD-STANDARD LEADTIME

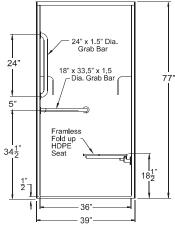
Product Availability
Hamilton Mid-America
STD-STANDARD LEADTIME

Product Availability
Hamilton South
STD-STANDARD LEADTIME

PACKAGE ONE - ADA/ANSI G 3698 IBS

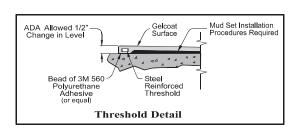
No modifications accepted (Packaged units only)

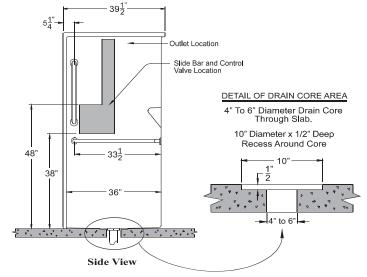




Front View

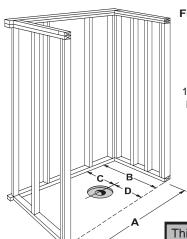
NOTE: Due to the nature of the materials dimension may vary + - 1/2".





ADA COMPLIANCE REQUIREMENTS

For ADA compliance, unit must be configured with L-shaped fold up seat, horizontal L-grab bar, vertical grab bar near the entry, pressure balancing mixing valve, hand held shower with slide bar, vacuum breaker and 60" hose. Unit must be installed so threshold is no more than 1/2" above the finished floor. Unit and accessories must be installed per ADA and Praxis guidelines.



FRAMING DIMENSIONS

Α	В	С	D
39 <u>1</u> "	39 <u>1</u> "	$24\frac{1}{2}^{"}$	15"

10" Diameter x 1/2" Deep Recess Around Drain Core

STANDARD FEATURES

- High gloss gelcoat finish
- Low threshold entry
- Corner accessory shelves
- HDPE fold up seat
- Stainless steel grab bars

STANDARD CODES

- ANSI Z124.2
- ASTM F463
- ASTM E84
- SBCCI
- NAHB
- UPC

ADA CODES

- ICC/ANSI A117.1
- HUD/ADA
- UFAS

(when fully equipped)

Unit configured with standard features, pressure balanced control valve and hand held shower package.

Confirm any requested loose accessories desired by circling the items on page one. Submittal drawing required for Prepackaged model. **NO MODIFICATIONS ACCEPTED.**All built to order model configurations and submittal drawings must be ordered.

UPC/SKU NUMBERS Left Hand Valve: _____ Right Hand Valve:____

This model included in the **PRAXIS QUALITY INSTALLATION ASSURANCE PROGRAM.**Important installation procedures **MUST** be followed for the fixture to be granted a warranty.

ATTENTION PLUMBING CONTRACTOR!!! THIS ORDER WILL NOT BE PROCESSED UNLESS THIS DOCUMENT IS SIGNED, DATED AND A CONTACT PHONE NUMBER OF THE PLUMBING CONTRACTOR IS PROVIDED. FOR ORDERS OF FOUR OR MORE UNITS, PARTICIPATION IN THE PRAXIS QUALITY INSTALLATION ASSURANCE PROGRAM IS MANDATORY FOR ACTIVATION OF PRODUCT WARRANTY.

Signed: CONTRACTOR Date: Contact Phone Number: CONTRACTOR

39" Gelcoat Shower



Hamilton

MAS Transfer Showers ONE-PIECE GELCOAT

PKG ONE-MAS: G 3698 IBS MAS List: \$	1758
.5" NO RECESS BF THRESHOLD MUDSET	
Handed by Valve Wall L/R WHITE POLYESTER GELCOAT FINISH	
Factory Installed Accessories (VALVE/SHOWER KIT NOT INCLUDED IN PKG1)	
L-BAR 33.5" x 18" x 1.25" PEENED SS-INSIDE	
SEAT 32" X 21" FRAMELESS WHITE PADDED FOLD UP	
FOR MAS COMPLIANCE INSTALLED ACCESSORIES MUST INCLUDE PEENED OR TEXTURED L-BAR,	PADDED
L-SEAT, PRESSURE BALANCING MIXING VALVE, HAND HELD SHOWER WITH SLIDE BAR, VACUUM	BREAKER
AND 60" HOSE. UNIT AND ACCESSORIES INSTALLED PER MAS & PRAXIS INSTALLATION & WARI	RANTY
GUIDELINES.	

	O ORDER BASE PLUS ACCESSORIES	
	G 3698 I MAS	List: \$843
	THRESHOLD HEIGHT MUDSET	
	py Valve Wall L/R	
	d for Standard Accessories	
	PTIONAL ACCESSORIES	List:
FINISHES		
	D FINISH- POLYESTER GELCOAT FINISH: WHITE, BONE, BISCUIT	\$0
GRAB BARS		
L-BAR	33.5" x 18" x 1.25" PEENED SS-INSIDE	\$168
L-BAR	33.5" x 18" x 1.25" TEXTURED WHITE CC -INSIDE	\$318
	AIN LINE SEATS (REVISED ADA-ABA 2004)	
SEAT	32" X 21" FRAMELESS WHITE PADDED FOLD UP	\$747
FACTORY MO		
MOD	VALVE DRILLING -SPECIFY HOLE SIZE	\$56
MOD	.5" NO RECESS BF THRESHOLD	\$111
MOD	2" BF THRESHOLD	\$0
MOD	INSTALL STANDARD SYMMONS VALVE PACKAGE	\$633
MOD	INSTALL HANS GROHE THERMOSTATIC VALVE PACKAGE (XLT)	\$501
MOD	INSTALL POWERS VALVE PACKAGE (XLT)	\$656
MOD	INSTALL 30" SLIDE BAR / HS KIT	\$411
MOD	ARMORSHIELD P3 PROTECTION	\$149
MOD	TUBGUARD P3 PROTECTION 36" ADA	\$86
CURTAIN ROD		
ROD	CURTAIN ROD U CUP HOLDER PAIR	\$14
ROD	1" OD 20 GAUGE SS	\$71
ROD	1" OD 20 GAUGE WHITE	\$138
	LED ACCESSORIES	
LOOSE	CURTAIN PREMIUM 42" X 72" WHITE NYLON WTD	\$118
LOOSE	CURTAIN HEAVY DUTY 42" X 72" WHITE VINYL WTD	\$96
LOOSE	TUBGUARD P3 PRO FIELD INST 36" ADA	\$74
ADDITIONAL AC	CESSORIES AND SERVICES MAY BE AVAILABLE UPON REQUEST	

G 3698 IBS MAS

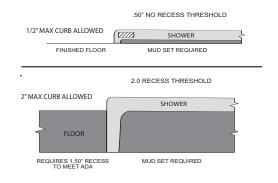
PHOTOGRAPH AT LEFT
ILLUSTRATES PACKAGE ONE
(HANDED BY VALVE WALL LEFT)

Sanitary Grade Polyester Gelcoat Three Year Warranty

Primary Applications:

- Healthcare
- College Dormitory
- Hospitality
- Schools

MAS Transfer Shower Threshold Requirements:



709 B	rev. 09/25/07
G 3698 I MAS	
OD: 39" x 39.5" x 77"	
ID: 36" X 36" CENTER POINT	
WEIGHT: 160	
LOAD FACTOR: 1.06	
HANDED BY: VALVE WALL L/R	

Special Notes: This unit complies with MAS, ANSI Z124.2, NAHB, UPC, ASTM F462, ASTM E84.

Warranty: Gelcoat models have a 3 year limited warranty. Acrylic models have a 5 year limited warranty. Pumps, parts, and accessories 1 year limited warranty. For further details please refer to the complete warranty section.

Due to the nature of the materials, dimensions may vary +/- 1/2".

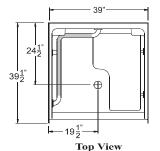
DRAWING REQUEST MUST BE MADE FOR PACKAGE 2 DRAWING AND BULIT TO ORDER UNITS.

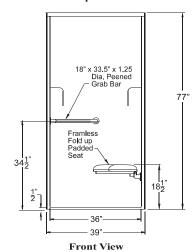


Hamilton Bathware/Praxis Companies, LLC.

PACKAGE ONE - MAS G 3698 IBS MAS

No modifications accepted (Packaged units only)

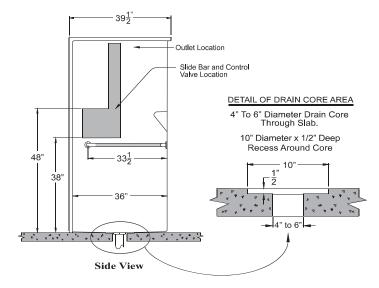




MAS Allowed 1/2"
Change in Level

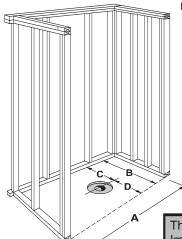
Bead of 3M 560
Polyurethane
Adhesive
(or equal)

Threshold Detail



NOTE: Due to the nature of the materials, dimension may vary + - 1/2". MAS COMPLIANCE REQUIREMENTS

For MAS compliance, installed accessories must include peened L-grab bar, padded fold up seat, pressure balancing mixing valve, hand-held shower with 30" slide bar, vacuum breaker and 60" hose. Unit must be installed so threshold is no more than 1/2" above the finished floor. Unit and accessiories must be installed per MAS and Praxis Guidelines.



FRAMING DIMENSIONS

Α	В	С	D
39 <u>1</u> "	39 <u>1</u> "	$24\frac{1}{2}$	15"

10" Diameter x 1/2" Deep Recess Around Drain Core

STANDARD FEATURES

- High gloss gelcoat finish
- · Low threshold entry
- Corner accessory shelves
- Padded fold up seat
- Padded fold up seat
- Stainless steel grab bars

STANDARD CODES

- ANSI Z124.2
- ASTM F463
- ASTM E84
- SBCCI
- NAHB
- UPC

MASSACHUSETTS ARCHITECTURAL ACCESS BOARD

MAS

(when fully equipped)
Unit configured with standard features, pressure balanced control valve and hand held shower package.

Confirm any requested loose accessories desired by circling the items on page one. Submittal drawing required for Prepackaged model. **NO MODIFICATIONS ACCEPTED.**

All built to order model configurations and submittal drawings must be ordered.

UPC/SKU NUMBERS Left Hand Valve: ______ Right Hand Valve:_____

This model included in the **PRAXIS QUALITY INSTALLATION ASSURANCE PROGRAM.**Important installation procedures **MUST** be followed for the fixture to be granted a warranty.

ATTENTION PLUMBING CONTRACTOR!!! THIS ORDER WILL NOT BE PROCESSED UNLESS THIS DOCUMENT IS SIGNED, DATED AND A CONTACT PHONE NUMBER OF THE PLUMBING CONTRACTOR IS PROVIDED. FOR ORDERS OF FOUR OR MORE UNITS, PARTICIPATION IN THE PRAXIS QUALITY INSTALLATION ASSURANCE PROGRAM IS MANDATORY FOR ACTIVATION OF PRODUCT WARRANTY.

Signed: CONTRACTOR Date: Contact Phone Number: CONTRACTOR

60" Gelcoat Remodel Tub Shower



Hamilton

ADA Tub Showers SECTIONAL GELCOAT

710A- NO M	ODIFICATIONS TO PACKA	GES. FOR BUILT TO ORDER	UNIT, SELECT BASE UNIT AND ACCESSORIES.
PKG ONE-ADA	/ANSI/TAS: G 60	17 TS FB IBS 2P	List: \$2112
17.25" Apı	ron	SI	HIM
	y Valve Wall L/R	WHITE POLYESTER	
Factory In:	stalled Accessories (VA	ALVE/SHOWER KIT NOT I	INCLUDED IN PKG1)
S-BAR	24" X 1.5" SMOOTH	H SS	
S-BAR	24" X 1.5" SMOOTI	H SS	
S-BAR	24" X 1.5" SMOOTI	H SS	
S-BAR	24" X 1.5" SMOOTI	H SS	
S-BAR	24" X 1.5" SMOOTI	H SS	
SEAT	23.5" X 14.5" WOO	ODGRAIN PHENOLIC FOLI	D UP
LOOSE	SELF-LOCKING PUSI	H PINS	
FOR ADA/ANSI/T	AS COMPLIANCE: SEAT	AT HEAD END OF TUB SHA	ALL BE PROVIDED AND SECURELY MOUNTE
INSTALLED ACCES	SORIES MIIST INCLIIDE	· 24" VERTICAL GRAR RAR	R ON VAIVE WALL 24" GRAR RAR ON VALV

FOR ADA/ANSI/TAS COMPLIANCE: SEAT AT HEAD END OF TUB SHALL BE PROVIDED AND SECURELY MOUNTED INSTALLED ACCESSORIES MUST INCLUDE: 24" VERTICAL GRAB BAR ON VALVE WALL, 24" GRAB BAR ON VALVE WALL, TWO 24" GRAB BARS ON BACK WALL, 12" MIN. GRAB BAR ON HEAD WALL, PRESSURE BALANCING MIXING VALVE, HAND HELD SHOWER WITH SLIDE BAR, VACUUM BREAKER AND 60" HOSE. THE UNIT AND ACCESSORIES MUST BE INSTALLED PER ADA/ANSI/TAS & PRAXIS INSTALLATION & WARRANTY GUIDELINES.

	DI RE INZIALLED PEK ADA/ANZI/IAZ & PKAXIZ INZIALLATION & WA	KKANTY GUIDELINES.
BUILD TO	ORDER BASE PLUS ACCESSORIES	
BASE UNIT 1:	G 6017 TS FB I 2P	List: \$975
17.25" Apr		
Handed by	Valve Wall L/R	
Reinforced	for Standard Accessories	
LOOSE	SELF-LOCKING PUSH PINS	
BASE UNIT OP	TIONAL ACCESSORIES	List:
FINISHES		
	FINISH- POLYESTER GELCOAT FINISH: WHITE, BONE, BISCUIT	\$0
GRAB BARS		
S-BAR	24" X 1.5" SMOOTH SS	\$128
S-BAR	24" X 1.25" SMOOTH WHITE	\$154
STANDARD SEA	ATS (ATTACHED)	
SEAT	23.5" X 14.5" WOODGRAIN PHENOLIC FOLD UP	\$520
FACTORY MOD	IFICATIONS	
MOD	VALVE DRILLING - SPECIFY HOLE SIZE	\$56
MOD	INSTALL STANDARD SYMMONS VALVE PACKAGE	\$633
MOD	INSTALL HANS GROHE THERMOSTATIC VALVE PACKAGE (XLT)	\$501
MOD	INSTALL POWERS VALVE PACKAGE (XLT)	\$656
MOD	INSTALL 30" SLIDE BAR / HS KIT	\$411
MOD	INSTALL SS SOAP DISH RECESSED	\$120
MOD	2" STANDARD ROUGH (16.25" APRON)	\$56
CURTAIN RODS	5	
ROD	CURTAIN ROD U CUP HOLDER PAIR	\$14
ROD	1" OD 20 GAUGE SS	\$71
ROD	1" OD 20 GAUGE WHITE	\$138
ROD	5' x 1" OD 20 GAUGE CHROME CURVED WITH BRACKETS	\$148
FIELD INSTALL	D ACCESSORIES	
LOOSE	CURTAIN HEAVY DUTY 66" X 72" WHITE VINYL	\$119
ADDITIONAL ACCI	ESSORIES AND SERVICES MAY BE AVAILABLE UPON REQUEST	



G 6017 TS FB IBS 2P

PHOTOGRAPH AT LEFT
ILLUSTRATES PACKAGE ONE
(HANDED BY VALVE WALL RIGHT)

Sanitary Grade Polyester Gelcoat Three Year Warranty

WELL INFORMATION

WELL DEPTH: 10.25"
WELL L TO R: 50"
WELL FRONT TO BACK: 20"
GALLONS TO OVERFLOW: 35
SLOPE OF DRAIN: .25" per ft.

rev. 09/25/07

Special Notes: This unit complies with ANSI Z124.1, ICC/ ANSI A117.1, UPC, HUD, ASTM F462, ASTM E84, ADA, ABA, SBCCI, NAHB.

Warranty: Gelcoat models have a 3 year limited warranty. Acrylic models have a 5 year limited warranty. Pumps, parts, and accessories 1 year limited warranty. For further details please refer to the complete warranty section.



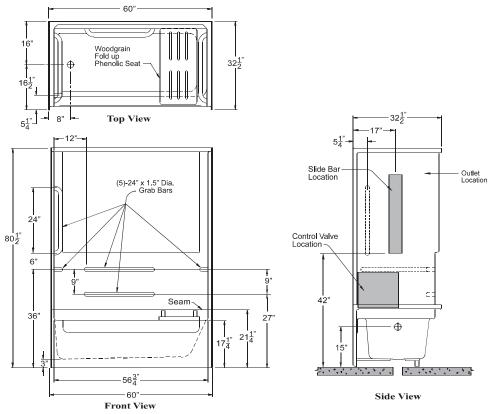
Due to the nature of the materials, dimensions may vary +/- 1/2"

DRAWING REQUEST MUST BE MADE FOR PACKAGE 2 DRAWING AND BULIT TO ORDER UNITS

Hamilton Bathware/Praxis Companies, LLC.

PACKAGE ONE - ADA/ANSI/TAS G 6017 TS FB IBS 2P

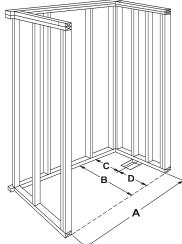
No modifications accepted (Packaged units only)



NOTE: Due to the nature of the materials dimension may vary + - 1/2".

ADA/TAS COMPLIANCE REQUIREMENTS

For ADA/TAS compliance: seat securely mounted at head end, one horizontal grab bar mounted on the valve wall, two horizontal grab bars mounted on the back wall, one horizontal grab bar mounted on the head wall and one vertical grab bar mounted on the valve wall near the entry. Pressure balancing mixing valve, hand held shower with slide bar, vacuum breaker and 60" hose. Unit and accessories must be installed per ADA/TAS and Praxis guidlines.



FRAMING DIMENSIONS

Α	В	С	D
60 <u>1</u> "	32 <u>1</u> "	16"	16 <u>1</u> "

6" x 6" minimum opening in floor for drain connection

STANDARD FEATURES

- High gloss gelcoat finish
- Two piece design
- Phenolic fold up seat
- Stainless steel grab bars

STANDARD CODES

- ANSI Z124.1
- ASTM F463
- ASTM E84
- SBCCI
- NAHB
- UPC

ADA CODES

- ICC/ANSI A117.1
- HUD/ADA
- UFAS
- TAS
- (when fully equipped)

Unit configured with standard features, pressure balanced control valve and hand held shower package.

Confirm any requested loose accessories desired by circling the items on page one. Submittal drawing required for Prepackaged model. **NO MODIFICATIONS ACCEPTED.**

All built to order model configurations and submittal drawings must be ordered.

UPC/SKU NUMBERS Left Hand Valve: Right Hand Valve:

ATTENTION PLUMBING CONTRACTOR!!! THIS ORDER WILL NOT BE PROCESSED UNLESS THIS DOCUMENT IS SIGNED, DATED AND A CONTACT PHONE NUMBER OF THE PLUMBING CONTRACTOR IS PROVIDED.

Signed: CONTRACTOR Date:	Contact Phone Number:	CONTRACTOR
--------------------------	-----------------------	------------

Customer Service: (800)-443-7269 Fax: (731)-925-0379

60" Gelcoat Remodel Tub Shower



Hamilton

MAS Tub Showers SECTIONAL GELCOAT

MAS IOD SHOWERS SECT	IONAL GLICOAI
710B- NO MODIFICATIONS TO PACKAG	ES. FOR BUILT TO ORDER UNIT, SELECT BASE UNIT AND ACCESSORIES.
PKG ONE-MAS: G 6017 TS FB IB:	S 2P MAS List: \$1665
17.25" Apron	SHIM
Handed by Valve Wall L/R	WHITE POLYESTER GELCOAT FINISH
Factory Installed Accessories (VA	LVE/SHOWER KIT NOT INCLUDED IN PKG1)
S-BAR 48" X 1.25" PEENE) SS
S-BAR 48" X 1.25" PEENE	22 (
SEAT 26" X 15" WHITE T	RI FOLD REMOVABLE
LOOSE SELF-LOCKING PUSH	PINS
FOR MAS COMPLIANCE: TRI FOLD REMOV	ABLE SEAT AT HEAD END OF TUB SHALL BE PROVIDED AND SECURELY
MOUNTED, INSTALLED ACCESSORIES MUS	T INCLUDE: TWO 48" PEENED OR TEXTURED GRAB BARS ON BACK
WALL, PRESSURE BALANCING MIXING VA	LVE, HAND HELD SHOWER WITH SLIDE BAR, VACUUM BREAKER AND
60" HOSE. UNIT AND ACCESSORIES INST.	ALLED PER MAS & PRAXIS INSTALLATION & WARRANTY GUIDELINES.

- [
Ь		_
		_
I	AII)	ı,

G 6017 TS FB IBS 2P MAS

PHOTOGRAPH AT LEFT
ILLUSTRATES PACKAGE ONE
(HANDED BY VALVE WALL RIGHT)

Sanitary Grade Polyester Gelcoat Three Year Warranty

BUILD TO	ORDER	BASE PLUS	ACCESSORIES
BASE UNIT 1:	G 6017 TS	FB I 2P MAS	
17.25" Apr	on		SHIM

Handed by Valve Wall L/R
Reinforced for Standard Accessories
LOOSE SELF-LOCKING PUSH PINS

BASE UNIT OPTIONAL ACCESSORIES	List:
FINISHES	
STANDARD FINISH- POLYESTER GELCOAT FINISH: WHITE, BONE, BISCUIT	\$0
GRAB BARS	
C DAD 4011 V 1 OF 11 DEFNED CC	Ć10

STANDARD FINISH- POLYESTER GELCOAT FINISH: WHITE, BONE, BISCUIT \$0					
GRAB BARS					
S-BAR	48" X 1.25" PEENED SS	\$139			
S-BAR	48" X 1.25" TEXTURED WHITE	\$329			
STANDARD S	EATS (REMOVABLE)				
SEAT	26" X 15" WHITE TRI FOLD REMOVABLE	\$434			
FACTORY MO	DIFICATIONS				
MOD	VALVE DRILLING - SPECIFY HOLE SIZE	\$56			
MOD	INSTALL STANDARD SYMMONS VALVE PACKAGE	\$633			
MOD	INSTALL HANS GROHE THERMOSTATIC VALVE PACKAGE (XLT)	\$501			
MOD	INSTALL POWERS VALVE PACKAGE (XLT)	\$656			
MOD	INSTALL 30" SLIDE BAR / HS KIT	\$411			
MOD	2" STANDARD ROUGH (16.25" APRON)	\$56			
CURTAIN RO I	DS .				
ROD	CURTAIN ROD U CUP HOLDER PAIR	\$14			
ROD	1" OD 20 GAUGE SS GROMMET STYLE	\$71			
ROD	1" OD 20 GAUGE WHITE GROMMET STYLE	\$138			
ROD	5' x 1" OD 20 GAUGE CHROME CURVED WITH BRACKETS	\$148			
FIELD INSTALLED ACCESSORIES					

CURTAIN HEAVY DUTY 66" X 72" WHITE VINYL

ADDITIONAL ACCESSORIES AND SERVICES MAY BE AVAILABLE UPON REQUEST

WELL INFORMATION	
------------------	--

_

710B	rev. 09/25/07
G 6017 TS FB I 2P MAS	
OD: 60" x 32.5" x 80.5"	
3" ABOVE FLOOR ROUGH	
WEIGHT: 200	
LOAD FACTOR: 1.26	
HANDED BY: VALVE WALL L/R	

Special Notes: This unit complies with ANSI Z124.1, UPC, HUD, ASTM F462, ASTM E84, MAS, ABA, SBCCI, NAHB.

Warranty: Gelcoat models have a 3 year limited warranty. Acrylic models have a 5 year limited warranty. Pumps, parts, and accessories 1 year limited warranty. For further details please refer to the complete warranty section.

Due to the nature of the materials, dimensions may vary +/- $1/2^n$.

DRAWING REQUEST MUST BE MADE FOR PACKAGE 2 DRAWING AND BULIT TO ORDER UNITS



Hamilton Bathware/Praxis Companies, LLC.

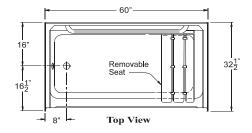
435 Industrial Road, Savannah • Tennessee 38372 • Customer Service: 800.326.5489 • Fax: 888.246.0466 • www.hamiltonbathware.com

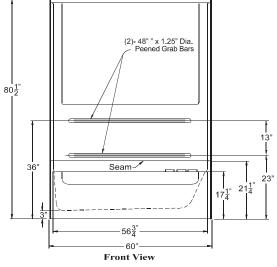
\$119

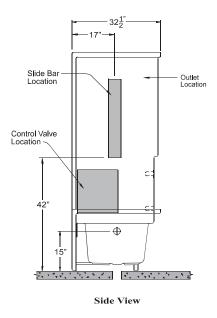
List: \$952

PACKAGE ONE - MAS G 6017 TS FB IBS 2P MAS

No modifications accepted (Packaged units only)





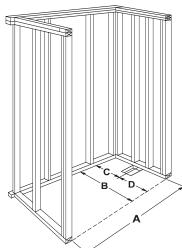


NOTE: Due to the nature of the materials dimension may vary + - 1/2".

MAS COMPLIANCE REQUIREMENTS

For MAS compliance: removable seat securely mounted at head end, two horizontal grab bars mounted on the back wall. Pressure balancing mixing valve, hand held shower with slide bar, vacuum breaker and 60" hose.

Unit and accessories installed per MAS and Praxis guidlines.



FRAMING DIMENSIONS

Α	В	С	D
60 <u>1</u> "	32 <u>1</u> "	16"	16 <u>1</u> "

6" x 6" minimum opening in floor for drain connection

STANDARD FEATURES

- High gloss gelcoat finish
- Two piece design
- Removable seat
- Stainless steel grab bars

STANDARD CODES

- ANSI Z124.1ASTM F463
- /\OTN1 --
- ASTM E84
- SBCCI
- NAHB
- UPC

MASSACHUSETTS ARCHITECTURAL ACCESS BOARD

MAS

(when fully equipped)
Unit configured with standard features, pressure balanced control valve and hand held shower package.

Confirm any requested loose accessories desired by circling the items on page one. Submittal drawing required for Prepackaged model. **NO MODIFICATIONS ACCEPTED.**

All built to order model configurations and submittal drawings must be ordered.

UPC/SKU NUMBERS Left Hand Valve: _____ Right Hand Valve: _____

ATTENTION PLUMBING CONTRACTOR!!! THIS ORDER WILL NOT BE PROCESSED UNLESS THIS DOCUMENT IS SIGNED, DATED AND A CONTACT PHONE NUMBER OF THE PLUMBING CONTRACTOR IS PROVIDED.

Signed: CONTRACTOR Date: Contact Phone Number: CONTRACTOR

Customer Service: (800)-443-7269 Fax: (731)-925-0379

64" Gelcoat Remodel Shower



Hamilton

ADA Roll-In Showers SECTIONAL GELCOAT

711A- NO MODIFICATIONS TO PACKAGES. FOR BUILT TO ORDER UNIT, SELEC	T BASE UNIT AND ACCESSORIES.
PKG ONE-ADA/ANSI: G 6037 IBS 3P	List: \$2408
1.25" NO RECESS BF THRESHOLD MUDSET	
Handed by SEAT L/R WHITE POLYESTER GELCOAT	
Factory Installed Accessories (VALVE/SHOWER KIT NOT INCLUDED	IN PKG1)
S-BAR 24" X 1.5" SMOOTH SS S-BAR	
SEAT 28.5" X 21" FRAMELESS WHITE HDPE LOOSE	
FOR ADA/ANSI COMPLIANCE WITH SEAT: INSTALLED ACCESSORIES MUST INC	
BALANCING MIXING VALVE, HAND HELD SHOWER WITH SLIDE BAR (BACK WA	LL, WITH IN REACH OF SEATED
USER), VACUUM BREAKER AND 60" HOSE. UNIT AND ACCESSORIES INSTALLE	D PER ADA/ANSI & PRAXIS
INSTALLATION & WARRANTY GUIDELINES.	
PKG TWO-ADA/ANSI: G 6037 IB 3P	List: \$1764

INSTALLATION & WARRANT I COLDELINES.	
PKG TWO-ADA/ANSI: G 6037 IB 3P	List: \$1764
1.25" NO RECESS BF THRESHOLD MUDEST	
Handed by CENTER DRAIN WHITE POLYESTER GELCOAT FINISH	
Factory Installed Accessories (VALVE/SHOWER KIT NOT INCLUDED IN PKG2)	
S-BAR 24" X 1.5" SMOOTH SS S-BAR 24" X 1.5	5" SMOOTH SS
S-BAR 48" X 1.5" SMOOTH SS LOOSE SELF-LOO	
FOR ADA/ANSI COMPLIANCE LESS SEAT:INSTALLED ACCESSORIES MUST INCLUDE: (3) S	
BALANCING MIXING VALVE, HAND HELD SHOWER WITH SLIDE BAR (ON ANY WALL), VA	
60" HOSE. UNIT AND ACCESSORIES INSTALLED PER ADA/ANSI & PRAXIS INSTALLATIOI	N & WARRANTY
GUIDELINES.	

OUIDELINES.			
BUILD TO	ORDER BASE PLUS ACCESSORIES		
BASE UNIT 1:	G 6037 I 3P	List: \$1430	
	HRESHOLD HEIGHT MUDSET Handed by CENTER DI		
Reinforce	d for Standard Accessories: LOOSE SELF-LOC	KING PUSH PINS	
	PTIONAL ACCESSORIES List:		
FINISHES			
STANDARI	D FINISH- POLYESTER GELCOAT FINISH: WHITE, BONE, BISCUIT	\$0	
GRAB BARS			
S-BAR	24" x 1.5" SMOOTH SS	\$117	
S-BAR	24" x 1.25" SMOOTH WHITE	\$154	
S-BAR	36" x 1.5" SMOOTH SS	\$127	
S-BAR	36" x 1.25" SMOOTH WHITE	\$165	
S-BAR	48" x 1.5" SMOOTH SS	\$135	
S-BAR	48" x 1.25" SMOOTH WHITE	\$238	
INSIDE CURTA	IN LINE SEATS (REVISED ADA-ABA 2004)		
SEAT	28.5" X 21" FRAMELESS WHITE HDPE	\$723	
SEAT	28.5" X 21" FRAMELESS WHITE PADDED	\$723	
SEAT	28.5" X 21" FRAMELESS WOODGRAIN PHENOLIC	\$723	
FACTORY MO	DIFICATIONS		
MOD	VALVE DRILLING - SPECIFY HOLE SIZE	\$56	
MOD	1.25" NO RECESS BF THRESHOLD	\$111	
MOD	2" THRESHOLD	\$0	
MOD	INSTALL 30" SLIDE BAR / HS KIT	\$411	
MOD	INSTALL STANDARD SYMMONS VALVE PACKAGE	\$633	
MOD	INSTALL HANS GROHE THERMOSTATIC VALVE PACKAGE (XLT)	\$501	
MOD	INSTALL POWERS VALVE PACKAGE (XLT)	\$656	
CURTAIN RODS			
ROD	CURTAIN ROD U CUP HOLDER PAIR	\$14	
ROD	1" OD 20 GAUGE SS	\$71	
ROD	1" OD 20 GAUGE WHITE	\$138	
FIELD INSTALLED ACCESSORIES			
LOOSE	CURTAIN PREMIUM 66" X 72" WHITE NYLON WTD	\$180	
LOOSE	CURTAIN HEAVY DUTY 66" X 72" WHITE VINYL WTD	\$119	
LOOSE	TUBGUARD P3 PRO FIELD INST 60" X 30" ADA	\$74	
ADDITIONAL ACC	CESSORIES AND SERVICES MAY BE AVAILABLE UPON REQUEST		

G 6037 IBS 3P

PHOTOGRAPH AT LEFT
ILLUSTRATES PACKAGE ONE
(HANDED BY SEAT LEFT)

Sanitary Grade Polyester Gelcoat Three Year Warranty

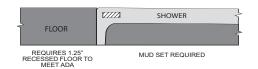
Primary Applications:

- Healthcare
- College Dormitory
- Hospitality
- Schools
- Assisted Living

ADA Transfer Shower Threshold Requirements:

NO CURB ALLOWED

1.25" RECESS THRESHOLD



711A rev. 09/25/07

G 6037 I 3P

OD: 64" x 35" x 75.25"

ID: 60" x 32" CENTER POINT

WEIGHT: 230

LOAD FACTOR: 1.88

HANDED BY: CENTER DRAIN OR SEAT L/R

Special Notes: This unit complies with ANSI Z124.2, ICC/ ANSI A117.1, UPC, HUD, ASTM F462. ASTM E84. ADA. ABA, SBCCI, NAHB, UFAS.

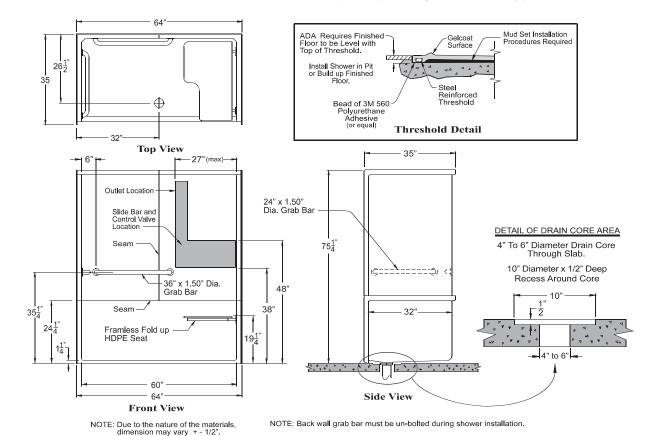


Warranty: Gelcoat models have a 3 year limited warranty. Acrylic models have a 5 year limited warranty. Pumps, parts, and accessories 1 year limited warranty. For further details please refer to the complete warranty section. Due to the nature of the materials, dimensions may vary +/- 1/2" DRAWING REQUEST MUST BE MADE FOR PACKAGE 2 DRAWING AND BULIT TO ORDER UNITS.

Hamilton Bathware/Praxis Companies, LLC.

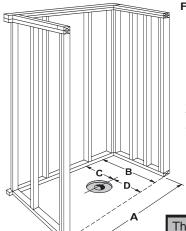
PACKAGE ONE - ADA/ANSI G 6037 IBS 3P

No modifications accepted (Packaged units only)



ADA COMPLIANCE REQUIREMENTS

For ADA compliance with seat: Installed accessories must include: L-shaped fold up seat, 2 horizontal grab bars, pressure balancing mixing valve, hand held shower with slide bar (on back wall within reach of seated user), vacuum breaker and 60" hose. Unit and accessories must be installed per ADA and Praxis guidelines.



FRAMING DIMENSIONS

L	Α	В	С	D
	64 <u>1"</u>	35"	$26\frac{1}{2}$	8 <u>1</u> "

10" Diameter x 1/2" Deep Recess Around Drain Core

Unit must be installed into a recessed pit -or- build up finished floor to comply with ADA threshold guidelines.

STANDARD FEATURES

- High gloss gelcoat finish
- Low threshold entry
- Three piece design
- HDPE fold up seat
- Stainless steel grab bars

STANDARD CODES

- ANSI Z124.2
- ASTM F463
- ASTM E84
- SBCCI
- NAHB
- UPC

ADA CODES

- ICC/ANSI A117.1
- HUD/ADA
- UFAS

(when fully equipped)

Unit configured with standard features, pressure balanced control valve and hand held shower package.

Confirm any requested loose accessories desired by circling the items on page one. Submittal drawing required for Prepackaged model. **NO MODIFICATIONS ACCEPTED.**

All built to order model configurations and submittal drawings must be ordered.

UPC/SKU NUMBERS Left Hand Valve: _____ Right Hand Valve: ____

This model included in the **PRAXIS QUALITY INSTALLATION ASSURANCE PROGRAM.**Important installation procedures **MUST** be followed for the fixture to be granted a warranty.

ATTENTION PLUMBING CONTRACTOR!!! THIS ORDER WILL NOT BE PROCESSED UNLESS THIS DOCUMENT IS SIGNED, DATED AND A CONTACT PHONE NUMBER OF THE PLUMBING CONTRACTOR IS PROVIDED. FOR ORDERS OF FOUR OR MORE UNITS, PARTICIPATION IN THE PRAXIS QUALITY INSTALLATION ASSURANCE PROGRAM IS MANDATORY FOR ACTIVATION OF PRODUCT WARRANTY.

Signed: CONTRACTOR Date: Contact Phone Number: CONTRACTOR

Praxis Quality Installation Assurance Program Information: Phone: (800)-759-7744 ext: 29.

Customer Service: (800)-443-7269 Fax: (731)-925-0379

64" Gelcoat Remodel Shower



Hamilton

MAS Roll-In Showers SECTIONAL GELCOAT

	FOR BUILT TO ORDER UNIT, SELECT BASE UNIT AND ACCESSORIES.
PKG ONE-MAS: G 6037 IBS 3P MAS	List: \$2429
1.25" NO RECESS BF THRESHOLD	MUDSET
Handed by SEAT L/R	WHITE POLYESTER GELCOAT FINISH
Factory Installed Accessories (VALVE)	/SHOWER KIT NOT INCLUDED IN PKG1)
S-BAR 24" X 1.25" PEENED SS	
S-BAR 36" X 1.25" PEENED SS	
SEAT 28.5" X 21" FRAMELESS	S WHITE PADDED
LOOSE SELF-LOCKING PUSH PIN	
FOR MAS COMPLIANCE WITH SEAT: NO CURB	ALLOWED, INSTALLED ACCESSORIES MUST INCLUDE: PEENED OR
TEVTIDED I DAD DANNEN I CEAT DDECCIDE	DALANCING MIVING VALVE HAND HELD CHOWED WITH CLIDE DAD

FOR MAS COMPLIANCE WITH SEAT: NO CURB ALLOWED, INSTALLED ACCESSORIES MUST INCLUDE: PEENED OR TEXTURED L-BAR, PADDED L-SEAT, PRESSURE BALANCING MIXING VALVE, HAND HELD SHOWER WITH SLIDE BAR (BACK WALL, WITH IN REACH OF SEATED USER), VACUUM BREAKER AND 60" HOSE. UNIT AND ACCESSORIES INSTALLED PER MAS & PRAXIS INSTALLATION & WARRANTY GUIDELINES.

	AS & PRAXIS INSTALLATION & WARRANTT GUIDELINES.	
BUILD TO	ORDER BASE PLUS ACCESSORIES	
BASE UNIT 1:	G 6037 I 3P MAS	List: \$1432
	RESHOLD HEIGHT MUDSET Handed by CENTER DR	AIN OR SEAT SIDE
Reinforced	for Standard Accessories	
LOOSE	SELF-LOCKING PUSH PINS	
BASE UNIT OPT	FIONAL ACCESSORIES	List:
FINISHES		
STANDARD	FINISH- POLYESTER GELCOAT FINISH: WHITE, BONE, BISCUIT	\$0
GRAB BARS	· · ·	
S-BAR	24" x 1.25" PEENED SS	\$136
S-BAR	24" x 1.25" TEXTURED WHITE	\$157
S-BAR	36" x 1.25" PEENED SS	\$138
S-BAR	36" x 1.25" TEXTURED WHITE	\$176
INSIDE CURTAI	N LINE SEATS (REVISED ADA-ABA 2004)	
SEAT	28.5" X 21" FRAMELESS WHITE PADDED	\$723
FACTORY MOD		
MOD	VALVE DRILLING - SPECIFY HOLE SIZE	\$56
MOD	1.25" NO RECESS BF THRESHOLD	\$111
MOD	2" THRESHOLD	\$0
MOD	INSTALL 30" SLIDE BAR / HS KIT	\$411
MOD	INSTALL STANDARD SYMMONS VALVE PACKAGE	\$633
MOD	INSTALL HANS GROHE THERMOSTATIC VALVE PACKAGE (XLT)	\$501
MOD	INSTALL POWERS VALVE PACKAGE (XLT)	\$656
CURTAIN RODS		
ROD	CURTAIN ROD U CUP HOLDER PAIR	\$14
ROD	1" OD 20 GAUGE SS	\$71
ROD	1" OD 20 GAUGE WHITE	\$138
	D ACCESSORIES	
LOOSE	CURTAIN PREMIUM 66" X 72" WHITE NYLON WTD	\$180
LOOSE	CURTAIN HEAVY DUTY 66" X 72" WHITE VINYL WTD	\$119
LOOSE	TUBGUARD P3 PRO FIELD INST 60" X 30" ADA	\$74
ADDITIONAL ACCE	SSORIES AND SERVICES MAY BE AVAILABLE UPON REQUEST	

G 6037 IBS 3P MAS

PHOTOGRAPH AT LEFT
ILLUSTRATES PACKAGE ONE
(HANDED BY SEAT LEFT)

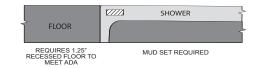
Sanitary Grade Polyester Gelcoat Three Year Warranty

Primary Applications:

- Healthcare
- College Dormitory
- Hospitality
- Schools
- Assisted Living

MAS Roll-In Shower Threshold Requirements:

NO CURB ALLOWED 1.25" RECESS THRESHOLD





711B	rev. 09/25/07
G 6037 I 3P MAS	
OD: 64" x 35" x 75.25"	
ID: 60" x 32" CENTER POINT	
WEIGHT: 230	
LOAD FACTOR: 1.88	
HANDED BY: CENTER DRAIN OR SE	AT L/R

Special Notes: This unit complies with MAS, ANSI Z124.2, NAHB, UPC, ASTM F462, ASTM E84.

Warranty: Gelcoat models have a 3 year limited warranty. Acrylic models have a 5 year limited warranty. Pumps, parts, and accessories 1 year limited warranty. For further details please refer to the complete warranty section.

Due to the nature of the materials, dimensions may vary +/_ 1/2".

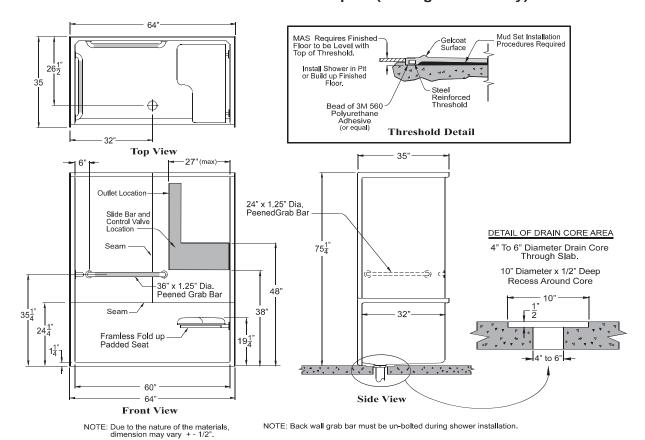
DRAWING REQUEST MUST BE MADE FOR PACKAGE 2 DRAWING AND BULIT TO ORDER UNITS.



Hamilton Bathware/Praxis Companies, LLC.

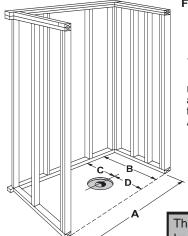
PACKAGE ONE - MAS G 6037 IBS 3P MAS

No modifications accepted (Packaged units only)



MAS COMPLIANCE REQUIREMENTS

For ADA compliance with seat: Installed accessories must include: L-shaped padded fold up seat, two horizontal grab bars, pressure balancing mixing valve, hand held shower with slide bar (on back wall within reach of seated user), vacuum breaker and 60" hose. Unit and accessories must be installed per MAS and Praxis guidelines.



FRAMING DIMENSIONS

Α	В	С	D
64 <u>1</u> "	35"	26 <u>1</u> "	8 <u>1</u> "

10" Diameter x 1/2" Deep Recess Around Drain Core

Unit must be installed into a recessed pit -or- build up finished floor to comply with ADA threshold guidelines.

STANDARD FEATURES

- High gloss gelcoat finish
- Low threshold entry
- Three piece design
- White padded fold up seat
- Stainless steel grab bars

STANDARD CODES

- ANSI Z124.2
- ASTM F463
- ASTM E84
- SBCCI
- 000001
- NAHBUPC
- lı.

Unit configured with standard features, pressure balanced control valve and hand held shower package.

(when fully equipped)

MASSACHUSETTS ARCHITECTURAL

ACCESS BOARD

MAS

Confirm any requested loose accessories desired by circling the items on page one. Submittal drawing required for Prepackaged model. **NO MODIFICATIONS ACCEPTED.**

All built to order model configurations and submittal drawings must be ordered.

UPC/SKU NUMBERS Left Hand Valve: Right Hand Valve:

This model included in the **PRAXIS QUALITY INSTALLATION ASSURANCE PROGRAM.**Important installation procedures **MUST** be followed for the fixture to be granted a warranty.

ATTENTION PLUMBING CONTRACTOR!!! THIS ORDER WILL NOT BE PROCESSED UNLESS THIS DOCUMENT IS SIGNED, DATED AND A CONTACT PHONE NUMBER OF THE PLUMBING CONTRACTOR IS PROVIDED. FOR ORDERS OF FOUR OR MORE UNITS, PARTICIPATION IN THE PRAXIS QUALITY INSTALLATION ASSURANCE PROGRAM IS MANDATORY FOR ACTIVATION OF PRODUCT WARRANTY.

Signed:	CONTRACTOR	Date:		Contact Phone Number:	CONTRACTOR
---------	------------	-------	--	-----------------------	------------

40" Gelcoat Remodel Shower



Hamilton

ADA/ANSI Transfer Showers SECTIONAL GELCOAT

	OR BUILT TO ORDER UNIT, SELECT BASE UNIT AND ACCESSORIES.
PKG ONE-ADA/ANSI: G 3637 IBS 3P	List: \$2043
.5" NO RECESS BF THRESHOLD	MUDSET
Handed by Valve Wall L/R	
Factory Installed Accessories (VALVE/	SHOWER KIT NOT INCLUDED IN PKG1)
L-BAR 33.5" X 20" X 1.5" SMO	OTH SS
S-BAR 24" x 1.5" SMOOTH SS	
SEAT 32" X 21" FRAMELESS W	HITE HDPE FOLD UP
LOOSE SELF-LOCKING PUSH PINS	
	WED, INSTALLED ACCESSORIES MUST INCLUDE: L-BAR AND
	ING MIXING VALVE, HAND HELD SHOWER WITH SLIDE BAR,
VACUUM BREAKER AND 60" HOSE. UNIT AND A	ACCESSORIES INSTALLED PER ADA/ANSI & PRAXIS
INSTALLATION & WARRANTY GUIDELINES.	•
BUILD TO ORDER BASE F	PLUS ACCESSORIES

INSTALLATION & WARRANTY GUIDELINES.					
BUILD TO	ORDER BASE PLUS ACCESSORIES				
BASE UNIT 1:	G 3637 I 3P	List: \$961			
	HRESHOLD HEIGHT MUDSET				
Handed b	y Valve Wall L/R				
	for Standard Accessories				
LOOSE	SELF-LOCKING PUSH PINS				
BASE UNIT OP	TIONAL ACCESSORIES	List:			
FINISHES					
) FINISH- POLYESTER GELCOAT FINISH: WHITE, BONE, BISCUIT	\$0			
GRAB BARS					
S-BAR	24" x 1.5" SMOOTH SS	\$128			
S-BAR	24" x 1.25" SMOOTH WHITE	\$154			
L-BAR	33.5" X 20" X 1.5" SMOOTH SS	\$182			
L-BAR	33.5" X 20" X 1.25" SMOOTH WHITE	\$284			
	IN LINE SEATS (REVISED ADA-ABA 2004)				
SEAT	32" X 21" FRAMELESS WHITE HDPE FOLD UP	\$747			
SEAT	32" X 21" FRAMELESS WHITE PADDED FOLD UP	\$747			
SEAT	32" X 21" FRAMELESS WOODGRAIN PHENOLIC FOLD UP	\$747			
	FACTORY MODIFICATIONS				
MOD	VALVE DRILLING - SPECIFY HOLE SIZE	\$56			
MOD	.5" NO RECESS BF THRESHOLD	\$111			
MOD	INSTALL STANDARD SYMMONS VALVE PACKAGE	\$633			
MOD	INSTALL HANS GROHE THERMOSTATIC VALVE PACKAGE (XLT)	\$501			
MOD	INSTALL POWERS VALVE PACKAGE (XLT)	\$656			
MOD	INSTALL 30" SLIDE BAR / HS KIT	\$411			
MOD	ARMORSHIELD P3 PROTECTION	\$149			
CURTAIN ROD					
ROD	CURTAIN ROD U CUP HOLDER PAIR	\$14			
ROD	1" OD 20 GAUGE SS	\$71			
ROD	1" OD 20 GAUGE WHITE	\$138			
	ED ACCESSORIES	Ć110			
LOOSE	CURTAIN PREMIUM 42" X 72" WHITE NYLON WTD	\$118			
LOOSE	CURTAIN HEAVY DUTY 42" X 72" WHITE VINYL WTD	\$96			
LOOSE	TUBGUARD P3 PRO FIELD INST 36" ADA	\$74			
ADDITIONAL ACC	ESSORIES AND SERVICES MAY BE AVAILABLE UPON REQUEST				

G 3637 IBS 3P

PHOTOGRAPH AT LEFT
ILLUSTRATES PACKAGE ONE
(HANDED BY VALVE WALL RIGHT)

Sanitary Grade Polyester Gelcoat Three Year Warranty

Primary Applications:

- Healthcare
- College Dormitory
- Hospitality
- Assisted Living

ADA Transfer Shower Threshold Requirements:

.50" NO RECESS THRESHOLD



712A	rev. 09/25/07
G 3637 I 3P	
OD: 40.25" x 39.5" x 77.25"	
ID: 36" x 36" CENTER POINT	
WEIGHT: 165	
LOAD FACTOR: 1.06	
HANDED BY: VALVE WALL L/R	

*UNIT IS NOT AVAILABLE IN NORTHEAST MARKET. SEE COMPARABLE UNIT 713 G 3636 IBS 3P.

Special Notes: This unit complies with ANSI Z124.2, ICC/ ANSI A117.1, UPC, HUD, ASTM F462, ASTM E84, ADA, ABA, SBCCI, NAHB, UFAS.

Warranty: Gelcoat models have a 3 year limited warranty. Acrylic models have a 5 year limited warranty. Pumps, parts, and accessories 1 year limited warranty. For further details please refer to the complete warranty section.

Due to the nature of the materials, dimensions may vary +/- 1/2".

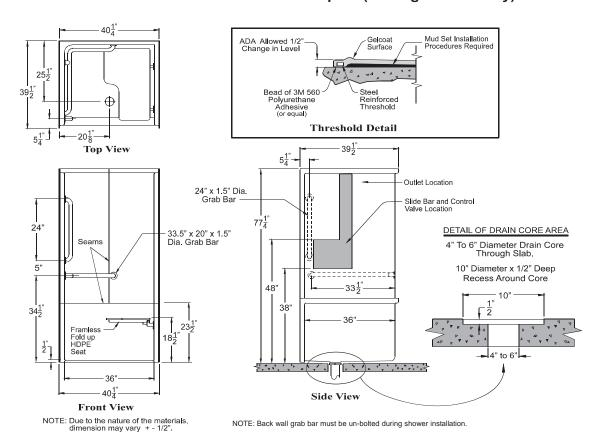
DRAWING REQUEST MUST BE MADE FOR PACKAGE 2 DRAWING AND BULIT TO ORDER UNITS.



Hamilton Bathware/Praxis Companies, LLC.

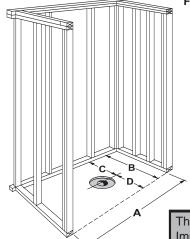
PACKAGE ONE - ADA/ANSI G 3637 IBS 3P

No modifications accepted (Packaged units only)



ADA COMPLIANCE REQUIREMENTS

For ADA compliance Installed accessories must include: L-shaped fold up seat, horizontal L-grab bar, vertical grab bar near the entry, pressure balancing mixing valve, hand held shower with slide bar, vacuum breaker and 60" hose. Unit and accessories must be installed per ADA and Praxis guidelines.



FRAMING DIMENSIONS

Α	В	С	D
4017	39 <u>1</u> "	25 ¹ / ₂	14"

10" Diameter x 1/2" Deep Recess Around Drain Core

STANDARD FEATURES

- · High gloss gelcoat finish
- Low threshold entry
- Three piece design
- HDPE fold up seat
- Stainless steel grab bars

STANDARD CODES

- ANSI Z124.2
- ASTM F463
- ASTM E84
- SBCCI
- UPC
- NAHB

ADA CODES

- ICC/ANSI A117.1
- HUD/ADA
- UFAS

(when fully equipped)

Unit configured with standard features, pressure balanced control valve and hand held shower package.

Confirm any requested loose accessories desired by circling the items on page one. Submittal drawing required for Prepackaged model. NO MODIFICATIONS ACCEPTED.

All built to order model configurations and submittal drawings must be ordered.

UPC/SKU NUMBERS Left Hand Valve: Right Hand Valve:

This model included in the PRAXIS QUALITY INSTALLATION ASSURANCE PROGRAM. Important installation procedures MUST be followed for the fixture to be granted a warranty.

ATTENTION PLUMBING CONTRACTOR!!! THIS ORDER WILL NOT BE PROCESSED UNLESS THIS DOCUMENT IS SIGNED, DATED AND A CONTACT PHONE NUMBER OF THE PLUMBING CONTRACTOR IS PROVIDED. FOR ORDERS OF FOUR OR MORE UNITS, PARTICIPATION IN THE PRAXIS QUALITY INSTALLATION ASSURANCE PROGRAM IS MANDATORY FOR ACTIVATION OF PRODUCT WARRANTY.

Signed: CONTRACTOR Date: Contact Phone Number: CONTRACTOR

40" Gelcoat Remodel Shower



Hamilton

MAS Transfer Showers SECTIONAL GELCOAT

MAS	iranste	r snowers 3	CHONAL GELCOAL	
712	B- NO MODII	FICATIONS TO PACKAGES. F	OR BUILT TO ORDER UNIT, SELECT BASE UNI	T AND ACCESSORIES.
PKG (ONE-MAS: 0	3637 IBS 3P MAS	List: \$1	930
	.5" NO RECES	S BF THRESHOLD	MUDSET	
	Handed by Vo	alve Wall L/R	WHITE POLYESTER GELCOAT FINISH	
	Factory Instal	led Accessories (VALVE/	SHOWER KIT NOT INCLUDED IN PKG1)	
	L-BAR 3	33.5" X 20" X 1.25" PEE	ENED SS	
	SEAT 3	32" X 21" FRAMELESS W	/HITE PADDED FOLD UP	
	LOOSE S	SELF-LOCKING PUSH PIN	S	
FOR M	AS COMPLIANO	CE INSTALLED ACCESSORII	ES MUST INCLUDE PEENED OR TEXTURED	L-BAR, PADDED L-SEAT,
PRESSU	JRE BALANCIN	G MIXING VALVE, HAND H	HELD SHOWER WITH SLIDE BAR, VACUUM	BREAKER AND 60"
HOSE.	UNIT AND ACC	ESSORIES INSTALLED PER	MAS & PRAXIS INSTALLATION & WARRA	NTY GUIDELINES.
BUI	LD TO (ORDER BASE	PLUS ACCESSORIES	
BASE	UNIT 1: (G 3637 I 3P MAS		List: \$951
	SPECIFY THRE	SHOLD HEIGHT	MUDSET	-
	Handed by Vo	alve Wall L/R		
	Reinforced fo	r Standard Accessories		
	LOOSE S	SELF-LOCKING PUSH PIN	S	
BASE	UNIT OPTIC	ONAL ACCESSORIES		List: \$
FINIS	HES			
	STANDARD FI	NISH- POLYESTER GELCO	AT FINISH: WHITE, BONE, BISCUIT	\$0
GRAB	BARS			
		33.5" X 20" X 1.25" PEE		\$232
	L-BAR 3	33.5" X 20" X 1.25" TEX	CTURED WHITE	\$290
INSID		LINE SEATS (REVISED		
	SEAT 3	32" X 21" FRAMELESS W	/HITE PADDED FOLD UP	\$747
	SEAT 3	32" X 14.5" WHITE PADI	DED W/LEGS (Bariatrics)	\$1281
FACTO	ORY MODIF			
	MOD \	/ALVE DRILLING - SPECIF	Y HOLE SIZE	\$56
	MOD .	5" NO RECESS BF THRES	SHOLD	\$111
	MOD I	NSTALL STANDARD SYM	MONS VALVE PACKAGE	\$633
			HERMOSTATIC VALVE PACKAGE (XLT)	\$501
		NSTALL POWERS VALVE		\$656
	MOD I	NSTALL 30" SLIDE BAR ,	/ HS KIT	\$411
	AIN RODS			
		CURTAIN ROD U CUP HO	LDER PAIR	\$14
		I" OD 20 GAUGE SS		\$71
		I" OD 20 GAUGE WHITE		\$138
		ACCESSORIES		
			X 72" WHITE NYLON WTD	\$118
		TUBGUARD P3 PRO FIELD		\$74
ADDITI	ONAL ACCESS	ORIES AND SERVICES M	AY BE AVAILABLE UPON REQUEST	

^{*}UNIT IS NOT AVAILABLE IN NORTHEAST MARKET. SEE COMPARABLE UNIT G 3636 IBS 3P MAS.

7100

G 3637 IBS 3P MAS

PHOTOGRAPH AT LEFT
ILLUSTRATES PACKAGE ONE
(HANDED BY VALVE WALL RIGHT)

Sanitary Grade Polyester Gelcoat Three Year Warranty

Primary Applications:

- Healthcare
- College Dormitory
- Hospitality
- Assisted Living

MAS Transfer Shower Threshold Requirements:

.50" NO RECESS THRESHOLD



/ 12B	rev. 09/25/0/
G 3637 I 3P MAS	
OD: 40.25" x 39.5" x 77.25"	
ID: 36" x 36" CENTER POINT	
WEIGHT: 165	
LOAD FACTOR: 1.06	
HANDED BY: VALVE WALL L/R	

Special Notes: This unit complies with MAS, ANSI Z124.2, NAHB, UPC, ASTM F462, ASTM E84.

Warranty: Gelcoat models have a 3 year limited warranty. Acrylic models have a 5 year limited warranty. Pumps, parts, and accessories 1 year limited warranty. For further details please refer to the complete warranty section.

Due to the nature of the materials, dimensions may vary +/- 1/2".

DRAWING REQUEST MUST BE MADE FOR PACKAGE 2 DRAWING AND BULIT TO ORDER UNITS.

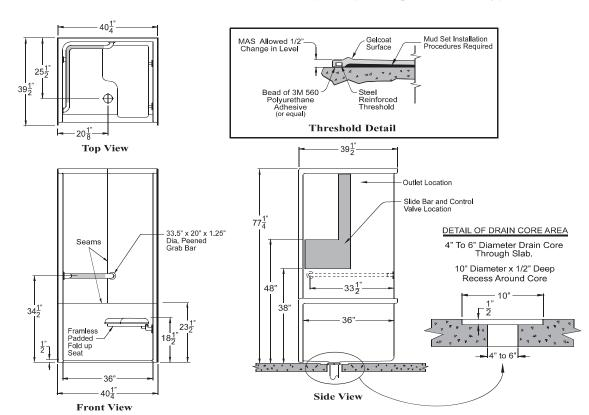


00 /05 /07

Hamilton Bathware/Praxis Companies, LLC.

PACKAGE ONE - MAS G 3637 IBS 3P MAS

No modifications accepted (Packaged units only)



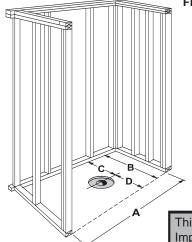
NOTE: Due to the nature of the materials, dimension may vary + - 1/2".

NOTE: Back wall grab bar must be un-bolted during shower installation.

MAS COMPLIANCE REQUIREMENTS

For MAS compliance Installed accessories must include: peened L-grab bar, padded L-shaped fold up seat, pressure balancing mixing valve, hand held shower with 30" slide bar, vacuum breaker and 60" hose.

Unit and accessories must be installed per MAS and Praxis guidelines.



FRAMING DIMENSIONS

Α	В	С	D
40 <u>1</u> "	39 <u>1</u> "	$25\frac{1}{2}$	14"

10" Diameter x 1/2" Deep Recess Around Drain Core

STANDARD FEATURES

- · High gloss gelcoat finish
- Low threshold entry
- Three piece design
- White padded fold up seat
- Stainless steel grab bar

STANDARD CODES

- ANSI Z124.2
- ASTM F463
- ASTM E84
- SBCCI
- NAHB
- UPC

MASSACHUSETTS ARCHITECTURAL ACCESS BOARD

MAS

(when fully equipped)
Unit configured with standard
features, pressure balanced
control valve and hand held
shower package.

Confirm any requested loose accessories desired by circling the items on page one. Submittal drawing required for Prepackaged model. **NO MODIFICATIONS ACCEPTED.**

All built to order model configurations and submittal drawings must be ordered.

UPC/SKU NUMBERS Left Hand Valve: _____ Right Hand Valve: ____

This model included in the **PRAXIS QUALITY INSTALLATION ASSURANCE PROGRAM.**Important installation procedures **MUST** be followed for the fixture to be granted a warranty.

ATTENTION PLUMBING CONTRACTOR!!! THIS ORDER WILL NOT BE PROCESSED UNLESS THIS DOCUMENT IS SIGNED, DATED AND A CONTACT PHONE NUMBER OF THE PLUMBING CONTRACTOR IS PROVIDED. FOR ORDERS OF FOUR OR MORE UNITS, PARTICIPATION IN THE PRAXIS QUALITY INSTALLATION ASSURANCE PROGRAM IS MANDATORY FOR ACTIVATION OF PRODUCT WARRANTY.

Signed: CONTRACTOR Date: Contact Phone Number: CONTRACTOR

40" Gelcoat Remodel Shower



Hamilton

ADA/ANSI Transfer Showers SECTIONAL GELCOAT

713A- NO MODIFICATIONS TO PACKAGES. FO	R BUILT TO ORDER UNIT, SELECT BASE UNIT AND ACCESSORIES.
PKG ONE-ADA/ANSI: G 3636 IBS 3P	List: \$1953
	MUDSET
	NHITE POLYESTER GELCOAT FINISH
Factory Installed Accessories (VALVE/SI	
L-BAR 33.5" X 18" X 1.5" SMOO	TH SS
S-BAR 24" x 1.5" SMOOTH SS	
SEAT 32" X 21" FRAMELESS WH	ITE HDPE FOLD UP
LOOSE SELF-LOCKING PUSH PINS	
	/ED, INSTALLED ACCESSORIES MUST INCLUDE: L-BAR AND
	ING MIXING VALVE, HAND HELD SHOWER WITH SLIDE BAR,
VACUUM BREAKER AND 60" HOSE. UNIT AND AC	CCESSORIES INSTALLED PER ADA/ANSI & PRAXIS
INSTALLATION & WARRANTY GUIDELINES.	·
BUILD TO ORDER BASE P	LUS ACCESSORIES

	WARRANT I COUDLING.	
BUILD TO	ORDIN DADI 1100 ACCIDENT	
BASE UNIT 1:		List: \$883
	THRESHOLD HEIGHT MUDSET	
	py Valve Wall L/R	
	d for Standard Accessories	
LOOSE	SELF-LOCKING PUSH PINS	
BASE UNIT O	PTIONAL ACCESSORIES	List:
FINISHES		
STANDAR	D FINISH- POLYESTER GELCOAT FINISH: WHITE, BONE, BISCUIT	\$0
GRAB BARS		
S-BAR	24" x 1.5" SMOOTH SS	\$128
S-BAR	24" x 1.25" SMOOTH WHITE	\$154
L-BAR	33.5" X 18" X 1.5" SMOOTH SS	\$198
L-BAR	33.5" X 18" X 1.25" SMOOTH WHITE	\$313
INSIDE CURTA	AIN LINE SEATS (REVISED ADA-ABA 2004)	
SEAT	32" X 21" FRAMELESS WHITE HDPE FOLD UP	\$747
SEAT	32" X 21" FRAMELESS WHITE PADDED FOLD UP	\$747
SEAT	32" X 21" FRAMELESS WOODGRAIN PHENOLIC FOLD UP	\$747
FACTORY MO	DIFICATIONS	
MOD	VALVE DRILLING - SPECIFY HOLE SIZE	\$56
MOD	.5" NO RECESS BF THRESHOLD	\$111
MOD	INSTALL STANDARD SYMMONS VALVE PACKAGE	\$633
MOD	INSTALL HANS GROHE THERMOSTATIC VALVE PACKAGE (XLT)	\$501
MOD	INSTALL POWERS VALVE PACKAGE (XLT)	\$656
MOD	INSTALL 30" SLIDE BAR / HS KIT	\$411
CURTAIN ROD)S	
ROD	CURTAIN ROD U CUP HOLDER PAIR	\$14
ROD	1" OD 20 GAUGE SS	\$71
ROD	1" OD 20 GAUGE WHITE	\$138
FIELD INSTAL	LED ACCESSORIES	
LOOSE	CURTAIN PREMIUM 42" X 72" WHITE NYLON WTD	\$118
LOOSE	CURTAIN HEAVY DUTY 42" X 72" WHITE VINYL WTD	\$96
LOOSE	TUBGUARD P3 PRO FIELD INST 36" ADA	\$74
ADDITIONAL AC	CESSORIES AND SERVICES MAY BE AVAILABLE UPON REQUEST	

G 3636 IBS 3P

PHOTOGRAPH AT LEFT
ILLUSTRATES PACKAGE ONE
(HANDED BY VALVE WALL LEFT)

Sanitary Grade Polyester Gelcoat Three Year Warranty

Primary Applications:

- Healthcare
- College Dormitory
- Hospitality
- Schools
- Assisted Living

ADA Transfer Shower Threshold Requirements:

.50" NO RECESS THRESHOLD



713A	rev. 09/25/07
G 3636 I 3P	
OD: 39.75" x 39.5" x 77.25"	
ID: 36" x 36" CENTER POINT	
WEIGHT: 150	
LOAD FACTOR: 1.06	
HANDED BY: VALVE WALL L/R	

*UNIT IS NOT AVAILABLE IN SOUTH OR MID-AMERICA MARKET. SEE COMPARABLE UNIT 712A G 3637 IBS 3P.

Special Notes: This unit complies with ANSI Z124.2, ICC/ ANSI A117.1, UPC, HUD, ASTM F462, ASTM E84, ADA, ABA, SBCCI, NAHB, UFAS.

Warranty: Gelcoat models have a 3 year limited warranty. Acrylic models have a 5 year limited warranty. Pumps, parts, and accessories 1 year limited warranty. For further details please refer to the complete warranty section.

Due to the nature of the materials, dimensions may vary +/- 1/2".

DRAWING REQUEST MUST BE MADE FOR PACKAGE 2 DRAWING AND BULIT TO ORDER UNITS.



Hamilton Bathware/Praxis Companies, LLC.

435 Industrial Road, Savannah • Tennessee 38372 • Customer Service: 800.326.5489 • Fax: 888.246.0466 • www.hamiltonbathware.com

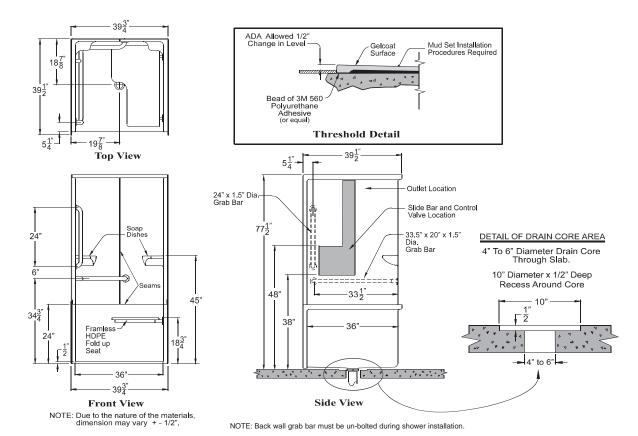
Product Availability
Hamilton Northeast
STD-STANDARD LEADTIME

Product Availability
Hamilton Mid-America
NA-NOT AVAILABLE

Product Availability
Hamilton South
NA-NOT AVAILABLE

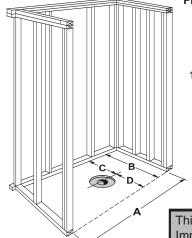
PACKAGE ONE - ADA/ANSI G 3636 IBS 3P

No modifications accepted (Packaged units only)



ADA COMPLIANCE REQUIREMENTS

For ADA compliance Installed accessories must include: L-shaped fold up seat, horizontal L-grab bar, vertical grab bar near the entry, pressure balancing mixing valve, hand held shower with slide bar, vacuum breaker and 60" hose. Unit and accessories must be installed per ADA and Praxis guidelines.



FRAMING DIMENSIONS

ĺ	Α	В	С	D
	40"	39 <u>1</u> "	18 <u>7</u> "	20 <u>5</u> "

10" Diameter x 1/2" Deep Recess Around Drain Core

STANDARD FEATURES

- High gloss gelcoat finish
- Low threshold entry
- Three piece design
- HDPE fold up seat
- Stainless steel grab bars

S STANDARD CODES

- ANSI Z124.2
- ASTM F463
- ASTM E84
- SBCCI
- NAHB
- NAHE
- UPC

ADA CODES

- ICC/ANSI A117.1
- HUD/ADA
- UFAS

(when fully equipped)

Unit configured with standard features, pressure balanced control valve and hand held shower package.

Confirm any requested loose accessories desired by circling the items on page one. Submittal drawing required for Prepackaged model. **NO MODIFICATIONS ACCEPTED.**

All built to order model configurations and submittal drawings must be ordered.

UPC/SKU NUMBERS Left Hand Valve: _____ Right Hand Valve:____

This model included in the **PRAXIS QUALITY INSTALLATION ASSURANCE PROGRAM**. Important installation procedures **MUST** be followed for the fixture to be granted a warranty.

ATTENTION PLUMBING CONTRACTOR!!! THIS ORDER WILL NOT BE PROCESSED UNLESS THIS DOCUMENT IS SIGNED, DATED AND A CONTACT PHONE NUMBER OF THE PLUMBING CONTRACTOR IS PROVIDED. FOR ORDERS OF FOUR OR MORE UNITS, PARTICIPATION IN THE PRAXIS QUALITY INSTALLATION ASSURANCE PROGRAM IS MANDATORY FOR ACTIVATION OF PRODUCT WARRANTY.

Signed: CONTRACTOR Date: Contact Phone Number: CONTRACTOR

40" Gelcoat Remodel Shower



Hamilton

MAS Transfer Showers SECTIONAL GELCOAT

713B- NO MO	DIFICATIONS TO PACKAGES. FOR BUILT TO ORDER UNIT, SELECT BASE	INIT AND ACCESSORIES
		\$1840
	CESS BF THRESHOLD MUDSET	*****
	valve Wall L/R WHITE POLYESTER GELCOAT FINISH	
	stalled Accessories (VALVE/SHOWER KIT NOT INCLUDED IN PKG	1)
L-BAR	33.5" X 18" X 1.25" PEENED SS	•
SEAT	32" X 21" FRAMELESS WHITE PADDED FOLD UP	
LOOSE	SELF-LOCKING PUSH PINS	
FOR MAS COMPLIA	ANCE INSTALLED ACCESSORIES MUST INCLUDE PEENED OR TEXTUR	ED L-BAR, PADDED L-SEAT,
	CING MIXING VALVE, HAND HELD SHOWER WITH SLIDE BAR, VACUI	
	ACCESSORIES INSTALLED PER MAS & PRAXIS INSTALLATION & WA	
	ORDER BASE PLUS ACCESSORIES	
BASE UNIT 1:	G 3636 I 3P MAS	List: \$861
SPECIFY TH	HRESHOLD HEIGHT MUDSET	
Handed by	v Valve Wall L/R	
Reinforced	for Standard Accessories	
LOOSE		
BASE UNIT OP	TIONAL ACCESSORIES	List:
FINISHES		
STANDARD	FINISH- POLYESTER GELCOAT FINISH: WHITE, BONE, BISCUIT	\$0
GRAB BARS		
L-BAR	33.5" X 18" X 1.25" PEENED SS	\$168
L-BAR	33.5" X 18" X 1.25" TEXTURED WHITE	\$318
INSIDE CURTAI	N LINE SEATS (REVISED ADA-ABA 2004)	
SEAT	32" X 21" FRAMELESS WHITE PADDED FOLD UP	\$747
FACTORY MOD		
MOD	VALVE DRILLING - SPECIFY HOLE SIZE	\$56
MOD	.5" NO RECESS BF THRESHOLD	\$111
MOD	INSTALL STANDARD SYMMONS VALVE PACKAGE	\$633
MOD	INSTALL HANS GROHE THERMOSTATIC VALVE PACKAGE (XLT)	\$501
MOD	INSTALL POWERS VALVE PACKAGE (XLT)	\$656
MOD	INSTALL 30" SLIDE BAR / HS KIT	\$411
CURTAIN RODS	S	
ROD	CURTAIN ROD U CUP HOLDER PAIR	\$14
ROD	1" OD 20 GAUGE SS	\$71
ROD	1" OD 20 GAUGE WHITE	\$138
FIELD INSTALL	ED ACCESSORIES	
LOOSE	CURTAIN PREMIUM 42" X 72" WHITE NYLON WTD	\$118
LOOSE	CURTAIN HEAVY DUTY 42" X 72" WHITE VINYL WTD	\$96
LOOSE	TUBGUARD P3 PRO FIELD INST 36" ADA	\$74

5-	>	
F		
	5	1
		4

G 3636 IBS 3P MAS

PHOTOGRAPH AT LEFT
ILLUSTRATES PACKAGE ONE
(HANDED BY VALVE WALL LEFT)

Sanitary Grade Polyester Gelcoat Three Year Warranty

Primary Applications:

- Healthcare
- College Dormitory
- Hospitality
- Schools
- Assisted Living

MAS Transfer Shower Threshold Requirements:

.50" NO RECESS THRESHOLD



713B	rev. 09/25/07
G 3636 I 3P MAS	
OD: 39.75" x 39.5" x 77.25"	
ID: 36" x 36" CENTER POINT	
WEIGHT: 150	
LOAD FACTOR: 1.06	
HANDED BY: VALVE WALL L/R	

*UNIT IS NOT AVAILABLE IN SOUTH OR MID-AMERICA MARKET. SEE COMPARABLE UNIT 712B G 3637 IBS 3P MAS.

Special Notes: This unit complies with MAS, ANSI Z124.2, NAHB, UPC, ASTM F462, ASTM E84.

ADDITIONAL ACCESSORIES AND SERVICES MAY BE AVAILABLE UPON REQUEST

Warranty: Gelcoat models have a 3 year limited warranty. Acrylic models have a 5 year limited warranty. Pumps, parts, and accessories 1 year limited warranty. For further details please refer to the complete warranty section.

Due to the nature of the materials, dimensions may vary +/- 1/2".

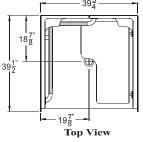
DRAWING REQUEST MUST BE MADE FOR PACKAGE 2 DRAWING AND BULIT TO ORDER UNITS.

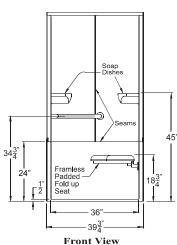


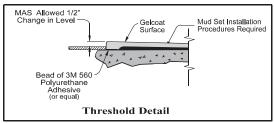
Hamilton Bathware/Praxis Companies, LLC.

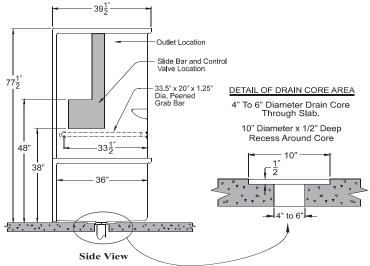
PACKAGE ONE - MAS G 3636 IBS 3P MAS

No modifications accepted (Packaged units only)









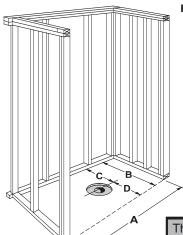
NOTE: Back wall grab bar must be un-bolted during shower installation.

MAS COMPLIANCE REQUIREMENTS

NOTE: Due to the nature of the materials, dimension may vary + - 1/2".

For MAS compliance Installed accessories must include: peened L-grab bar, padded L-shaped fold up seat, pressure balancing mixing valve, hand held shower with 30" slide bar, vacuum breaker and 60" hose.

Unit and accessories must be installed per MAS and Praxis guidelines.



FRAMING DIMENSIONS

Α	В	С	D
40"	39 <u>1</u> "	18 <u>7</u> "	20 <u>5</u> "

10" Diameter x 1/2" Deep Recess Around Drain Core

STANDARD FEATURES

- · High gloss gelcoat finish
- Low threshold entry
- Three piece design
- White padded fold up seat
- Stainless steel grab bar

STANDARD CODES

- ANSI Z124.2
- ASTM F463
- ASTM E84
- SBCCI
- NAHBUPC

ARCHITECTURAL ACCESS BOARD

MASSACHUSETTS

MAS

(when fully equipped)
Unit configured with standard
features, pressure balanced
control valve and hand held
shower package.

Confirm any requested loose accessories desired by circling the items on page one. Submittal drawing required for Prepackaged model. **NO MODIFICATIONS ACCEPTED.**

All built to order model configurations and submittal drawings must be ordered.

UPC/SKU NUMBERS Left Hand Valve: Right Hand Valve:

This model included in the **PRAXIS QUALITY INSTALLATION ASSURANCE PROGRAM**. Important installation procedures **MUST** be followed for the fixture to be granted a warranty.

ATTENTION PLUMBING CONTRACTOR!!! THIS ORDER WILL NOT BE PROCESSED UNLESS THIS DOCUMENT IS SIGNED, DATED AND A CONTACT PHONE NUMBER OF THE PLUMBING CONTRACTOR IS PROVIDED. FOR ORDERS OF FOUR OR MORE UNITS, PARTICIPATION IN THE PRAXIS QUALITY INSTALLATION ASSURANCE PROGRAM IS MANDATORY FOR ACTIVATION OF PRODUCT WARRANTY.

Signed: CONTRACTOR Date: Contact Phone Number: CONTRACTOR

Praxis Quality Installation Assurance Program Information: Phone: (800)-759-7744 ext: 29.

Customer Service: (800)-443-7269 Fax: (731)-925-0379

60" Gelcoat Shower



Hamilton

Accessible Showers ONE-PIECE GELCOAT

714- NO MOD	IFICATIONS TO PACKAGES. FOR BUILT TO ORDER UNIT, SELECT BASE UNIT A	AND ACCESSORIES.
	ESSIBLE: G 3760 IBS	List: \$2722
1.75" THR		
	Y SEAT L/R WHITE POLYESTER GELCOAT FINISH	
Factory In	stalled Accessories (VALVE/SHOWER KIT NOT INCLUDED IN PKG1)	
S-BAR	24" x 1.5" SMOOTH SS	
S-BAR	24" x 1.5" SMOOTH SS	
S-BAR	30" x 1.5" SM00TH SS	
SEAT	28.5" X 21" FRAMELESS WHITE HDPE RAD	
	ORDER BASE PLUS ACCESSORIES	
BASE UNIT 1:	G 3760 I	List: \$2428
	HRESHOLD HEIGHT MUDSET	
	Y CENTER DRAIN OR SEAT SIDE	
	for Standard Accessories	
BASE UNIT OP	TIONAL ACCESSORIES	List:
FINISHES		
	FINISH- POLYESTER GELCOAT FINISH: WHITE, BONE, BISCUIT	\$0
GRAB BARS		
S-BAR	24" x 1.5" SMOOTH SS	\$117
S-BAR	24" x 1.25" SMOOTH WHITE	\$154
S-BAR	24" x 1.25" PEENED SS	\$136
S-BAR	30" x 1.5" SM00TH SS	\$121
S-BAR	30" x 1.25" SMOOTH WHITE	\$158
S-BAR	30" x 1.25" PEENED SS	\$129
STANDARD SE	ATS	
SEAT	28.5" X 21" FRAMELESS WHITE HDPE	\$723
SEAT	28.5" X 21" FRAMELESS WHITE PADDED	\$723
SEAT	28.5" X 21" FRAMELESS WOODGRAIN PHENOLIC	\$723
FACTORY MOD	DIFICATIONS	
MOD	.75" BF THRESHOLD	\$111
MOD	1.75" THRESHOLD	\$111
MOD	VALVE DRILLING - SPECIFY HOLE SIZE	\$56
MOD	ARMORSHIELD P3 PROTECTION	\$149
MOD	INSTALL 30" SLIDE BAR / HS KIT	\$411
MOD	INSTALL STANDARD SYMMONS VALVE PACKAGE	\$633
MOD	INSTALL HANS GROHE VALVE PACKAGE (XLT)	\$501
MOD	INSTALL POWERS VALVE PACKAGE (XLT)	\$656
CURTAIN ROD	S	
ROD	CURTAIN ROD U CUP HOLDER PAIR	\$14
ROD	1" OD 20 GAUGE SS	\$71
ROD	1" OD 20 GAUGE WHITE	\$138
FIELD INSTALL	ED ACCESSORIES	
LOOSE	CURTAIN PREMIUM 66" X 72" WHITE NYLON WTD	\$180
LOOSE	CURTAIN HEAVY DUTY 66" X 72" WHITE VINYL WTD	\$119



G 3760 IBS

PHOTOGRAPH AT LEFT
ILLUSTRATES PACKAGE ONE
(HANDED BY CENTER DRAIN)

Sanitary Grade Polyester Gelcoat Three Year Warranty

Primary Applications:

- Healthcare
- Hospitality
- Assisted Living

714
G 3760 I
OD: 60" x 37.75" x 78.25"
WEIGHT: 170
LOAD FACTOR: 1.26
HANDED BY: CENTER DRAIN OR SEAT SIDE

Special Notes: This unit complies with ANSI Z124.2, UPC, HUD, ASTM F462, ASTM E84, ABA, SBCCI, NAHB, UFAS.

Warranty: Gelcoat models have a 3 year limited warranty. Acrylic models have a 5 year limited warranty. Pumps, parts, and accessories 1 year limited warranty. For further details please refer to the complete warranty section.

Due to the nature of the materials, dimensions may vary +/- 1/2".

ADDITIONAL ACCESSORIES AND SERVICES MAY BE AVAILABLE UPON REQUEST

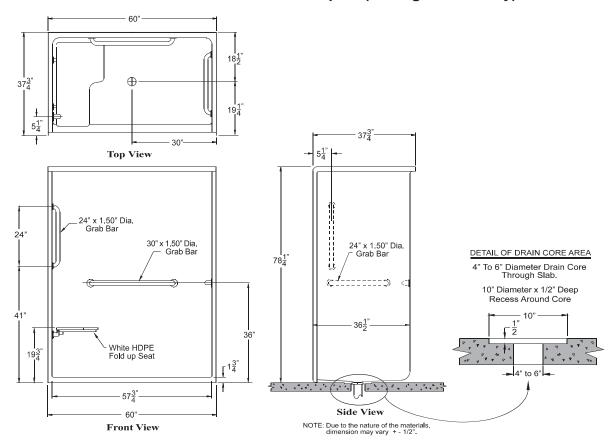
DRAWING REQUEST MUST BE MADE FOR PACKAGE 2 DRAWING AND BULIT TO ORDER UNITS.



Hamilton Bathware/Praxis Companies, LLC.

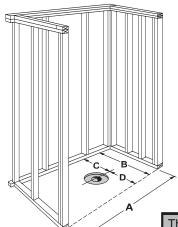
PACKAGE ONE - ACCESSIBLE MODEL G 3760 IBS

No modifications accepted (Packaged units only)



INSTALLATION REQUIREMENTS

Unit is designed to accommodate special needs of accessibility for commercial or residential. Unit requires mud set installation procedures. Unit must be installed per warranty and Praxis guidlines.



FRAMING DIMENSIONS

Α	В	С	D
60 <u>1</u> "	37 <u>3</u> "	18 <u>1</u> "	19 <u>1</u> "

10" Diameter x 1/2" Deep Recess Around Drain Core

STANDARD FEATURES

- High gloss gelcoat finish
- Low threshold entry
- White fold up seat
- Stainless steel grab bars

STANDARD CODES

- ANSI Z124.2
- ASTM F463
- ASTM E84
- SBCCINAHB
- UPC
- ^

PRIMARY APPLICATIONS

- Public Buildings
- Healthcare
- College Dormitory
- Hospitality
- Schools

Confirm any requested loose accessories desired by circling the items on page one. Submittal drawing required for Prepackaged model. **NO MODIFICATIONS ACCEPTED.**

All built to order model configurations and submittal drawings must be ordered.

UPC/SKU NUMBERS Left Hand Valve: _____ Right Hand Valve: ____

This model included in the **PRAXIS QUALITY INSTALLATION ASSURANCE PROGRAM**. Important installation procedures **MUST** be followed for the fixture to be granted a warranty.

ATTENTION PLUMBING CONTRACTOR!!! THIS ORDER WILL NOT BE PROCESSED UNLESS THIS DOCUMENT IS SIGNED, DATED AND A CONTACT PHONE NUMBER OF THE PLUMBING CONTRACTOR IS PROVIDED. FOR ORDERS OF FOUR OR MORE UNITS, PARTICIPATION IN THE PRAXIS QUALITY INSTALLATION ASSURANCE PROGRAM IS MANDATORY FOR ACTIVATION OF PRODUCT WARRANTY.

Signed: CONTRACTOR Date: Contact Phone Number: CONTRACTOR

Praxis Quality Installation Assurance Program Information: Phone: (800)-759-7744 ext: 29. Customer Service: (800)-443-7269 Fax: (731)-925-0379

60" Gelcoat Shower



Hamilton

Accessible Showers ONE-PIECE GELCOAT

	ONE-PIECE GELCOAL OFFICATIONS TO PACKAGES. FOR BUILT TO ORDER UNIT, SELECT BASE UNIT,	VND VCCECCUDIEC
	ESSIBLE: G 6096 SH 1S	List: \$969
4" THRESI		LI31. 9707
	y SEAT L/R	
	stalled Accessories (VALVE/SHOWER KIT NOT INCLUDED IN PKG1)	
S-BAR	24" X 1.5" SMOOTH SS	
SEAT	MOLDED 21" H	
BUILD TO	ORDER BASE PLUS ACCESSORIES	
BASE UNIT 1:	G 6096 SH 1S	List: \$852
SPECIFY T	HRESHOLD HEIGHT	
	y SEAT L/R	
Reinforce	for Standard Accessories	
BASE UNIT OP	TIONAL ACCESSORIES	List:
FINISHES		
) FINISH- POLYESTER GELCOAT FINISH: WHITE, BONE, BISCUIT	\$0
GRAB BARS		
S-BAR	24" X 1.5" SMOOTH SS	\$117
S-BAR	24" X 1.25" SMOOTH WHITE	\$154
S-BAR	24" X 1.25" PEENED SS	\$136
FACTORY MOI		
MOD	VALVE DRILLING - SPECIFY HOLE SIZE	\$56
MOD	4" THRESHOLD	\$111
MOD	ARMORSHIELD P3 PROTECTION	\$149
MOD	INSTALL 30" SLIDE BAR / HS KIT	\$411
MOD	INSTALL STANDARD SYMMONS VALVE PACKAGE	\$633
MOD	INSTALL HANS GROHE VALVE PACKAGE (XLT)	\$501
MOD	INSTALL POWERS VALVE PACKAGE (XLT)	\$656
MOD	TUBGUARD P3 PROTECTION 60" X 36" SH	\$86
CURTAIN ROD	-	614
ROD	CURTAIN ROD U CUP HOLDER PAIR	\$14
ROD	1" OD 20 GAUGE SS	\$71
ROD	1" OD 20 GAUGE WHITE	\$138
	ED ACCESSORIES CURTAIN PREMIUM 66" X 72" WHITE NYLON WTD	¢100
LOOSE LOOSE		\$180 \$119
LOOSE	TUBGUARD P3 PROTECTION 60" X 36" SH	\$119 \$74
	ESSORIES AND SERVICES MAY BE AVAILABLE UPON REQUEST	\$/4

NOT ALLOW FOR FULL ENCLOSURE OF THE BOLTS THAT ARE USED TO SECURE THE BARS MORE THAN 3/4" ON EITHER SIDE. THIS SHOULD NOT CREATE ANY TYPE OF INSTALLATION WOULD NOT ALLOW FOR ANY VARIATIONS. IN A STANDARD STUD / OPENING INSTALLATION THE EXTENSION OF THE HARDWARE SHOULD NOT CAUSE ANY TYPE OF PROBLEM.

G 6096 SH 1S

PHOTOGRAPH AT LEFT ILLUSTRATES PACKAGE ONE (HANDED BY SEAT LEFT)

Sanitary Grade **Polyester Gelcoat Three Year Warranty**

Primary Applications:

- Healthcare
- College Dormitory
- Multi-Family
- Assisted Living

THIS UNIT FEATURES THE OUTSIDE DIMENSIONS OF 60" OF OVERALL WIDTH. THIS DOES AND SEAT IN PLACE. THE BOLT AND NUT COMBINATION SHOULD NOT PROTRUDE ANY PROBLEMS EXCEPT FOR A DRY WALL ENCLOSED FIRE WALL INSTALLATION AREA THAT

	715
	G 6096 SH 1S
	OD: 60" X 35" X 73"
	WEIGHT: 180
	LOAD FACTOR: 1.26
	HANDED BY: SEAT L/R
_	

Special Notes: This unit complies with ANSI Z124.2, ASTM F462, ASTM E84, UPC, SBCCI, NAHB.

Warranty: Gelcoat models have a 3 year limited warranty. Acrylic models have a 5 year limited warranty. Pumps, parts, and accessories 1 year limited warranty. For further details please refer to the complete warranty section.

Due to the nature of the materials, dimensions may vary +/- 1/2".

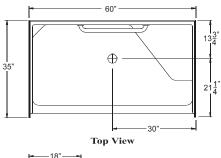
DRAWING REQUEST MUST BE MADE FOR PACKAGE 2 DRAWING AND BULIT TO ORDER UNITS.

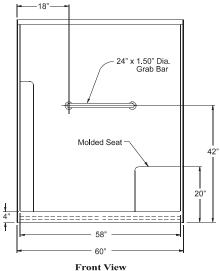


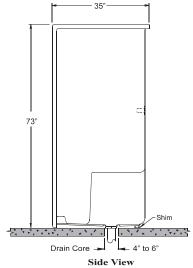
Hamilton Bathware/Praxis Companies, LLC.

PACKAGE ONE - ACCESSIBLE MODEL G 6096 SH 1S

No modifications accepted (Packaged units only)



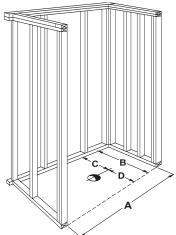




NOTE: Due to the nature of the materials dimension may vary + - 1/2".

INSTALLATION REQUIREMENTS

Unit is designed to accomodate special needs of accessibillity for commercial or residential. Unit must be installed per warranty and Praxis guidlines.



FRAMING DIMENSIONS

Α	В	С	D
60 <u>1</u> "	35"	$13\frac{3}{4}$	21 <u>1</u> "

STANDARD FEATURES

- · High gloss gelcoat finish
- One piece design
- · Molded corner shelf
- Molded seat
- · Stainless steel grab bars

STANDARD CODES

- ANSI Z124.2
- ASTM F463
- ASTM E84
- SBCCI
- NAHB
- UPC

PRIMARY APPLICATIONS

- Public Buildings
- Healthcare
- College Dormitory
- Hospitality
- Schools

Confirm any requested loose accessories desired by circling the items on page one. Submittal drawing required for Prepackaged model. NO MODIFICATIONS ACCEPTED.

All built to order model configurations and submittal drawings must be ordered.

UPC/SKU NUMBERS Left Hand Valve: __ Right Hand Valve:

PLUMBING CONTRACTOR!!! THIS ORDER WILL NOT BE PROCESSED UNLESS THIS DOCUMENT IS SIGNED, DATED AND A CONTACT PHONE NUMBER OF THE PLUMBING CONTRACTOR IS PROVIDED.

CONTRACTOR Signed: Date: **Contact Phone Number:** CONTRACTOR

Customer Service: (800)-443-7269 Fax: (731)-925-0379

48" Gelcoat Shower



Hamilton

Accessible Showers OPEN TOP GELCOAT

	Snowers OPEN TOP GE		
	FICATIONS TO PACKAGES. FOR BUILT TO OF	RDER UNIT, SELECT BASE UNIT A	
	SSIBLE: G 4897 IB		List: \$1232
	QUIRED- 2" BF THRESHOLD	MUDSET	
	CENTER DRAIN	WHITE POLYESTER GE	LCOAT
	talled Accessories (VALVE/SHOWER KI	T NOT INCLUDED IN PKG1)	
S-BAR	20" X 1.5" SMOOTH SS		
S-BAR	20" X 1.5" SMOOTH SS		
S-BAR	30" X 1.5" SMOOTH SS		
	ESSIBLE: G 4897 IBS		List: \$1892
	QUIRED- 2" BF THRESHOLD	MUDSET	
	VALVE WALL L/R	WHITE POLYESTER GEI	LCOAT
Factory Ins	talled Accessories (VALVE/SHOWER KI	T NOT INCLUDED IN PKG2)	
S-BAR	20" X 1.5" SMOOTH SS		
S-BAR	20" X 1.5" SMOOTH SS		
SEAT	28.5" X 21" WHITE HDPE FOLD UP		
BUILD TO	ORDER BASE PLUS A	CCESSORIES	
BASE UNIT 1:	G 4897 I		List: \$891
SPECIFY TH	RESHOLD HEIGHT	MUDSET	•
	CENTER DRAIN OR VALVE WALL L/R		
	for Standard Accessories		
	TIONAL ACCESSORIES		List:
FINISHES	IIIIAL ACCESSORIES		LIJI.
	FINISH- POLYESTER GELCOAT FINISH:	WHITE RONE RISCUIT	\$0
GRAB BARS	TIMISH TOLILITER OLLCORI TIMISH.	WIIIIE, DONE, DISCOII	ŢŪ.
S-BAR	20" X 1.5" SMOOTH SS		\$110
S-BAR	20" X 1.25" SMOOTH WHITE		\$151
S-BAR	20" X 1.25" PEENED SS		\$113
S-BAR	30" X 1.5" SMOOTH SS		\$113
S-BAR	30" X 1.25" SMOOTH WHITE		\$158
S-BAR	30" X 1.25" PEENED SS		\$129
STANDARD SEA			\$127
SEAT	28.5" X 21" FRAMELESS WHITE HDP)E	\$723
SEAT	28.5" X 21" FRAMELESS WHITE PAD		\$723 \$723
SEAT	28.5" X 21" FRAMELESS WOODGRA		\$723 \$723
FACTORY MOD		IN PHENULIC	\$7.23
	VALVE DRILLING - SPECIFY HOLE SIZI	<u> </u>	ĊE/
MOD		<u> </u>	\$56
MOD	1.75" THRESHOLD	n	\$111
MOD	RECESS REQUIRED- 2" BF THRESHOL		\$0
MOD	INSTALL STANDARD SYMMONS VALVE		\$633
MOD	INSTALL HANS GROHE VALVE PACKAGE		\$501
MOD	INSTALL POWERS VALVE PACKAGE(XI	.l)	\$656
MOD	INSTALL 30" SLIDE BAR / HS KIT		\$411
MOD	ARMORSHIELD P3 PROTECTION		\$149
MOD	TUBGUARD P3 PROTECTION 48" BF		\$
CURTAIN RODS			Ċ1.4
ROD	CURTAIN ROD U CUP HOLDER PAIR		\$14
ROD	1" OD 20 GAUGE SS		\$71
ROD	1" OD 20 GAUGE WHITE		\$138
	D ACCESSORIES	F 117/1 O.H. 11/TD	A
LOOSE	CURTAIN PREMIUM 54" X 72" WHIT		\$180
LOOSE	CURTAIN HEAVY DUTY 54" X 72" WI		\$111
LOOSE	TUBGUARD P3 PRO FIELD INST 48"		\$74
	SSORIES AND SERVICES MAY BE AVAIL		



G 4897 IB

PHOTOGRAPH AT LEFT
ILLUSTRATES PACKAGE ONE
(HANDED BY CENTER DRAIN)

Sanitary Grade Polyester Gelcoat Three Year Warranty

Primary Applications:

- Healthcare
- Assisted Living

716
G 4897 I
OD: 47.875" x 37" x 77.75"
WEIGHT: 170
LOAD FACTOR: 1.06

HANDED BY: CENTER DRAIN OR VALVE WALL L/R

Special Notes: This unit complies with ANSI Z124.2, ASTM F462, ASTM E84, UPC, SBCCI, NAHB.

Warranty: Gelcoat models have a 3 year limited warranty. Acrylic models have a 5 year limited warranty. Pumps, parts, and accessories 1 year limited warranty. For further details please refer to the complete warranty section.

Due to the nature of the materials, dimensions may vary +/- 1/2".

DRAWING REQUEST MUST BE MADE FOR PACKAGE 2 DRAWING AND BULIT TO ORDER UNITS.

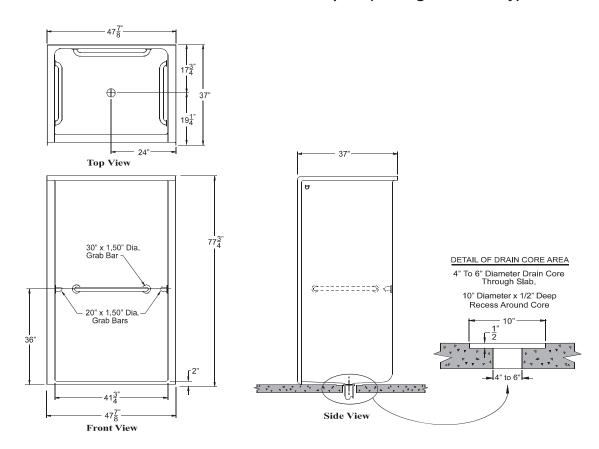


*UNIT IS NOT AVAILABLE IN THE NORTHERN MARKET OR MID-AMERICA MARKET. SEE COMPARABLE UNIT G 4836 IBS.

Hamilton Bathware/Praxis Companies, LLC.

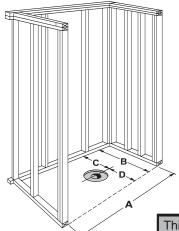
PACKAGE ONE - ACCESSIBLE MODEL G 4897 IB

No modifications accepted (Packaged units only)



INSTALLATION REQUIREMENTS

Unit is designed to accomodate special needs of accessibillity for commercial or residential. Unit requires mud set installation procedures. Unit must be installed per warranty and Praxis guidlines.



FRAMING DIMENSIONS

Α	В	С	D
48"	37"	$17\frac{3}{4}$	19 <u>1</u> "

10" Diameter x 1/2" Deep Recess Around Drain Core

STANDARD FEATURES

- High gloss gelcoat finish
- Low threshold entry
- Stainless steel grab bars

STANDARD CODES

- ANSI Z124.2
- ASTM F463
- ASTM E84
- SBCCINAHB
- NAHE
- UPC

PRIMARY APPLICATIONS

- Public Buildings
- Healthcare
- College Dormitory
- Hospitality
- Schools

Confirm any requested loose accessories desired by circling the items on page one. Submittal drawing required for Prepackaged model. **NO MODIFICATIONS ACCEPTED.**

All built to order model configurations and submittal drawings must be ordered.

UPC/SKU NUMBERS Left Hand Valve: _____ Right Hand Valve: ____

This model included in the **PRAXIS QUALITY INSTALLATION ASSURANCE PROGRAM.**Important installation procedures **MUST** be followed for the fixture to be granted a warranty.

ATTENTION PLUMBING CONTRACTOR!!! THIS ORDER WILL NOT BE PROCESSED UNLESS THIS DOCUMENT IS SIGNED, DATED AND A CONTACT PHONE NUMBER OF THE PLUMBING CONTRACTOR IS PROVIDED. FOR ORDERS OF FOUR OR MORE UNITS, PARTICIPATION IN THE PRAXIS QUALITY INSTALLATION ASSURANCE PROGRAM IS MANDATORY FOR ACTIVATION OF PRODUCT WARRANTY.

Signed: CONTRACTOR Date: Contact Phone Number: CONTRACTOR

Praxis Quality Installation Assurance Program Information: Phone: (800)-759-7744 ext: 29. Customer Service: (800)-443-7269 Fax: (731)-925-0379

48" Gelcoat Shower



Hamilton

Accessible Showers ONE-PIECE GELCOAT

717- NO MODI	FICATIONS TO PACKAGES. FOR BUILT TO ORDE	ER UNIT, SELECT BASE UNIT	AND ACCESSORIES.
PKG ONE-ACCE	SSIBLE: G 4836 IB		List: \$1693
1.75" BF TI	HRESHOLD	MUDSET	
Handed by	CENTER DRAIN OR VALVE WALL L/R	WHITE POLYESTER GI	ELCOAT FINISH
Factory Ins	talled Accessories (VALVE/SHOWER KIT)		
S-BAR			
S-BAR	20" X 1.5" SMOOTH SS		
S-BAR	30" X 1.5" SMOOTH SS		
PKG TWO-ACC	ESSIBLE: G 4836 IBS		List: \$2411
1.75" BF T		MUDSET	•
Handed by	VALVE WALL L/R	WHITE POLYESTER GI	ELCOAT
	talled Accessories (VALVE/SHOWER KIT N	NOT INCLUDED IN PKG2)	
S-BAR	20" X 1.5" SMOOTH SS	•	
S-BAR	20" X 1.5" SMOOTH SS		
SEAT	28.5" X 21" FRAMELESS WHITE HDPE		
BUILD TO	ORDER BASE PLUS AC	CESSORIES	
BASE UNIT 1:	G 4836 I		List: \$1456
SPECIFY TH	RESHOLD HEIGHT	MUDSET	
Handed by	CENTER DRAIN OR VALVE WALL L/R		
	for Standard Accessories		
BASE UNIT OP	TIONAL ACCESSORIES		List:
FINISHES			
STANDARD	FINISH- POLYESTER GELCOAT FINISH: WI	HITE, BONE, BISCUIT	\$0
GRAB BARS			
S-BAR	20" X 1.5" SMOOTH SS		\$110
S-BAR	20" X 1.25" SMOOTH WHITE		\$151
S-BAR	20" X 1.25" PEENED SS		\$113
S-BAR	30" X 1.5" SMOOTH SS		\$121
S-BAR	30" X 1.25" SMOOTH WHITE		\$158
S-BAR	30" X 1.25" PEENED SS		\$129
STANDARD SEA			J127
SEAT	28.5" X 21" FRAMELESS WHITE HDPE		\$723
SEAT	28.5" X 21" FRAMELESS WHITE PADDE	:n	\$723
SEAT	28.5" X 21" FRAMELESS WOODGRAIN		\$723
FACTORY MOD		FIIENULIC	\$1.23
MOD	VALVE DRILLING - SPECIFY HOLE SIZE		\$56
MOD	1.75" THRESHOLD		\$111
MOD	INSTALL STANDARD SYMMONS VALVE P	VCNVCE	\$633
MOD	INSTALL HANS GROHE VALVE PACKAGE		\$501
MOD	INSTALL POWERS VALVE PACKAGE (XLT) INSTALL 30" SLIDE BAR / HS KIT		\$656
MOD	•		\$411
MOD	ARMORSHIELD P3 PROTECTION		\$149
MOD	TUBGUARD P3 PROTECTION 48" BF		\$56
CURTAIN RODS			Ć14
ROD	CURTAIN ROD U CUP HOLDER PAIR		\$14
ROD	1" OD 20 GAUGE SS		\$71
ROD	1" OD 20 GAUGE WHITE		\$138
	D ACCESSORIES		*
LOOSE	CURTAIN PREMIUM 54" X 72" WHITE N		\$180
LOOSE	CURTAIN HEAVY DUTY 54" X 72" WHIT		\$111
LOOSE	TUBGUARD P3 PRO FIELD INST 48" BF		\$74
ADDITIONAL ACCE	SSORIES AND SERVICES MAY BE AVAILAB	LE UPON REQUEST	



G 4836 IB

PHOTOGRAPH AT LEFT
ILLUSTRATES PACKAGE ONE
(HANDED BY CENTER DRAIN OR
VALVE WALL)

Sanitary Grade Polyester Gelcoat Three Year Warranty

Primary Applications:

- Healthcare
- Assisted Living

717
G 4836 I
OD: 48" x 37.25" x 78"
WEIGHT: 170
LOAD FACTOR: 1.06
HANDED BY: CENTER DRAIN OR VALVE WALL

Special Notes: This unit complies with ANSI Z124.2, ASTM F462, ASTM E84, UPC, SBCCI, NAHB.

Warranty: Gelcoat models have a 3 year limited warranty. Acrylic models have a 5 year limited warranty. Pumps, parts, and accessories 1 year limited warranty. For further details please refer to the complete warranty section.

Due to the nature of the materials, dimensions may vary +/- 1/2".

DRAWING REQUEST MUST BE MADE FOR PACKAGE 2 DRAWING AND BULIT TO ORDER UNITS.



*UNIT IS NOT AVAILABLE IN THE SOUTHERN MARKET. SEE COMPARABLE UNIT G 4897 IB.

Hamilton Bathware/Praxis Companies, LLC.

435 Industrial Road, Savannah • Tennessee 38372 • Customer Service: 800.326.5489 • Fax: 888.246.0466 • www.hamiltonbathware.com

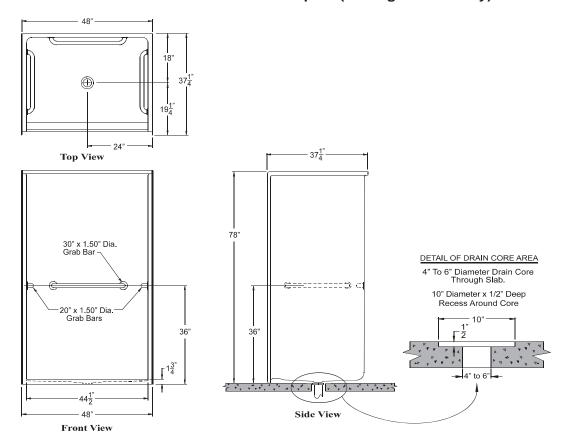
Product Availability
Hamilton Northeast
STD-STANDARD LEADTIME

Product Availability
Hamilton Mid-America
STD-STANDARD LEADTIME

Product Availability
Hamilton South
NA-NOT AVAILABLE

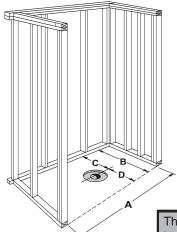
PACKAGE ONE - ACCESSIBLE MODEL G 4836 IB

No modifications accepted (Packaged units only)



INSTALLATION REQUIREMENTS

Unit is designed to accomodate special needs of accessibillity for commercial or residential. Unit requires mud set installation procedures. Unit must be installed per warranty and Praxis guidlines.



FRAMING DIMENSIONS

Α	В	C	D
48 <u>1</u> "	37 <u>1</u> "	18"	19 <u>1</u> "

10" Diameter x 1/2" Deep Recess Around Drain Core

STANDARD FEATURES

- High gloss gelcoat finish
- Low threshold entry
- Stainless steel grab bars

STANDARD CODES

- ANSI Z124.2
- ASTM F463
- ASTM E84
- SBCCI
- NAHB
- UPC

PRIMARY APPLICATIONS

- Public Buildings
- Healthcare
- College Dormitory
- Hospitality
- Schools

Confirm any requested loose accessories desired by circling the items on page one. Submittal drawing required for Prepackaged model. **NO MODIFICATIONS ACCEPTED.**

All built to order model configurations and submittal drawings must be ordered.

UPC/SKU NUMBERS Left Hand Valve: _____ Right Hand Valve: ____

This model included in the **PRAXIS QUALITY INSTALLATION ASSURANCE PROGRAM**. Important installation procedures **MUST** be followed for the fixture to be granted a warranty.

ATTENTION PLUMBING CONTRACTOR!!! THIS ORDER WILL NOT BE PROCESSED UNLESS THIS DOCUMENT IS SIGNED, DATED AND A CONTACT PHONE NUMBER OF THE PLUMBING CONTRACTOR IS PROVIDED. FOR ORDERS OF FOUR OR MORE UNITS, PARTICIPATION IN THE PRAXIS QUALITY INSTALLATION ASSURANCE PROGRAM IS MANDATORY FOR ACTIVATION OF PRODUCT WARRANTY.

Signed: CONTRACTOR Date: Contact Phone Number: CONTRACTOR

Praxis Quality Installation Assurance Program Information: Phone: (800)-759-7744 ext: 29.

Customer Service: (800)-443-7269 Fax: (731)-925-0379

48" Gelcoat Shower



Accessible Showers ONE-PIECE GELCOAT

718- NO MOD	DIFICATIONS TO PACKAGES. FOR BUILT TO ORDER UNIT, SELECT BASE UNIT A	AND ACCESSORIES.
	ESSIBLE: G 4837 SH 1S	List: \$1057
4" THRES		
Handed b	y SEAT L/R WHITE POLYESTER GELCOAT FINISH	
	installed Accessories (VALVE/SHOWER KIT NOT INCLUDED IN PKG1)	
S-BAR	16" X 1.5" SMOOTH SS	
S-BAR	20" X 1.5" SMOOTH SS	
SEAT	MOLDED 18" H	
BUILD TO	ORDER BASE PLUS ACCESSORIES	
BASE UNIT 1:	G 4837 SH 1S	List: \$835
SPECIFY T	HRESHOLD HEIGHT SHIM	•
Handed b	y SEAT L/R	
Reinforce	d for Standard Accessories	
BASE UNIT OF	PTIONAL ACCESSORIES	List:
FINISHES		
STANDARI	D FINISH- POLYESTER GELCOAT FINISH: WHITE, BONE, BISCUIT	\$0
GRAB BARS		
S-BAR	16" X 1.5" SMOOTH SS	\$112
S-BAR	16" X 1.25" SMOOTH WHITE	\$173
S-BAR	16" X 1.25" PEENED SS	\$111
S-BAR	20" X 1.5" SMOOTH SS	\$110
S-BAR	20" X 1.25" SMOOTH WHITE	\$151
S-BAR	20" X 1.25" PEENED SS	\$113
FACTORY MO	DIFICATIONS	
MOD	VALVE DRILLING - SPECIFY HOLE SIZE	\$56
MOD	3.25" THRESHOLD	\$111
MOD	4" THRESHOLD	\$111
MOD	ARMORSHIELD P3 PROTECTION	\$149
MOD	INSTALL 30" SLIDE BAR / HS KIT	\$411
MOD	INSTALL STANDARD SYMMONS VALVE PACKAGE	\$633
MOD	INSTALL HANS GROHE VALVE PACKAGE (XLT)	\$501
MOD	INSTALL POWERS VALVE PACKAGE (XLT)	\$656
CURTAIN ROD	S	
ROD	CURTAIN ROD U CUP HOLDER PAIR	\$14
ROD	1" OD 20 GAUGE SS	\$71
ROD	1" OD 20 GAUGE WHITE	\$138
FIELD INSTALL	ED ACCESSORIES	
LOOSE	CURTAIN PREMIUM 54" X 72" WHITE NYLON WTD	\$180
LOOSE	CURTAIN HEAVY DUTY 54" X 72" WHITE VINYL WTD	\$111
ADDITIONAL ACC	CESSORIES AND SERVICES MAY BE AVAILABLE UPON REQUEST	



G 4837 SH 1S

PHOTOGRAPH AT LEFT
ILLUSTRATES PACKAGE ONE
(HANDED BY SEAT LEFT)

Sanitary Grade Polyester Gelcoat Three Year Warranty

Primary Applications:

- Healthcare
- College Dormitory
- Hospitality
- Multi-Family
- Assisted Living

718	
G 4837 SH 1S	
OD: 48" x 37" x 78"	
WEIGHT: 155	
LOAD FACTOR: 1.06	
HANDED BY: SEAT L/R	

Special Notes: This unit complies with ANSI Z124.2, ASTM F462, ASTM E84, UPC, SBCCI, NAHB.

Warranty: Gelcoat models have a 3 year limited warranty. Acrylic models have a 5 year limited warranty. Pumps, parts, and accessories 1 year limited warranty. For further details please refer to the complete warranty section.

Due to the nature of the materials, dimensions may vary +/- 1/2".

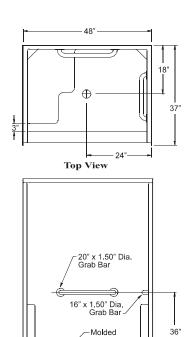
DRAWING REQUEST MUST BE MADE FOR PACKAGE 2 DRAWING AND BULIT TO ORDER UNITS.

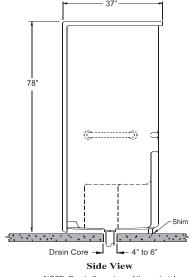


Hamilton Bathware/Praxis Companies, LLC.

PACKAGE ONE - ACCESSIBLE MODEL G 4837 SH 1S

No modifications accepted (Packaged units only)





NOTE: Due to the nature of the materials, dimension may vary + - 1/2".

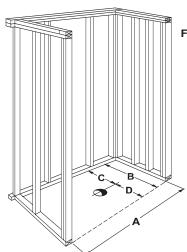
INSTALLATION REQUIREMENTS

48'

Front View

18

Unit is designed to accomodate special needs of accessibillity for commercial or residential. Unit must be installed per warranty and Praxis quidlines.



FRAMING DIMENSIONS

Α	В	С	D
48 <u>1</u> "	37"	18"	19"

STANDARD FEATURES

- · High gloss gelcoat finish
- One piece design
- Molded soap dishes
- Molded seat, right or left
- Stainless steel grab bars

STANDARD CODES

- ANSI Z124.2
- ASTM F463
- ASTM E84
- SBCCI
- NAHB
- UPC

PRIMARY APPLICATIONS

- Public Buildings
- Healthcare
- College Dormitory
- Hospitality
- Schools

Confirm any requested loose accessories desired by circling the items on page one. Submittal drawing required for Prepackaged model. NO MODIFICATIONS ACCEPTED.

All built to order model configurations and submittal drawings must be ordered.

UPC/SKU NUMBERS Left Hand Valve: ___ _____ Right Hand Valve:

PLUMBING CONTRACTOR!!! THIS ORDER WILL NOT BE PROCESSED UNLESS THIS DOCUMENT IS SIGNED, DATED AND A CONTACT PHONE NUMBER OF THE PLUMBING CONTRACTOR IS PROVIDED.

CONTRACTOR Signed: Date: Contact Phone Number: CONTRACTOR

Customer Service: (800)-443-7269 Fax: (731)-925-0379

48" Acrylic Shower



Hamilton

Accessible Showers DOME TOP ACRYLIC

710 10 11001	FIGURE TO DACKAGE FOR RUILT TO ORDER HALL CELECT RACE HALL AN	D ACCECCODIEC
	FICATIONS TO PACKAGES. FOR BUILT TO ORDER UNIT, SELECT BASE UNIT AN	
	ESSIBLE: H 4836 IBS	List: \$1986
2" THRESH		
Handed by	Valve Wall L/R WHITE PREMIUM CAST ACRYLIC	
	talled Accessories (VALVE/SHOWER KIT NOT INCLUDED IN PKG1)	
S-BAR	24" X 1.5" SMOOTH SS	
L-BAR	25" X 20" X 1.5" SMOOTH SS RADIUS	
SEAT	ACRYLIC MOLDED SEAT L/R	
ROD	1" OD 20 GAUGE SS GROMMET STYLE	
	ORDER BASE PLUS ACCESSORIES	
BASE UNIT 1:		List: \$1604
	RESHOLD HEIGHT MUDSET	
	Valve Wall L/R	
	for Standard Accessories	
BASE UNIT OP	TIONAL ACCESSORIES	List:
FINISHES		
	FINISH- PREMIUM CAST ACRYLIC: WHITE, BONE, BISCUIT	\$0
GRAB BARS		
S-BAR	24" X 1.5" SMOOTH SS	\$117
S-BAR	24" X 1.25" SMOOTH WHITE	\$154
S-BAR	24" X 1.25" PEENED SS	\$136
L-BAR	25" X 20" X 1.5" SMOOTH SS RADIUS	\$195
L-BAR	25" X 20" X 1.25" SMOOTH WHITE RADIUS	\$298
L-BAR	25" X 20" X 1.25" PEENED SS RADIUS	\$220
STANDARD SEA		
SEAT	ACRYLIC MOLDED SEAT L/R	\$100
SEAT	28.5" X 21" FRAMELESS WHITE HDPE RAD	\$723
SEAT	28.5" X 21" FRAMELESS WHITE PADDED RAD	\$723
SEAT	28.5" X 21" FRAMELESS WOODGRAIN PHENOLIC RAD	\$723
FACTORY MOD		
MOD	MODIFIED DRAIN LOCATION-SPECIFY LOCATION	\$500
MOD	VALVE DRILLING - SPECIFY HOLE SIZE	\$56
MOD	.75" THRESHOLD (EASYBASE)	\$111
MOD	2" THRESHOLD	\$0
MOD	INSTALL 30" SLIDE BAR / HS KIT	\$411
MOD	INSTALL STANDARD SYMMONS VALVE PACKAGE	\$633
MOD	INSTALL HANS GROHE VALVE PACKAGE (XLT)	\$501
MOD	INSTALL POWERS VALVE PACKAGE (XLT)	\$656
CURTAIN RODS		
ROD	1" OD 20 GAUGE SS GROMMET STYLE	\$71
ROD	1" OD 20 GAUGE WHITE GROMMET STYLE	\$138
FIELD INSTALLE	D ACCESSORIES	
LOOSE	CURTAIN PREMIUM 54" X 72" WHITE NYLON WTD	\$180
LOOSE	CURTAIN HEAVY DUTY 54" X 72" WHITE VINYL WTD	\$111
ADDITIONAL ACCE	ESSORIES AND SERVICES MAY BE AVAILABLE UPON REQUEST	



H 4836 IBS

PHOTOGRAPH AT LEFT
ILLUSTRATES PACKAGE ONE
(HANDED BY VALVE WALL RIGHT)

Premium Cast Acrylic

Five Year Warranty

Primary Applications:

- Public Buildings
- Healthcare
- College Dormitory
- Hospitality
- Schools

719	
H 4836 I	
OD: 48" x 35.5" x 84"	
WEIGHT: 200	
LOAD FACTOR: 1.06	
HANDED BY: VALVE WALL L/R	

Special Notes: This unit complies with ANSI Z124.2, ASTM F462, ASTM E84, UPC, SBCCI, NAHB.

Warranty: Gelcoat models have a 3 year limited warranty. Acrylic models have a 5 year limited warranty. Pumps, parts, and accessories 1 year limited warranty. For further details please refer to the complete warranty section.

Due to the nature of the materials, dimensions may vary +/- 1/2".

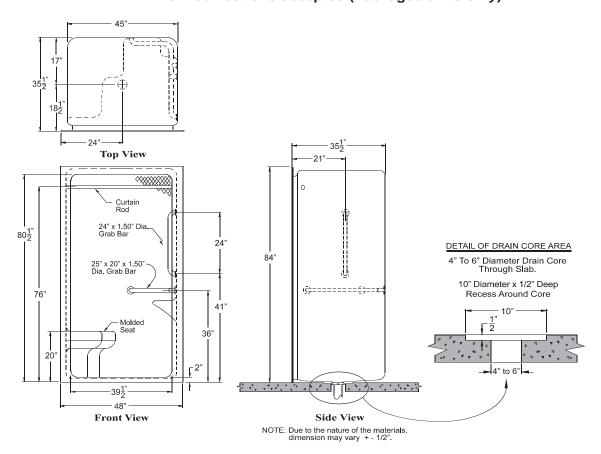
DRAWING REQUEST MUST BE MADE FOR PACKAGE 2 DRAWING AND BULIT TO ORDER UNITS.



Hamilton Bathware/Praxis Companies, LLC.

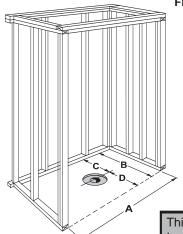
PACKAGE ONE - ACCESSIBLE MODEL H 4836 IBS

No modifications accepted (Packaged units only)



INSTALLATION REQUIREMENTS

Unit is designed to accomodate special needs of accessibillity for commercial or residential. Unit requires mud set installation procedures. Unit must be installed per warranty and Praxis guidlines.



FRAMING DIMENSIONS

Α	В	ပ	D
48 <u>1</u> "	35 <u>1</u> "	17"	18 <u>1</u> "

10" Diameter x 1/2" Deep Recess Around Drain Core

STANDARD FEATURES

- Durable acrylic finish
 - Low threshold entry
- Integral dome
- Molded seat
- Stainless steel grab bars
- Stainless steel curtain rod

STANDARD CODES

- ANSI Z124.2
- ASTM F463
- ASTM E84
- SBCCI
- NAHB
- UPC

PRIMARY APPLICATIONS

- Public Buildings
- Healthcare
- College Dormitory
- Hospitality
- Schools

Confirm any requested loose accessories desired by circling the items on page one. Submittal drawing required for Prepackaged model. **NO MODIFICATIONS ACCEPTED.**

All built to order model configurations and submittal drawings must be ordered.

UPC/SKU NUMBERS Left Hand Valve: Right Hand Valve:

This model included in the **PRAXIS QUALITY INSTALLATION ASSURANCE PROGRAM.**Important installation procedures **MUST** be followed for the fixture to be granted a warranty.

ATTENTION PLUMBING CONTRACTOR!!! THIS ORDER WILL NOT BE PROCESSED UNLESS THIS DOCUMENT IS SIGNED, DATED AND A CONTACT PHONE NUMBER OF THE PLUMBING CONTRACTOR IS PROVIDED. FOR ORDERS OF FOUR OR MORE UNITS, PARTICIPATION IN THE PRAXIS QUALITY INSTALLATION ASSURANCE PROGRAM IS MANDATORY FOR ACTIVATION OF PRODUCT WARRANTY.

Signed: CONTRACTOR Date: Contact Phone Number: CONTRACTOR

Praxis Quality Installation Assurance Program Information: Phone: (800)-759-7744 ext: 29.

Customer Service: (800)-443-7269 Fax: (731)-925-0379

36" Gelcoat Shower



Hamilton

Accessible Showers OPEN TOP GELCOAT

720- NO MODI	FICATIONS TO PACKAGES. FOR BUILT TO ORDER UNIT, SELECT BASE UNIT	AND ACCESSORIES.
PKG ONE-ACCI	ESSIBLE: G 3636 SH	List: \$1565
4" THRESH		
HANDED B	Y VALVE WALL L/R WHITE POLYESTER GELCOAT FINISH	
Factory Ins	stalled Accessories (VALVE/SHOWER KIT NOT INCLUDED IN PKG1)	
S-BAR	18" X 1.5" SMOOTH SS	
S-BAR	18" X 1.5" SMOOTH SS	
SEAT		
	GNED TO ACCOMMODATE SPECIAL NEEDS OF ACCESSIBILITY FOR MAI	NY COMMERCIAL OR
RESIDENTIAL APPL		
	ORDER BASE PLUS ACCESSORIES	
BASE UNIT 1:		List: \$878
	IRESHOLD HEIGHT SHIM	
	valve Wall L/R	
	for Standard Accessories	
	TIONAL ACCESSORIES	List:
FINISHES		
	FINISH- POLYESTER GELCOAT FINISH: WHITE, BONE, BISCUIT	\$0
GRAB BARS		*
S-BAR	18" X 1.5" SMOOTH SS	\$109
S-BAR	18" X 1.25" SMOOTH WHITE	\$140
S-BAR	18" X 1.25" PEENED SS	\$118
	ATS (FRAME STYLE)	
SEAT	16" X 14.5" WHITE PADDED FOLD-UP	\$470
FACTORY MOD		
MOD	VALVE DRILLING - SPECIFY HOLE SIZE	\$56
MOD	INSTALL STANDARD SYMMONS VALVE PACKAGE	\$633
MOD	INSTALL HANS GROHE VALVE PACKAGE (XLT)	\$501
MOD	INSTALL POWERS VALVE PACKAGE (XLT)	\$656
MOD	4" THRESHOLD	\$111
MOD	INSTALL 30" SLIDE BAR / HS KIT	\$411
MOD	ARMORSHIELD P3 PROTECTION	\$149
MOD CURTAIN BODG	TUBGUARD P3 PROTECTION - STANDARD 36"	\$86
CURTAIN RODS		Ċ14
ROD	CURTAIN ROD U CUP HOLDER PAIR	\$14
ROD	1" OD 20 GAUGE SS	\$71
ROD	1" OD 20 GAUGE WHITE	\$138
HELD INSTALL	ED ACCESSORIES	6110



G 3636 SH

PHOTOGRAPH AT LEFT
ILLUSTRATES PACKAGE ONE
(HANDED BY VALVE WALL LEFT)

Sanitary Grade Polyester Gelcoat Three Year Warranty

Primary Applications:

- Healthcare
- College Dormitory
- Multi-Family
- Assisted Living

720	
G 3636 SH	
OD: 35.75" x 37.25" x 77.5"	
WEIGHT: 150	
LOAD FACTOR: 1.06	
HANDED BY: VAIVE WALL L/R	

Special Notes: This unit complies with ANSI Z124.2, ASTM F462, ASTM E84, UPC, SBCCI, NAHB.

CURTAIN PREMIUM 42" X 72" WHITE NYLON WTD

CURTAIN HEAVY DUTY 42" X 72" WHITE VINYL WTD

TUBGUARD P3 PRO FIELD INST - STANDARD 36"

ADDITIONAL ACCESSORIES AND SERVICES MAY BE AVAILABLE UPON REQUEST

Warranty: Gelcoat models have a 3 year limited warranty. Acrylic models have a 5 year limited warranty. Pumps, parts, and accessories 1 year limited warranty. For further details please refer to the complete warranty section.

Due to the nature of the materials, dimensions may vary +/- 1/2".

LOOSE

LOOSE

LOOSE

DRAWING REQUEST MUST BE MADE FOR PACKAGE 2 DRAWING AND BULIT TO ORDER UNITS.



Hamilton Bathware/Praxis Companies, LLC.

435 Industrial Road, Savannah • Tennessee 38372 • Customer Service: 800.326.5489 • Fax: 888.246.0466 • www.hamiltonbathware.com

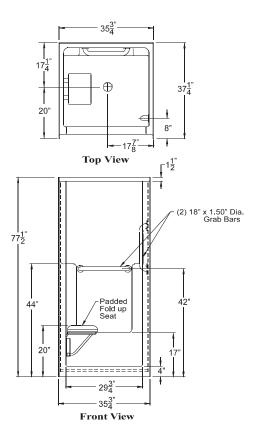
\$118

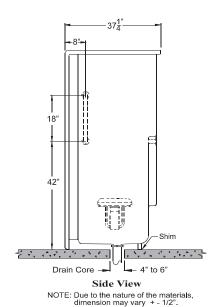
\$96

\$74

PACKAGE ONE - ACCESSIBLE MODEL G 3636 SH

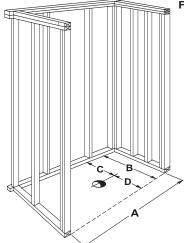
No modifications accepted (Packaged units only)





INSTALLATION REQUIREMENTS

Unit is designed to accomodate special needs of accessibillity for commercial or residential. Unit must be installed per warranty and Praxis guidlines.



FRAMING DIMENSIONS

Α	В	ပ	D
36"	$37\frac{1}{4}$	$17\frac{1}{4}$	20"

STANDARD FEATURES

- High gloss gelcoat finish
- One piece design
- Molded soap dishes
- Padded fold up seat
- Stainless steel grab bars

STANDARD CODES

- ANSI Z124.2
- ASTM F463
- ASTM E84
- SBCCI
- NAHB
- UPC

PRIMARY APPLICATIONS • Public Buildings

- Public building
- Healthcare
- College Dormitory
- Hospitality
- Schools

Confirm any requested loose accessories desired by circling the items on page one. Submittal drawing required for Prepackaged model. **NO MODIFICATIONS ACCEPTED.**

All built to order model configurations and submittal drawings must be ordered.

UPC/SKU NUMBERS Left Hand Valve: _____ Right Hand Valve: _____

ATTENTION PLUMBING CONTRACTOR!!! THIS ORDER WILL NOT BE PROCESSED UNLESS THIS DOCUMENT IS SIGNED, DATED AND A CONTACT PHONE NUMBER OF THE PLUMBING CONTRACTOR IS PROVIDED.

Signal CONTRACTOR Parts	Signed:	CONTRACTOR	Date:	Contact Phone Number	CONTRACTOR
-------------------------	---------	------------	-------	----------------------	------------

Customer Service: (800)-443-7269 Fax: (731)-925-0379